STANDARD FEATURES

AUTOMOTIVE

454 Cu. In- Chev. Engine
208" W.B. (34'), 16,000# GVWR
178" W.B. (30'). 14,800# GVWR
Automatic 4-Speed Overdrive w/Elec. Control
Rear Suspension Enhancement
Bright Wheel Simulators
Radial Tires with Spare Tire Winch and Tire
Quartz Halogen Headlamps
105 Amp Alternator w/Heavy Duty Isolator
Pantograph Wipers w/Wet Arm and
Controlled Cycle
Battery, Main (1) and Auxiliary Batteries (2)

EXTERIOR

Laminated Roof, Sidewalls and Floor Undercoating Full Slider Windows w/Tinted Glass Power Heated Exterior Mirrors w/Remote Control Awning Rail Bumpers, Molded, Front and Rear

Battery Disconnect (Main & Auxiliary)

120 Volt Exterior Outlet
Locking Fuel and Water Doors
Exterior Water Service with Shut-Off
71 Cu. Ft. of Lighted Exterior Storage (30')
85 Cu. Ft. of Lighted Exterior Storage (34')
Electric Operated Entrance Step (Single)
Electric Keyed Dead Bolt - Main Door

COCKPIT

Auto. A/C with Side Window Defrost with Bi-level Function
Emergency Start Solenoid (Switched)
Control Stick: Turn Signal, Cruise, Wipers/Washers
Headlight On Buzzer
Deluxe Side Panels
Driver and Co-Pilot Seats with Swivel and Reclining Mechanism
Driver Door with Power Window
Privacy Blackout Curtain (Wrap Around)
AM/FM Cassette, Digital, with 4 Speakers
Motorcover Beverage Tray
Instrument Panel (Analogue)
Front Overhead Cabinet

GALLEY

High Pressure Laminate Countertop Stainless Steel Sink with 1 Sink Cover Dinette: 38" x 71" in 34'; 32" x 68" in 30' Spice Rack

INTERIOR DECOR

Oak Cabinets with Solid Oak Doors
Fabric Ceiling
Decorative Pillows
Pleated Day/Night Shades in Bedroom
Mini Blinds - Lounge, Galley and Bath
Swivel Chair(s) with End Table:
2 Chairs in 34', 1 in 30'
Pull Shade on Main Door

BEDROOM

Mattress - Innerspring
Bedspread and Pillows
Wardrobes, Lighted, Cedar Lined,
Mirrored Oak Doors
Rear End Locker

BATHROOM

Chrome Fixtures
Lighted Mirror
Single Pivot Shower Door - 34'
Sliding Shower Door with Towel Bar - 30'
Bath Door Opens to Dressing Room

APPLIANCES/ELECTRICAL

4-Burner Cooktop with Storage Drawers
2-Way Auto Refrigerator; 2 Door/8 Cu. Ft.
6 Gallon Water Heater and DSI
35,000 BTU Furnace
L.P. Pressure Gauge in Refrigerator Comp.
Smoke Detector
Fire Extinguisher
Systems Monitor Panel
50 Amp Power Center (Converter) Interior
Walkway Lights
Exterior Lighting Pkg (Inc.: Patio, Utility
and Step Light)
30 Amp Power Cord

TV Antenna with Booster (Includes Cable Hook-Up,Telephone Hook-Up and VCR Prewire)

GENERAL SPECIFICATIONS

	30'	34'
DIMENSIONS AND WEIGHTS		
Length	31'2"	34'
Interior Width	7' 6"	7' 6"
Interior Height	6' 7"	6' 7"
Exterior Height W/Air	10' 2"	10' 2"
Rear Overhang	12' 1"	12' 4 1/2"
ASW Weights*	12,490#	13,280#
Exterior Storage Volume (cu. ft.)	71	85
Entrance Door Dimensions	30"	30"
Drivers Door Dimensions	39"	39"
CAPACITIES		
LPG Tank	105#	105#
Fuel Tank (Gallons)	80#	80#
WATER TANK		
Fresh Water With Drain (Gallons)	60-Twin	60-Twin
	80-Dbl.	80-Dbl.
Grey Water Tank (Gallons)	36	36
Black Water Tank (Gallons)	29	29

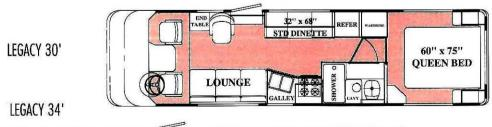
	30'	34'
Class 1 Trailer Hitch	0	0
Leveling Jacks	0	0
Rear Automotive Heater w/Motor-Aid Water Ht	r. 0	0
Powered Driver Seat	0	0
Powered Passenger Seat	0	0
Auxiliary Defroster Fans	0	0
Sony Radio AM/FM w/CD Player & Power		
Amp. Including Upgrade Speakers	0	0
CB Radio w/Separate Antenna	0	0
Spotlight	0	0
Docking Lights	0	0 0 0 0
Driving Lamps	0	0
Chrome Electric Horns	0	0
Rearview TV Monitor Audio/Video	0	0
Roof Rack and Ladder with Snap Catches	0	0
Skylight-Shower/Roof Vent w/Power Lift		
(In Lieu of Standard Vent)	0	0
Pleated Shades - Lounge and Galley	0	0
4-Burner Cooktop w/Oven and Black Glass	0	0

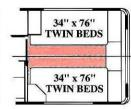
OPTIONAL FEATURES

,		30'	34'
	25" x 68" Dinette	0	N/A
	Regular Microwave	0	0
	Convection Microwave	0	0
	Air Conditioner-13,500 BTU w/Heat Strip and		
	Manual Controls	0	0
	2nd Air Conditioner - 11,000 BTU		
	w/Heat Strip and 5.0 Generator	0	0
	13" TV in Dash w/Interlock (12 Volt)	0	0
	9" TV in Bedroom (12 Volt)	0	0 0 0
	Video Cassette Player w/Light in Cabinet	0	0
	Coffee Maker	0	0
	12V Fluorescent Recessed Ceiling Lights	0	0
	Fantastic Roof Vent w/Built-in		
	Thermostat and Rain Sensor	0	0
	Electric Rewind Power Cord Reel	0	0
	5.0 KW Generator	0	0
	Water Purifier with Separate Faucet	0	0
	the production that the construction of the co		

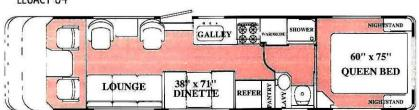
*Approx. standard weight including fuel (w/o water). Opt. equip. may increase weight.

Airstream constantly strives to improve its product. All specifications are subject to change without notice. Each vehicle comes with a one-year limited warranty.





TWIN BED OPTION 30' & 34'



AIRSTREAM

