# **COLORADO**°

Mid-Profile Fifth Wheels



Begin Your Adventures with Colorado



# Impeccably designed for discriminating tastes.

Designed for the discriminating RV owner, Colorado surrounds you in luxury and value.

Colorado boasts elegant fifth wheel floorplans with spacious and functional kitchens, master baths and bedroom suites. The dazzling residential interior decors distinguish the product from the competition.







# Begin your adventures with Colorado.



More premium standard features than the competition make Colorado one of the best values in the market. Solid ash cabinet doors, drawers and frames, solid wood slide fascia, residential carpet with 3/8" rebond carpet pad, 5-in-1 home theater system, residential rockers, day/night shades, 80% tint safety glass windows and premium kitchen appliances, brushed nickel cabinet hardware, 1.3 cu.ft. over-the-range microwave, brushed nickel kitchen faucet, water purifier are just a few of the standard features in Colorado.

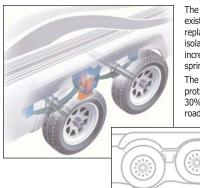
30CE-M5-BS shown in Fusion Sage





# Colorado Premium Construction

# MOR/ryde System

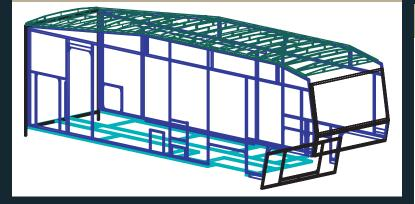


The MOR/ryde RE system works with the existing leaf springs and axles, but replaces the steel leaf spring equalizer. It isolates and absorbs road shock and increases the dynamic travel of the leaf spring suspension.

The MOR/ryde RE system provides better protection of your trailer with up to a 30% improvement in the dampening of road shock. Reduced road travel shock

means less wear and tear on you trailers components. Colorado and *MOR/ryde* you will feel the difference.

# 6-Way Welded Aluminum Cage Construction



### Insulation "R" Values

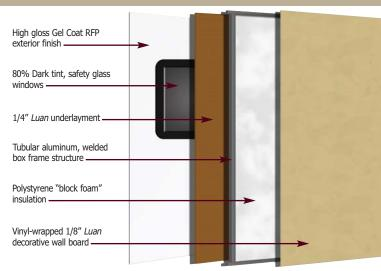
Roof R14
Sidewalls R9
Floor R17
Front/Rear Wall R9



= Premium Value

#### R14, 5-Layer Roof Construction EPDM one-piece rubber. roof with 12 year manufacturer warranty 3/8" decking, 4'x8' sheets taped at seams Poly Air bubble/foil insulation sheet option (increases roof value to R21) Aluminum foil-wrapped foamair conditioning ducts - foil taped at seams 5" Arched aluminum roof rafters, 16" on center R14 Fiberglass insulation - 2 layers 1/8" Decorative Luan wood ceiling liner

#### Premium Laminated Wall Construction






# Colorado Competitive Advantages

#### Hardwood Cabinet Stiles



Colorado Hardwood Stiles, Slot & Screw Construction



Competitors Vinyl Wrapped Stiles, Staple Construction

Colorado features solid ash hardwood cabinet doors and solid ash cabinet stiles (frames). The hardwood stiles are screwed together and are stained to match the doors. Hardwood doors and stiles will retain their factory new appearance for years of durable use.

Most competitors use vinyl-wrapped MDF fiberboard doors and stapled vinyl-wrapped stiles. The competitions less expensive construction may swell and delaminate over time.

Colorado construction - You can see the difference.

#### Safety Glass Windows



Colorado Dark Tint, Safety Glass Windows



Competitors Non Tinted, Non Safety Glass Windows

Colorado features safety glass windows with 80% dark tint. Colorado's windows add security and privacy to your fifth wheel.

Most competitors offer non-tinted, non-safety glass windows as a standard feature, and charge extra for safety glass and dark tint

#### Radius Roof Transition



Colorado Radius Roof



Competitors Angled Roof

Colorado's five inch thick tapered roof trusses transition onto the sidewall a full four inches. This allows water to run off the roof to rain gutters. Plus, the extended rain gutters direct water away from the side of your trailer.

Most competitors butt their roofs into the sidewall. This may cause water to pool up at the edge, which may cause a leak.

### Luggage Doors



Colorado 1 Thick Luggage Doors



Competitors 1/2 Thick Luggage Doors

Colorado features a full 1" thick luggage door. Thicker luggage doors mean more insulation and safety for your fifth wheel.

Most competitors' doors are only a 1/2" thick, which reduces the insulation value of the sidewall. Plus 1/2" doors are less secure.

Protect your gear with Colorado.

#### Microwave



Colorado 1.3 Over the Range Microwave

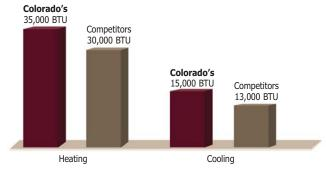


Competitors Microwave

Colorado features a premium 1.3 cubic foot, over-therange microwave with integrated fan and light. This adds more cabinet space above the microwave.

Most competitors offer a smaller microwave built into a separate cabinet, reducing storage. A range hood is below the cabinet taking up more space above the


# Heating and Cooling Systems



Heating: Colorado will keep you warm on those chilly evenings with a standard 35,000 forced air furnace. Most competitors only offer a 30,000 BTU furnace.

Cooling: Colorado features a standard 15,000 BTU roof air conditioner with a digital remote and quick cool feature. It's easy to use and cools your trailer more efficiently than the competitions 13,000 BTU roof air.


### 10 Gallon Water Heater



Colorado's standard 10 gallon, quick recovery water heater allows for longer showers.

Don't settle for the competition's smaller 6 gallon water heater.

### 8 Cu.Ft. Refrigerator



Colorado features an 8 cubic foot refrigerator as a standard feature. What does the competition offer?

# Colorado Fifth Wheel Weights & Measurements

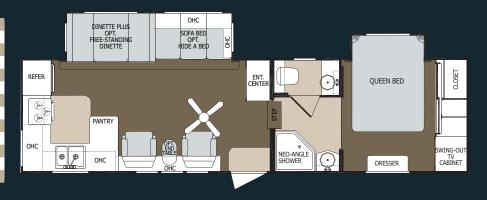
#### 27RL-M5-BS

Length	31 ft. 9 in.
Exterior Width	8 ft.
Exterior Height	12 ft. 4 in.
Hitch Dry Weight	1,684
Gross Vehicle Weight	12,192
Unloaded Vehicle Weight	7,747
Net Cargo Capacity	3,542
Fresh Water Capacity	56 gal.
Grey Water Capacity	80 gal.
Black Water Capacity	40 gal.
Tire Size	ST225/75R15(D)
Furnace Size (BTU's)	35,000
Water Heater	10 gal.



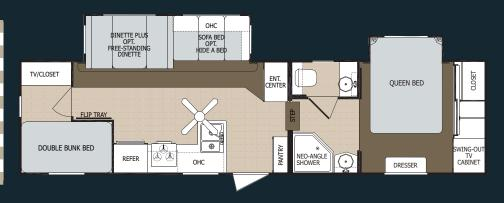
#### 28RK-M5-BS

Length	32 ft. 8 in.
Exterior Width	8 ft.
Exterior Height	12 ft. 4 in.
Hitch Dry Weight	1,636
Gross Vehicle Weight	12,192
Unloaded Vehicle Weight	8,106
Net Cargo Capacity	3,228
Fresh Water Capacity	56 gal.
Grey Water Capacity	80 gal.
Black Water Capacity	40 gal.
Tire Size	ST225/75R15(D)
Furnace Size (BTU's)	35,000
Water Heater	10 gal.



#### 29BH-M5-BS

Length	34 ft. 4 in.
Exterior Width	8 ft.
Exterior Height	12 ft. 4 in.
Hitch Dry Weight	1,871
Gross Vehicle Weight	12,192
Unloaded Vehicle Weight	9,233
Net Cargo Capacity	2,959
Fresh Water Capacity	56 gal.
Grey Water Capacity	80 gal.
Black Water Capacity	40 gal.
Tire Size	ST225/75R15(D)
Furnace Size (BTU's)	35,000
Water Heater	10 gal.



# Colorado Decor Choices









Barcelona Rust Fusion Sage

Graphic Opal

Raine Blue

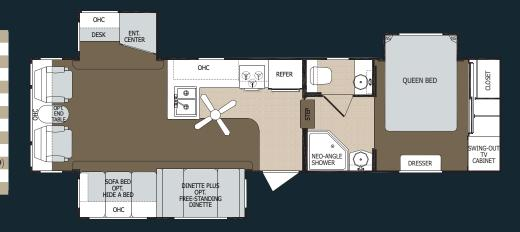
# Colorado Fifth Wheel Weights & Measurements



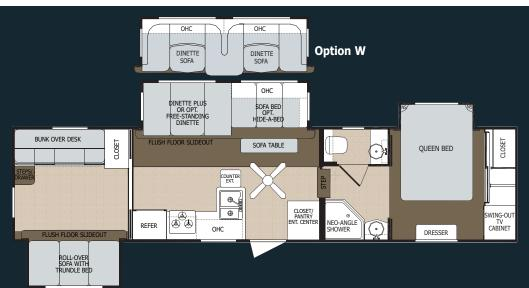


### **31RL-M5-BS**

Length	34 ft. 6 in.
Exterior Width	8 ft.
Exterior Height	12 ft. 4 in.
Hitch Dry Weight	1,780
Gross Vehicle Weight	12,192
Unloaded Vehicle Weight	8,756
Net Cargo Capacity	2,488
Fresh Water Capacity	56 gal.
Grey Water Capacity	80 gal.
Black Water Capacity	40 gal.
Tire Size	ST225/75R15(D
Furnace Size (BTU's)	35,000
Water Heater	10 gal.







#### 32QB-M5-BS Options



FOLDING
BUNKS

FUSH FLOOR SLIDEO

DOUBLE BUNK
W/ DRAWERS

Option B







n B Option C

Option D

Option E

# Colorado: More Standard Features - More Value

#### Frame/Chassis Construction

Cambered 10" Steel I-Beam Frame Rails (31 & 32) Cambered 8" Steel I-Beam Frame Rails (NA 31 & 32) Powder-Coated Frame 8" or 10" Steel Crossmembers

"Ladder Design" Construction Laser Aligned Steel Outriggers 5200 lb. Tandem Axles \* Leaf-Spring Suspension

MOR/ryde RE Rubber Shear Spring Equalizer \*\*

Ultra-lube Hubs \*

6 Lug Hubs Powder-Coated Painted Steel Wheels ST225/75R 15 LRD Tires Electric 12.25" Drum Braking System Electric "Worm Gear" Slide System Flush Floor Main Slide System Above Floor, Steel, Electric Bedroom Slide

Extended Hitch Pin Optional: MOR/ryde Rubber Hitch Pin Optional: 16" Aluminum Rim Package

ST235/80 R16 LRE E-Rated Tires 16" Spare Tire with Steel Rim Adjustable MOR/ryde Equalizer & Leaf Springs

#### **Body/Coach Construction**

#### Sidewalls

High-Gloss Gel Coat RFP Fiberglass Laminated Construction Aluminum-Framed, Welded Box Infrastructure Luan Fiberglass Underlayment Polystyrene "Block Foam" Insulation Vinyl-Wrapped Luan Interior Wall Panel 80% Dark Tint "Safety Glass" Windows 3M Automotive Film Graphics "Tuff Coat" Painted Aluminum Radius Skirt

#### Front & Rear Walls

Front Cap: Gel Coat Molded Fiberglass Rear Wall: High-Gloss Gel Coat RFP Fiberglass Aluminum-Framed, Welded Box Infrastructure Laminated Construction 1/4" Luan Wood Exterior Wall Panel 80% Dark Tint "Safety Glass" Windows Polystyrene "Block Foam" Insulation Vinyl-Wrapped Luan Interior Wall Panel

#### **Primary Floor**

3" Vacuum Bonded One-Piece Floor Construction Aluminum-Framed, Welded Box Infrastructure Polystyrene "Block Foam" Insulation 1/4" Luan Panel Vinvl Vapor Barrier 5/8" Structurewood One-Piece Decking 3/8" 6 lb. Rebond Carpet Pad Residential Carpet

#### Bath/Bedroom Floor

3" Vacuum Bonded One-Piece Floor Construction Aluminum-Framed, Welded Box Infrastructure Polystyrene "Block Foam" Insulation 1/4" Luan Panel 5/8" Structurewood One-Piece Decking 3/8" 6 lb. Rebond Carpet Pad Residential Carpet

#### Sub-Floor/Underbelly

Laminated Construction 1/4" Luan Panel Poly-Flex 2000 Woven Plastic/Vinyl Aluminum **Bubble Wrap Insulation** 

See owners manual for more information

#### Roof/Ceiling

Aluminum Roof Truss with 5" Tapered Box 3/8" Roof Decking R14 Roof Insulation Aluminum Radius Roof to Wall Transition EPDM Rubber Roof Membrane - 12 Year Warranty Optional: R21 Roof Insulation

#### Storage Compartment

Aluminum Luggage Door Frames 1" Thick Luggage Door with Lock Lighted Baggage Areas Ozite-Lined Compartment

#### Windows, Doors and Awnings

80% Tinted, Radius-Corner, "Safety Glass' UV-Rated Windows 3 Transom Window Above Main Slide \* Opaque Vented Window In Water Closet (NA Side Bath) Vented Windows (NA with Transom) Egress Window in Bedroom

Domed, Tinted Skylight Above Shower 30" Radius Entry Door & Dead Bolt Lock Screen Door

8500 Series A&E Awning \*\* Raised Panel Interior Doors Pivoting XL Entry Assist Handle Ontional: Duo-Pane Windows Optional: Slide-Out Awning Toppers

#### **Exterior Features**

Deluxe "Ouick Release" Pull Pins \* Electric Front Jacks \* 15" Spare Tire with Steel Rim \* Spare Tire Carrier with Lift Kit \* Underbelly (2 piece) - Heated & Enclosed 10" Tread, Steel, Triple Entry Steps Welded to Frame

Lighted Entry Step Enclosed/Vented Battery Box Molded ABS Fender Wells Exterior Patio Light Exterior Hitch Light Gravity Water Fill

Exterior Shower System with Hot & Cold Black Tank Flush System

City Water Fill with Locking Protective Door Cable Hook-up

Phone Hook-up Satellite Hook-up Rear Ladder \* Attic Roof Vent \* Drip Rail Gutter System

Extended Gutter Spout Optional: Gel-Coat Fiberglass Sidewalls Optional: Slide-out Awning Toppers

#### **Interior Systems**

#### **Electrical Systems & Lighting**

Interior Electrical Command Center 30 Amp Electrical Service Detachable Marine-Grade Power Cord 55 Amn Converter 110v GFI Exterior Receptacle 12v Battery Converter/Charger with Overcharge Protection Battery Box Residential Wall Switches Dome Light above Sofa and Dinette

12v Lighting

Decorative Wall Sconces in Bedroom Fluorescent Lighting in Galley \* Optional: Fluorescent Lighting Package

#### Plumbing System

10 Gallon Gas and Electric Hot Water Heater \*\* Quick-Connect Coiled 25 ft. Hose with Sprayer \* Shurflo Water Pump "PEX" Polyethylene Tubing Metal Pressure Fittings Sewer Hose Storage System Hot and Cold Water Low Point Drains 46 Gallon Fresh Water Tank 80 Gallon Grey Water Tank 40 Gallon Black Water Tank Remote Water Heater Switch

#### Climate Control

35K BTU Furnace \*\* Forced Air Ducted Heat Forced Air Heat in Underbelly 15K BTU Air Conditioner with Quick Cool Vent \* Ceiling Ducted AC Vents Ceiling Fan - 42" Reversible with Halogen Light \* Mold Resistant, Aluminum-Wrapped AC Plenum Optional: Fantastic Fan in Bedroom Optional: Fantastic Fan in Galley/Main Living Optional: 12v Tank Pads Optional: R21 Roof Insulation

#### **Key Interior Features**

Pre-Drilled & Screwed Hardwood Cabinet Decorative Stained Hardwood Slideout Fascia \*\* 6 Panel Doors with Brushed Nickel Designer Hardware\*\* Designer Howard Miller Clock \* Premium Residential Carpet \*\* 3/8" 6 lb. Rebond Carpet Padding \*\* Overhead Cabinets with Mini Stutz & Top Mount Hinges in Sofa Slideout Recessed Steps to Bath/Bedroom

#### Cabinetry & Countertops

Premium Formica Textured Countertops Wood-Edged Countertops \* Solid Ash & Stained Cabinet Stiles/Frames \*\* Solid Ash Raised Panel Cabinet Doors Solid Ash Drawer Fronts 7 Ply Residential Grade Plywood Drawer Construction Metal Drawer Glides & Teflon Rollers Ball-bearing Drawer Catch Brushed Nickel Hardware Glass Inserts with Solid Ash Frames Above Sofa

#### Window Treatments Day/Night Shades \*\*

Designer Hard Valance Designer Hard-Sided Lambreguins For Privacy **Entertainment Systems** 

Mini-Blinds (at Kitchen Sink Window)

5:1 Home Theater System with Remote \*\* Satellite Prep \* Cable Tack TV Antenna with Power Booster Bedroom TV Prep Optional: Exterior Sound System Optional: LCD TV (NA 32QB) Optional: Flat Tube TV

#### Furniture & Appliances

Jack-Knife Sofa

Two Residential-Size Rockers (Where Available)

**Booth Dinette** 

Premium Queen-Size Pillow-Top Mattress 8 cu.ft. Double Door Refrigerator \* Solid Ash, Raised Panel Refrigerator Inserts \*\* Over-the-Range Microwave, 1.3 cu. Ft. \*\* Integrated Exhaust Fan (with Microwave) Amana 3-Burner Stovetop

Range Cover - 2 Piece Metal \*

Water Purifier \*

Interior Utility Center Optional: End Table with Lamp Optional: 10 cu.ft. Refrigerator Optional: Hide-A-Bed Sofa

Optional: 2 "Zero Wall" Recliners (Where Available) Optional: Central Vacuum System

Optional: J-Lounge IPO Std. Recliners (28RK Only)

Optional: Minimal Carpet Insulation Optional: Free-Standing Table with 4 Chairs (Chairs with Below-Seat Storage)

#### Galley Area

Armstrong Linoleum with "Tough Guard" Metal J-Faucet \* Extra Large, Dual Basin Sink Sink Covers

#### Bath Area

2-Piece Marbled Neo-Angle Shower Enclosure \* Rain-Glass Shower Walls & Door Brushed Nickel Shower Hardware and Wand Large Medicine Cabinet with Vanity Lights & Mirror Fiberglass Vanity Sink Residential-Style Brushed Nickel (Metal) Vanity Faucet Solid, Six-Panel Privacy Door Residential, Six-Panel Lavatory Doors Porcelain Bowl Thetford Toilet Power Vent Toilet Tissue Holder Brushed Nickel Bathroom Accessories Towel Hooks & Bar

#### Bedroom Area

Bedroom Slide Solid Hardwood, Stained Slide Fascia Chest of Drawers TV Prep Egress Window Premium Bedspread Package & Window Coverings Below Bed Storage Front Wardrobe Ensemble

Sliding Mirrored Doors with Hanging Storage Swivel TV Frame & Drawer Bank

#### **Safety Features**

Fire Extinguisher Dead Bolt Locks on Entry Doors 120v GFI Protected Exterior Receptacle LP Gas Detector **Smoke Detectors** Faress Window Safety Glass 10" Deep Entry Step \* Entry Step Light Patio Light \* XL Folding Entry-Assist Handle \* Solid Wood Exit Handle Front, Rear & Side Amber Road Lights

\* Colorado Convenience Package

\*\* Colorado Premiere Package

Limited Warranty - Two years structural and appliance - One year hitch to bumper

# www.colorado-rv.com

2164 Caragana Court • Goshen, IN 46526 Sales: 574-534-1224 • Fax: 574-975-0601 Parts, Service & Warranty: 574-537-0700

Vehicle loading - Every effort has been made to provide the greatest number of options for the recreational vehicle owner. Along with these choices comes the responsibility to manage the loads that are imposed by the choices that they remain within the manufacturer's specified chassis weight limits. Do not overload the recreational vehicle.

Some optional equipment not included. Net carrying capacity (NCO) is determined by subtracting unloaded vehicle weight (UVW) from gross vehicle weight (GVWR) and includes fluids, options and cargo. Liquid capacities and weights are approximations only. Warning - This information is intended as a guide only Weights of individual vehicles may vary. Consult your owner's manual for complete loading, weighting and towing instructions. "UVW and Hitch Dry Weight are base weights of units without options. Each unit includes a weight tibel which lists specific weight information for that unit.

Product information, specifications, and photography in his brothure were as excurate as possible at time of printing. Photographs may contain some features that are optional on your vehicle. Since we continually strive to improve our products, actual products may differ. Prices and specifications are subject to change without notice. All capacities are approximate and dimensions are nominal. Some features or options may be different or unavailable in Canada. Vehicles are designed for recreational use only and not intended for use as a primary residence. All product brand names used in this brochure are registered trademarks of Thor Industries inc. Unauthorized use of trademarks is prohibited by law. evil CVIDTO Thor Industries. Inc.

YOUR LOCAL DEALER