ULTRA-LITE TRAVEL TRAILERS AND EXPANDABLES



STANDARD AND OPTIONAL FEATURES

			O I	
STANDARD FEATURES	"SHUTTLE"	AEROLITE	"SS SERIES"	
AERO-DYNE FRONT PROFILE	/	1	√	
Aerodynamic Front Profile Designed For Maximum Aerodynamics and Fuel Efficiency	1	1	1	
Streamlined Profile Reduces Air Turbulence For a More Stable Ride	✓	1	✓	
Improves Fuel Efficiency	✓	1	✓	
ALUMA-LAM CONSTRUCTION	√	/	1	
6 Sided Welded Aluminum Cage Construction	1	√		
5 Way Lamination - Roof, Floor, Sidewalls And Rear Wall	1	1	N/A	
Stamped Steel dual bowed roof (inside and out)	N/A	N/A	✓	
5" Laminated Crowned Roof With Ducted AC	N/A	1	N/A	
2" Thick Aluminum Framed Laminated Roof	1	N/A	N/A	
Gel Coated Filon Fiberglass Exterior	✓	1	✓	
Upgraded Grey Fiberglass Front	N/A	1	✓	
Upgraded Grey Filon Gel Coat Fiberglass Exterior	N/A	N/A	✓	
ARMOR GUARD PROTECTION PACKAGE	1	1	1	
Enclosed Underbelly Protects Bottom Of Trailer From Road Debris And Damage	1	1	1	
Enhances Aerodynamics Of Trailer	✓	✓	1	
STABILI-TRAX SUSPENSION	N/A	1	1	
Wide Track Suspension System	N/A	1	1	
Heavy Duty Axles	✓	✓	✓	
4 Wheel Electric Drum Brakes	✓	✓	✓	
Easy Lube Hubs on Axles	✓	1	✓	
ACU-WEIGHT CERTIFICATION	1	1	1	
Real Weights - All Units Weighed Before Leaving The Factory	1	1	1	
Weights Include Options – See Decal In Unit	√	1	✓	
EXTERIOR COOKING STATION				
LP Quick Connect	✓	✓	✓	
Prepped for outside BBQ grill with quick disconnect	1	N/A	N/A	
Slide out Two burner Range	N/A	1	N/A	
Outside cook center with range, sink, hot/cold water	N/A	N/A	1	

www.aero-rv.com

Follow "DutchmenRV" on

f E



EXTERIOR CONSTRUCTION			
FRAME			
Lightweight I-Beam Frame With upgraded paint finish	✓	1	1
Dual Battery Tray	✓	✓	✓
2 5/16" Coupler	✓	✓	✓
Hitch Light	✓	✓	1
Break-Away Trailer Switch	✓	1	1
Heavy Duty Safety Chains	✓	✓	✓
Four Corner Stabilizer Jacks	✓	✓	✓
12V Electric Slide-Out Motor With Override (See Floorplan)	✓	1	1
Radial Tires	✓	✓	✓
Spare Tire With Cover	✓	1	1
2 - 20lb LP Bottles With ABS Cover	✓	✓	✓
Folding Entry Step	✓	✓	1
ROOF			
EPDM One-Piece Seamless Rubber Roof	1	1	1
Rain Gutter With Extended Corner Downspouts	✓	✓	1
VIEW MASTER WINDOWS	√	√	/
Large Picture Windows at Dinette	/	1	1
Safety Glass Windows	/	1	1
,			
EXTERIOR FEATURES			
Power awning with adjustable arms	N/A	✓	✓
Manual Awning with adjustable arms	✓	N/A	N/A
Diamond Plate Rock Guard	✓	✓	1
Molded Fender Skirts	✓	✓	1
Pac-N-Play Exterior Storage (See Floorplans)	✓	1	1
Exterior Wash Station With Quick Connect Hose	✓	1	1
Deluxe Folding Entry-Assist Handle At Door	N/A	1	1
120V Exterior Outlet	✓	1	1
Heavy Duty Flush Mounted, Radius Corner, Key Locking Baggage Doors	1	1	1
Slam Latches on Pass Thru Storage	✓	✓	1
Radius Corner Entry Door	✓	✓	✓
Flush Combo Entry Latch/Dead Bolt Lock	1	1	1
Exterior Patio Light	1	1	1

Dutchmen
P.O. BOX 2164
2164 Caragana Court

Goshen, Indiana 46526 Sales: 574.537.0600 Fax: 574.975.0626

INTERIOR FEATURES						
STORE MORE CABINETRY	✓	1	✓			
New Cabinet Design – More Storage Space	✓	✓	✓			
Full Access Cabinets, Larger Drawers	✓	✓	✓			
Upgraded Cherry wood interior	✓	1	✓			
Solid Cherry cabinet doors and drawer fronts	1	1	✓			
Large Galley Storage Pantry (See Floorplans for Availability)	1	1	1			
Large Pots And Pan Storage	✓	1	1			
Full extension drawer glides in galley	✓	1	✓			
MEDIA CENTED DDELLINA ENTEDTAINA	AFNT CVCTFM					
MEDIA CENTER PREMIUM ENTERTAINA		N /A	N1 /A			
Prepped for optional LCD TV	✓ ODT	N/A	N/A			
Flat Screen HD LCD TV	OPT	√	V /4			
12V AM/FM/CD With Inputs	✓	N/A	N/A			
12V AM/FM/CD/DVD Stereo With MP3 Input	N/A	1	✓			
Interior And Exterior Speakers	✓	✓	✓			
Digital TV Antenna With Booster	✓	✓	✓			
Wired for Cable/Satellite	✓	✓	✓			
Bedroom TV Prep (Most Models)	✓	✓	✓			
OTHER INTERIOR FEATURES						
Residential Furniture Design With Upgraded Fabrics	1	1	1			
48" X 84" Oversized U-Shaped Dinette -See Floorplans	N/A	1	1			
Upgraded Residential Beau-Flor	✓	1	✓			
Fabric Night Shades in Living Area	✓	1	✓			
Designer Window Treatments	✓	1	✓			
Designer Wall Border	✓	1	✓			
60/40 Sink With Hi-Rise Galley Faucet	1	1	1			
Sink Cover	✓	1	1			
Interior Control Panel	✓	1	✓			
Interior And Exterior Light Switch	✓	1	✓			
Fire Extinguisher	✓	1	1			
LP/Carbon Monoxide/Smoke Detectors	1	1	1			
BATHROOM FEATURES						
Fiberlink Bathtub Or Shower (See Floorplans)	1	1	1			
The second second						

Tub/Shower Surround
Skylight Over Tub/Shower
Shower Curtain (Tub Models)

Foot Flush Toilet	✓	✓	✓
Wood Medicine Cabinet With Mirror	✓	1	✓
Powered Roof Vent	✓	1	✓
Toilet Tissue Holder	✓	✓	✓
Towel Hooks	✓	1	✓
BEDROOM FEATURES			
New Tent Design With Self- Supporting Bunk Ends - 1,200 Pound Capacity	1	N/A	N/A
5" Thick Mattress - Expandables	✓	N/A	N/A
Key-Locking "Easy Latch" Tent Doors	✓	N/A	N/A
60" X 80" Beds In Tents	✓	N/A	N/A
Prepped for Bunk End Lights With Fan - Expandables	✓	N/A	N/A
Upgraded Pillowtop Mattress	✓	1	1
Below Bed Storage With Gas Struts (See Floorplans)	✓	1	1
Designer Bedroom Package With Bedspread, Headboard And Window Treatments	1	1	1
Roof Vent (See Floorplan)	✓	✓	✓
APPLIANCES, ELECTRICAL, PLUMBING	& LIGHTING		
Double Door 6 Cu. Foot Gas/Electric Refrigerator		✓	1
Black Panel Refrigerator Front	✓	1	✓
Microwave With Carousel	✓	1	1
3 Burner Range With 17" Oven	✓	1	✓
Range Hood With 12V Light And Exhaust Fan	✓	1	1
13.5K Air Conditioner With Quick Cool Vent	✓	1	1
In-Roof Ducting For A/C	N/A	✓	✓
Detachable 30 AMP Power Cord	✓	✓	✓
6 Gallon Gas/Electric Water Heater With DSI	1	1	1

*Some features listed above may be part of a value package – Contact your local dealer for the details

Your Local Dealer

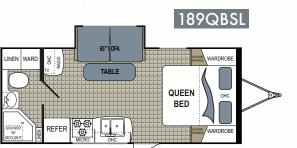
Water Heater Bypass Kit Hot And Cold Water Low Point Drains 46 Gallon Fresh Water Tanks Solid State Converter With Built-In Battery Charger

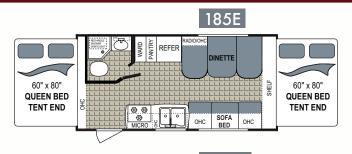


2011 FLOORPLANS

AEROLITE SHUTTLE FLOORPLANS













AEROLITE FLOORPLANS









212RBSL 215BHKS 78" X 34" OLDING BUNK OVER 78" X 34" BUNK 72" X 74" KING BED SLIDE WARDROBE

	FLOORPLAN AEROLITE SHUTTLE	HITCH WEIGHT	UNLOADED WEIGHT	CARGO CAPACITY	OVERALL HEIGHT	OVERALL LENGTH	FRESH WATER	BLACK WATER	GREY WATER	FURNACE BTU
	165E	362	2982	768	9', 9"	17 ', 4"	52	22	39	19,000
	185E	324	3520	1480	9', 9"	20 ', 8"	52	22	39	19,000
A	188QB	222	2906	1794	9', 9"	19 ', 1"	52	22	39	19,000
	189QBSL	TBD	TBD	TBD	TBD	TBD	TBD	TBD	TBD	TBD
	192QB	TBD	TBD	TBD	TBD	TBD	TBD	TBD	TBD	TBD
	232E	TBD	TBD	TBD	TBD	TBD	TBD	TBD	TBD	TBD
	AEROLITE						•			
	195QB	322	3874	1526	10'	24', 1"	52	28	39	19,000
	212RBSL	TBD	TBD	TBD	TBD	TBD	TBD	TBD	TBD	TBD
	215BHKS	544	4212	1188	10'	24', 9"	52	22	39	19,000
	250RKSL	TBD	TBD	TBD	TBD	TBD	TBD	TBD	TBD	TBD
	256RBGS	428	4610	1990	10'	28', 2"	52	28	39	30,000
	285BHGS	488	4674	1926	10'	30', 4"	52	28	39	30,000
	295RLGS	714	4948	1652	10' 6"	30', 1"	52	28	39	30,000
	AEROLITE "SS"									
	269BHSS	TBD	TBD	TBD	TBD	TBD	TBD	TBD	TBD	TBD
	272RBSS	TBD	TBD	TBD	TBD	TBD	TBD	TBD	TBD	TBD
	288RLSS	808	6120	1480	10', 6"	30', 9"	52	28	39	30,000
	294RKSS	TBD	TBD	TBD	TBD	TBD	TBD	TBD	TBD	TBD
	315BHSS	920	6098	1502	10', 6"	33', 5"	52	22	39	30,000
	318BHSS	1490	7476	TBD	11', 4"	35', 9"	52	28	39	30,000







288RLSS

Graphics package for Aerolite and Shuttle models shown above.

AEROLITE "SS" SUPER SLIDE FLOORPLANS

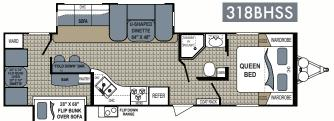












Graphics package for "SS" Super Slides shown on cover.