





Coleman offers a floorplan to suit every family, large or small. Kitchens include a Norcold 6-cubic foot refrigerator, range with standard oven, microwave, and double bowl sink with high-rise brushed nickel faucet. Most models include a residential-styled convertible jackknife sofa. Bedrooms include a residential upgraded memory foam mattress, laundry chute, two hanging closets, nightstands on both sides, and a deep overhead storage cabinet.



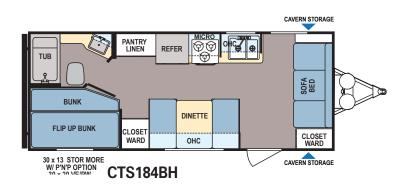


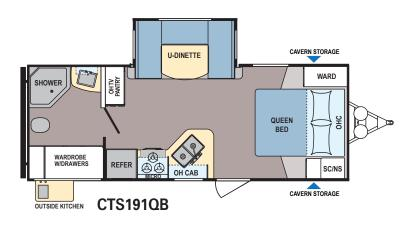


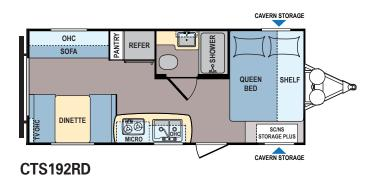
Coleman kitchens all offer fantastic amounts of storage space. Our design engineers convert every possible nook and cranny into usable, functional storage. Cabinets include hardwood doors and drawer fronts, and drawers include full-extension drawer guides. Lighting is well laid out, and you'll really appreciate the galley skylight. Several floorplans offer a mega-sized U-dinette with drinkholders and easy-adjust high/low dinette table.

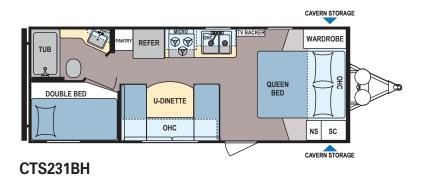


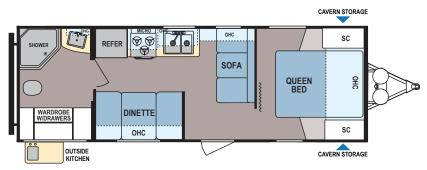
THE ORIGINAL SOCIAL MEDIA SITE! DISTINCTIVE, CREATIVE LAYOUTS. Optional solid surface kitchen countertops dramatically highlight the attention to detail our interior designers bring to every floorplan. You'll appreciate the residential touches as well, such as window casements, roomy dinettes with under-seat storage that convert to double bed sleeping areas, flexible kitchen designs and a variety of entertainment centers. 262BH, IN ASHLAND **COLEMAN EXPEDITION • PAGE 5**

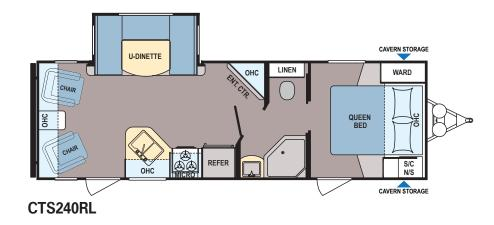


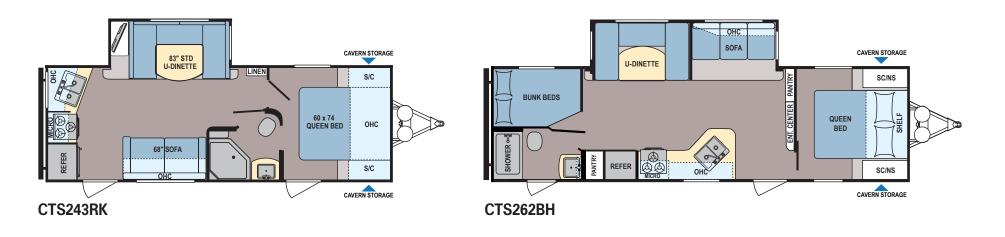


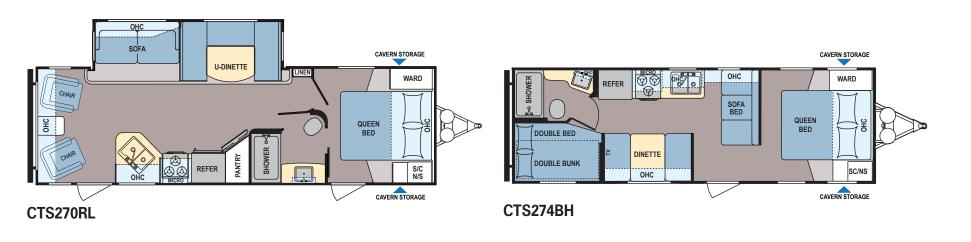






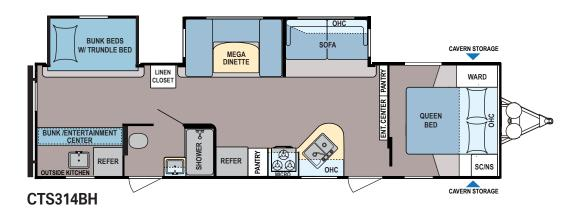


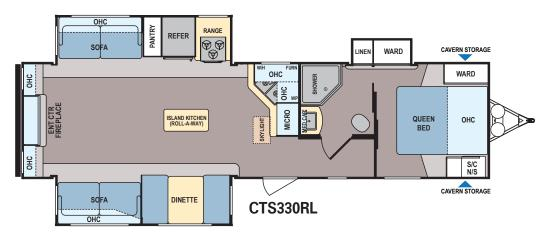






CTS310QB









CAVERN PASS-THRU STORAGE COMPARTMENTS ON MOST MODELS

SPECIFICATIONS

SPECII ICATI	CIVO		C	Conventional									
	CTS184BH	CTS191QB	CTS192RD	CTS231BH	CTS233QB	CTS240RL	CTS243RK	CTS262BH	CTS270RL	CTS274BH	CTS310QB	CTS314BH	CTS330RL
GVWR	TBD	7600	7600	7700	7600	7600	7600	9680	9680	7700	9680	9680	11176
UVW	TBD	5433	3926	4748	4896	6302	5966	6442	6728	4646	6897	7914	8500
HITCH WEIGHT	TBD	658	453	490	596	720	696	846	610	604	936	949	920
OVERALL LENGTH	24' 3"	25' 8"	22' 11"	25' 11"	27' 11"	29' 7 3/4"	27' 3"	32' 5"	30' 7.5"	28' 7"	33' 8"	35' 9"	35' 5"
OVERALL HEIGHT (W/AC)	TBD	135"	119"	129"	125 1/2"	TBD	137"	136"	134"	124"	136 1/2"	138 1/2"	138"
FRESH WATER SYSTEM	60	60	60	60	60	60	60	60	60	60	60	60	60
BLACK WATER	42	42	42	42	42	42	42	42	42	42	42	42	42
GREY WATER	42	42	42	42	42	42	84	42	42	42	42	42	42

COLEMAN OFFERS MANY EXTERIOR FEATURES GUARANTEED TO ENHANCE YOUR CAMPING EXPERIENCES.

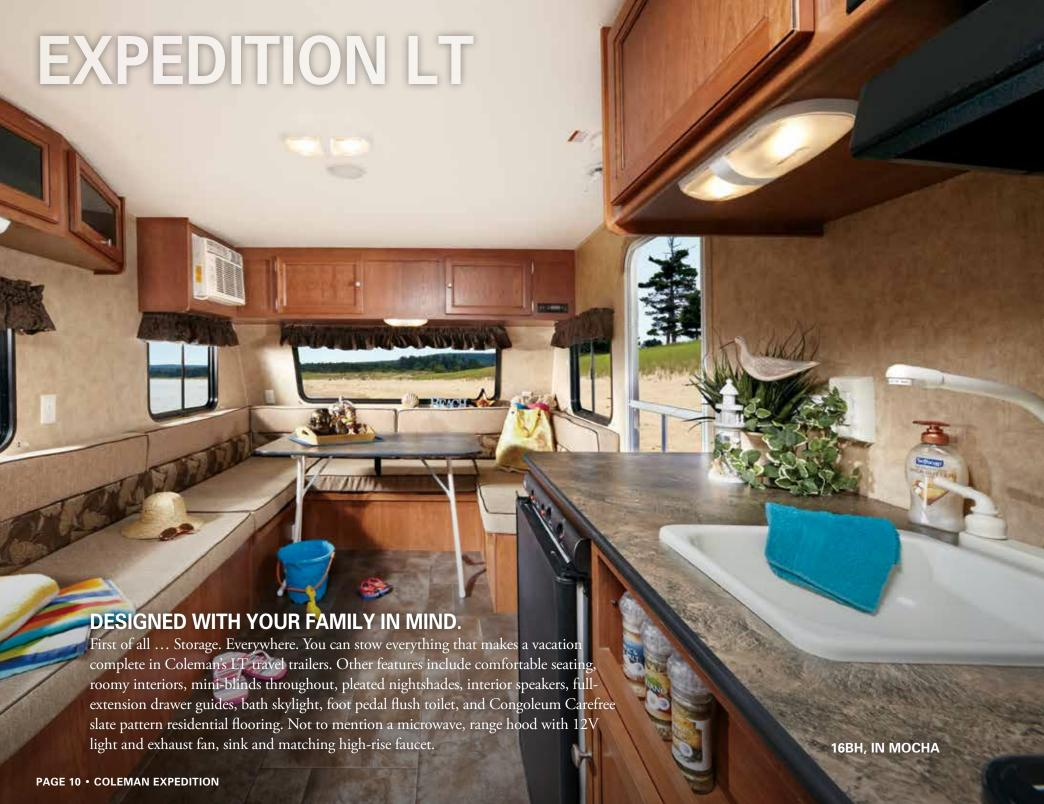
You can pack everything you need in our cavern-sized pass-thru storage system, found on most models. Keep out of the sun with a optional Carefree power awning, and keep summer's heat out with Expedition's large tinted safety glass windows. And, the optional outside hot and cold shower comes in extremely handy when you need to hose off the husband and kids.

Other exterior features include black diamond plate front stone guard, a fully-enclosed forced-heat underbelly, 28-inch entry door, quick LP disconnect, an extra 120V outlet located under the awning, ABS fender skirt, and two outside entertainment speakers.









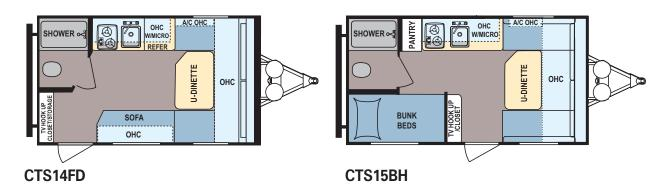


LT – LITE BY DESIGN!

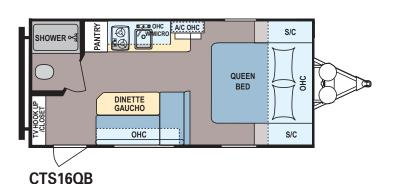


LT SPECIFICATIONS

	CTS14FD	CTS15BH	CTS16BH	CTS16QB
GVWR	3400	3800	3850	3800
UVW	2639	2715	3156	3072
HITCH WEIGHT	291	317	460	352
OVERALL LENGTH	17' 6"	18' 9"	21' 8"	21' 5"
OVERALL HEIGHT (W/AC)	120"	118 3/4"	104 1/2"	117"
FRESH WATER SYSTEM	27	27	27	27
BLACK WATER	28	28	28	28
GREY WATER	28	28	28	28







COLEMAN EXPEDITION STANDARDS AND OPTIONS

STANDARDS	LT	Expedition		
120V Exterior Outlet	STD	STD		
30A Power Cord	STD	Select		
Diamond Plate (Black)	STD	STD		
Easy Lube Axles	STD	STD		
28" Entrance Door	STD	STD		
Rear Jacks	STD	N/A		
Porch Light w/Switch On Light	STD	N/A		
Radial Tires	STD	STD		
Awning	STD	STD		
20 LB. LP Bottle(s)	STD	STD		
Foot Pedal Flush Toilet	STD	STD		
Full Extension Drawer				
Guides Throughout	STD	STD		
Hard Valance Living Area	N/A	STD		
Mini Blinds Throughout	STD	N/A		
Pleated Night Shades				
(All Except Bunks & Kitchen)	N/A	STD		
Skylight in Bath	STD	STD		
Congoleum Carefree Slate				
Pattern Residential Flooring	STD	STD		
Water Heater Bypass Kit	STD	STD		
6 Gallon Gas/Electric DSI Water Heater	N/A	STD		
Interior Speakers	2	STD		
Microwave	STD	STD		
Bath Fan	N/A	STD		
Range Hood w/12V Light				
& Exhaust Fan	STD	STD		
Spare Tire	STD	OPT		

Tow Vehicle Disclaimer CAUTION: Owners of Dutchmen Manufacturing, Inc., recreational vehicles are solely responsible for the selection and proper use of tow vehicles. All customers should consult with a motor vehicle manufacturer or their dealer concerning the purchase and use of suitable tow vehicles for Dutchmen products. Dutchmen disclaims any liability or damages suffered as a result of the selection, operation, use or misuse of a tow vehicle. Dutchmen's limited warranty does not cover damage to the recreational vehicle or the tow vehicle as a result of the selection, operation, use or misuse of the tow vehicle.

OPTIONS	LT	LT Expedition		
Fiberglass Walls	N/A	OPT		
Aluminum Wheels	N/A	OPT		
Pack-N-Play Door	N/A	Select		
Power Awning	N/A	OPT		
Entry Handle Assist (Main Door)	N/A	OPT		
Solid Surface Kitchen Countertops				
w/Stainless Sink	N/A	OPT		
Outside Shower	N/A	OPT		
Free-Standing Dinette/Chairs	N/A	Select		
Tri-Fold Sleeper Sofa	N/A	Select		
Tri-Fold Sleeper Sofa - Campsite Side	N/A	Select		
Swivel Rocker ILO Campsite Side Sofa	N/A	Select		
8CU. FT. Double Door Refer	N/A	Select		
8000 A/C	OPT	N/A		
15000 A/C	N/A	Select		
2nd A/C (Bedroom 13.5K)	N/A	Select		
LCD TV (24" on 192RD & 270RL;				
26" on all others)	N/A	OPT		
Coleman Outside Stove/Grill w/Griddle	N/A	OPT		
Dual 30LB. LP Bottles w/Black ABS Cover	N/A	OPT		
Power Tongue Jack (Black)	N/A	OPT		
Power Stab Jacks	N/A	OPT		
Roof Ladder	N/A	OPT		
Spare Tire	N/A	OPT		

SUMMIT PACKAGE OPTION

Upgraded Insulation (Includes Enclosed Underbelly) N/A PKG OPT

COLEMAN BASE CAMP PACKAGE OPTION

Coleman 4-in-1 Camp Table (1)	N/A	PKG OPT
Coleman Sleeping Bags (2)	N/A	PKG OPT
Coleman Lantern (1)	N/A	PKG OPT
Coleman 24 Can Stacker Cooler (2)	N/A	PKG OPT

Disclaimer: Product information is as accurate as possible as of the date of publication of this brochure. Features, floorplans and specifications are subject to change without notice. Please also consult our website for more current product information and specifications. Coleman®, , , and are trademarks of The Coleman® Company, Inc., and are used under license.



Whether your outdoor activities involve hiking, camping, fishing, hunting, boating, swimming, tailgating or simply relaxing, Coleman offers everything you need to satisfy your family's dreams.

Coleman's floorplans are not only loaded with innovative features and value, they're designed to help your family get the most out of every camping experience. After all, Coleman *IS* Camping!

We invite you to visit your nearest Coleman RV dealer today, and find out for yourself why Coleman is the most respected name in outdoor recreation.





www.Coleman-RV.com

Manufactured under license by: Dutchmen Manufacturing, Inc. PO Box 2164 • 2164 Caragana Court Goshen, Indiana 46527 (574) 537-0600



Scan our quick response code to open our website, and explore the many products we have to offer!