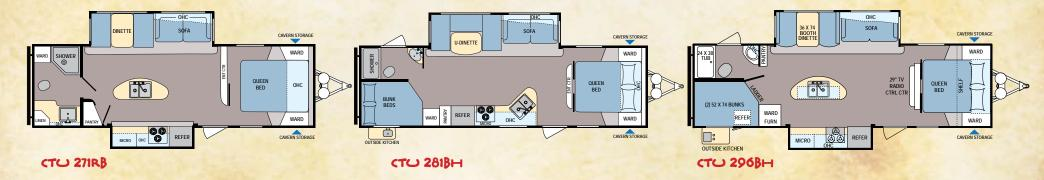
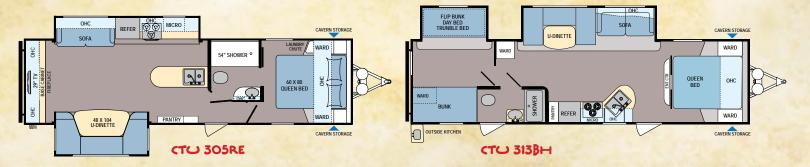


CTU 247RK CTU 249RB CTU 260RL

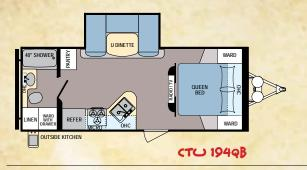


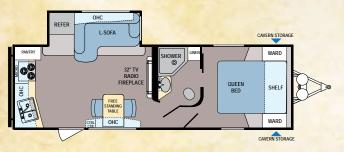
Tow Vehicle Disclaimer CAUTION: Owners of Dutchmen Manufacturing, Inc., recreational vehicles are solely responsible for the selection and proper use of tow vehicles. All customers should consult with a motor vehicle manufacturer or their dealer concerning the purchase and use of suitable tow vehicles for Dutchmen products. Dutchmen disclaims any liability or damages suffered as a result of the selection, operation, use or misuse of a tow vehicle. Dutchmen's limited warranty does not cover damage to the recreational vehicle or the tow vehicle as a result of the selection, operation, use or misuse of the tow vehicle.



*Fresh water capacity includes water heater

Disclaimer: Features, floorplans and specifications are subject to change without notice. Our weights represent how most units are built, inclusive of many commonly-ordered options.





CTU 268RK



CTU 297RE

296BH ENTERTAINMENT CENTER LED LIGHTS UNDER POWER AWNING CAVERN PASS-THRU STORAGE COMPARTMENTS ON MOST MODELS

SPECIFICATIONS

	CTE 171E	CTE 211E	CTE 236E	CTU 194QB	CTU 247RK	CTU 249RB	CTU 260RL	CTU 268RK	CTU 271RB	CTU 281BH	CTU 296BH	CTU 297RE	CTU 305RE	CTU 313BH
UNLOADED WEIGHT	3,103	3,748	4,774	4,741	5,332	5,043	5,965	5,622	6,173	6,228	6,516	7,007	6,534	7,268
HITCH WEIGHT	310	375	621	568	508	605	656	506	802	685	651	631	840	1,018
CARGO CAPACITY	747	2,852	1,826	1,859	2,268	1,557	1,635	1,978	1,427	1,372	3,164	2,673	3,146	1,832
OVERALL HEIGHT	9' 11"	10' 1"	10' 7"	10' 9"	10' 8"	10' 1"	10' 10"	10' 10"	10' 11"	10' 7"	10' 9"	11' 1"	11' 1"	11'
OVERALL LENGTH	18' 7"	21' 7"	24' 3"	25' 7"	28' 8"	29'	31' 1"	30' 8"	31' 4"	32' 6"	32' 6"	34' 10"	34' 9"	36' 1"
FRESH WATER CAPACITY	*60	*60	*60	*60	*60	*52	*63	*60	*52	*60	*60	*60	*60	*60
BLACK WATER CAPACITY	28	28	28	28	28	28	28	28	28	28	28	28	28	28
GREY WATER CAPACITY	67	39	39	39	67	39	39	67	67	67	56	78	78	39

EXPLORER STANDARDS AND OPTIONS

Exterior

120V Exterior Outlet 30 AMP Power Cord

Black Tank Flush

Backers for Rear Ladder (N/A 171, 211, 236)

Diamond Plate

EZ Lube Axles

Steel Wheels (Silver)

28" Entrance Door(s)

Entry Handle

Folding Entry Step (Double/Triple, Floorplan Specific)

Front/Rear Stabilizer Jacks

Cavern Baggage Compartment with Slam Latches (N/A 171, 211, 236)

LP Quick Connect

Porch Light with Interior Switch

Outside Speakers

Awning

Radial Tires

Black Fenderskirts

Enclosed Heated Holding Tanks (N/A 171, 211, 236)

Tinted Frameless Safety Glass Windows

Coleman Quad Chairs (2) (N/A 171, 211, 236)

Interior

Black Refer Insert

Sink Cover

Laminated Kitchen Countertop

Composite Kitchen Sink

Range Backsplash (N/A 171, 211, 236)

High-Rise Kitchen Faucet

Kitchen Wall Accent

Abs Tub/Shower Surround

Shower Curtain with Curved Rod (Floorplan Specific)

Glass Shower Door (Floorplan Specific)

Foot Pedal Flush Toilet

Medicine Cabinet with Mirror

Skylight In Bathroom

Bedroom TV Hookup with DVD Connection (N/A 171, 211, 236)

Fire Extinguisher/LP/Carbon Monoxide/Smoke Detectors
Full-Extension Ball Bearing Drawer Guides Throughout

Interior Control Center

Coat Hooks (2)

Shoe Storage Space

(194QB, 249RB, 281BH, 296BH, 313BH)

Pleated Nightshades Throughout

Everwear Luxury Furniture

Upgraded Rest Easy Mattress (Evergreen)

(N/A 171, 211, 236)

Swivel Rockers (260RL, 297RE)

Residential Flooring

Laundry Chute (N/A 171, 211, 236)

Upgraded Window Coverings

Window Casements (Living Area Slideouts)

(N/A 171, 211)

Skylight in Living Area

Wall Sconce Light in Slideout

(N/A 171, 211, 236, 194QB, 249RB)

12V Decorative Dinette Ceiling Light & Panel

(N/A 171, 211, 236, 271RB, 297RE, 305RE)

(N/A 171, 211, 236)

Decorative Kitchen Ceiling Accent Panel with Pendant Light

(271RB, 296BH, 297RE, 305RE)

Decorative Kitchen Ceiling Accent Panel with Flush Light

Appliances

Solid-State Converter with Built-In Battery Charger

Cable/Satellite TV Hookup

13,500 BTU Roof A/C (171, 211, 236)

13,500 BTU Ducted Roof A/C (N/A 171, 211, 236)

Fireplace (296BH, 297RE, 305BH)

20 LB LP Bottle(s) with Black ABS Cover

<u>6 Gal LP/Electric DSI Water Heater</u> 6 CU FT Double-Door Refrigerator

3-Burner Cooktop with Piezo Ingition

Oven

Range Hood with 12V Light & Exhaust Fan

Microwave

Power Bathroom Vent

Stereo AM/FM CD/DVD/Bluetooth/MP3/AUX/Remote

(4) Interior Speakers (2 On 171, 211, 236)

Water Heater Bypass Kit

Options

15,000 BTU A/C IPO 13,500 BTU A/C (N/A 171, 211, 236, 194QB)

HD LED TV (N/A 171, 211, 236)

30 LB LP Bottle(s) with ABS Cover (N/A 171, 211, 236)

Aluminum Wheels

Spare Tire (Silver Steel Wheel) (Mandatory Option)

Power Awning

Roof Ladder (N/A 171, 211, 236)

Power Tongue Jack

Power Stabilizer Jacks (N/A 171, 211, 236)

Outside Shower (Mandatory Option)

Large Entry Handle (Mandatory Option)

Solid Surface Kitchen Countertop with Stonecast Sink

Free-Standing Dinette with 4 Chairs (260Rl, 271RB, 297RE)

Tri-Fold Hide-A-Bed Sofa

(N/A 171, 211, 236, 194QB, 249RB)

Tri-Fold Sofa IPO Swivel Rockers (297RE Only)

Coleman Outside Grill/Stove with Griddle (STD On 194QB, 281BH, 296BH, 313BH)

Summit Package Option (N/A 171, 211, 236)

Upgraded Insulation

Coleman Base Camp Package Option

Coleman 4-In-1 Camp Table (1)

Coleman Sleeping Bags (2)
Coleman Lantern (1)

Coleman 24-Can Stackers Cooler (2)



Since 1900, the Coleman® Company, Inc. has led the world in the manufacture of camping gear and outdoor equipment. From the renowned Coleman lantern to stoves, tents, sleeping bags and coolers, Coleman's reputation for high-quality camping products is legendary.

Whether your outdoor activities involve hiking, camping, fishing, hunting, boating, swimming, tailgating or simply relaxing, Coleman offers everything you need to satisfy your family's dreams.



Coleman's floorplans are not only loaded with innovative features and value, they're designed to help your family get the most out of every camping experience. After all, Coleman is Camping!

We invite you to visit your nearest Coleman RV dealer today, and find out for yourself why Coleman is the most respected name in outdoor recreation.

YOUR LOCAL DEALER



Manufactured under license by:
Dutchmen Manufacturing, Inc.
PO Box 2164 • 2164 Caragana Court
Goshen, 1000

Disclaimer: Product information is as accurate as possible as of the date of publication of this brochure. Features, floorplans and specifications are subject to change without notice. Please also consult our website for more current product information and specifications. Coleman®, and are trademarks of The Coleman® Company. Inc., and are used under license.







Scan our quick response code to open our website, and explore the many products we have to offer!