



Model 287RE in Woodland





Model 287RE Entertainment Center









Cobblestone (another decor option)



Denali travel trailers and fifth wheels are planned and created with one thing in mind; our customer's satisfaction. Living, food prep, bathing and sleeping areas are all designed to get the most out of your family's recreational experience.

#goofingaround

on the road...



Model 319RLS

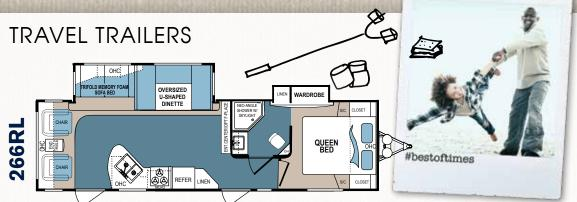


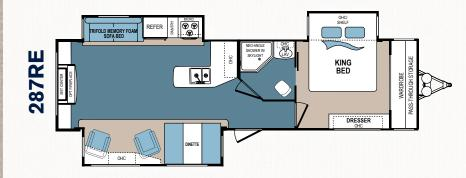


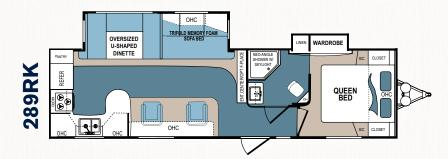
HOME AWAY FROM HOME

Step inside Denali, and one of the first things you'll notice is virtually unlimited storage space in our lounge and kitchen areas. Same goes for our bedrooms and baths; storage opportunities abound throughout! You'll quickly appreciate our emphasis on value, craftsmanship and comfort. Denali isn't just another recreational vehicle; it's your family's home away from home.

#lovethislife





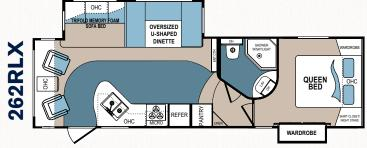


MODEL	266RL	287RE	289RK	262RLX	286REX	297RLX
UNLOADED WEIGHT (LBS)	7,144	7,994	7,436	8,104	8,374	8,483
HITCH WEIGHT (LBS)	880	891	933	1,665	1,769	1,781
CARGO CAPACITY (LBS)	2,536	3,182	2,244	2,456	2,186	2,077
OVERALL HEIGHT	11'	11' 4"	11' 4"	12'	11' 11"	12'
OVERALL LENGTH	33' 7"	35' 10"	33' 8"	30' 10"	32'	32' 5"
*FRESH WATER CAPACITY	52	52	52	52	63	63
BLACK WATER TANK(S)	42	42	42	42	48	48
GREY WATER TANK(S)	84	42	84	75	48	48
FURNACE BTU OUTPUT	30,000	34,000	30,000	30,000	30,000	30,000

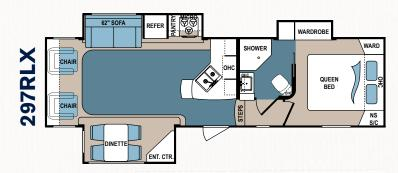
Disclaimer: Features, floorplans and specifications are subject to change without notice. Our weights represent how most units are built, inclusive of many commonly-ordered options.

6

SUPER-LITE FIFTH WHEELS







Premium Insulation — Denali is a leader in allweather insulation. R-40 in roof & floor, R-9 in sidewalls, R-24 in slide-out floors. Makes the RV easier to heat & cool.

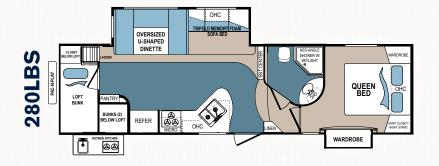
Vented Attic — Denali features moisture vents in its roof design. Just like residential construction, vents prevent moisture buildup.

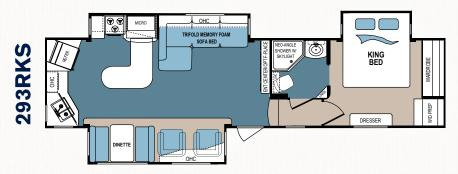
✓ Enclosed Heated Underbelly — The enclosed & heated underbelly protects your holding tanks & knife valves from freezing in cold weather.

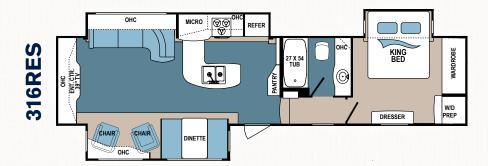
Buyer's Checklist

- LG® Solid Surface Countertops Rich luxurious residential look designed for easy maintenance & years of enjoyable use.
- Stone Cast Sink Large split sink with deluxe pullout sprayer faucet.
- Drawers Underneath the Super Size Dinette Denali was designed for maximized storage. That's why we placed large drawers under the dinette; 75 lb. capacity.

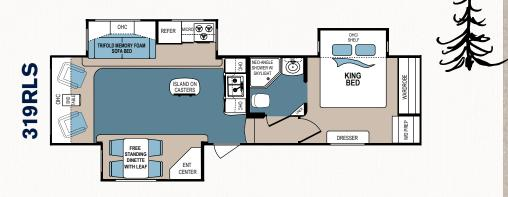
MID-HIGH PROFILE FIFTH WHEELS

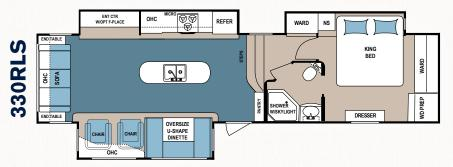


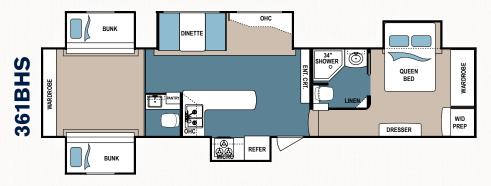




- High Gloss Gel Coat Exterior— Gleaming, beautiful exterior. Resists fading. Easy maintenance for years of beauty.
- Multi-Function Remote Makes setup a breeze (Included in Luxury Package).
- Full Extension Heavy Duty Ball Bearing Drawer Guides — Allow easy access to entire drawer; 75 Ib. capacity.
- **8 Cubic Foot Double Door Refrigerator** Allows for more supplies on the road (Included in Luxury Package).
- ✓ 10 Gallon Gas/Electric DSI Water Heater More hot water when you need it (Included in Luxury Package).
- Power Stabilizer Jacks Remove uncomfortable rocking motion (Included in Luxury Package).
- Fifth Wheels Feature an Easy Hitch Front Cap — Includes a backup mirror & LED docking lights that help you see the hitching point more clearly.
 - Frameless Dark Tint Safety Glass Windows Important feature in helping keep the RV cool. Large windows offer panoramic views.







MODEL	280LBS	293RKS	316RES	319RLS	330RLS	361BHS
UNLOADED WEIGHT (LBS)	8,815	9,985	10,155	9,596	10,027	TBD
HITCH WEIGHT (LBS)	1,744	2,003	2,037	1,934	2,191	TBD
CARGO CAPACITY (LBS)	1,745	2,207	2,037	2,596	1,142	TBD
OVERALL HEIGHT	12' 4"	12'	12' 1"	12' 1"	12' 2"	10' 6"
OVERALL LENGTH	33' 4"	34' 4"	39' 5"	35' 5"	38' 3"	24' 1"
*FRESH WATER CAPACITY	52	62	63	63	67	63
BLACK WATER TANK(S)	42	48	48	48	48	96
GREY WATER TANK(S)	84	81	96	81	96	96
FURNACE BTU OUTPUT	34,000	34,000	34,000	34,000	34,000	TBD

Disclaimer: Features, floorplans and specifications are subject to change without notice. Our weights represent how most units are built, inclusive of many commonly-ordered options.

7

EXTERIOR

Standards

120V Exterior Outlet w/Cable TV Hookup	Outside
30 AMP Detachable Power Cord	only
Black Tank Flush	Porch L
Rear Ladder Backers	Outside
Diamond Plate (266RL, 287RE, 289RK only)	Backup
EZ-Lube® Axles	LED Do
28" Radius Entrance Door(s)	Conver
XL Main Entry Door Assist Handle	Exterior
Secondary Entry Door Assist Handle	Exterior
Folding Triple Entry Step	Electric
Front & Rear Jacks	Electric
Cavern Baggage Compartment w/Slam Latches	Radial
LP Quick Connect	Moldec
	Enclose

INTERIOR

Solid Surface LG Countertop Stonecast Kitchen Sink Sink Cover High Rise Residential Pullout Faucet Chair Rail ABS Tub/Shower Surround Residential Fiberglass Tub & Shower (316RES only) Glass Shower Door (N/A 316RES) Foot Pedal Flush Toilet Porcelain Toilet Medicine Cabinet w/Mirror

APPLIANCES

60 AMP Power Converter w/Battery Charger Cable/Satellite TV Hookup 13,500 BTU Ducted Roof A/C 30 LB LP BOTTLE(S) w/ABS Cover 6 GAL Gas/Electric DSI Water Heater 6.3 CU FT Double-Door Refer Porch Light w/Interior Switch Outside Speakers Backup Mirror in Front Cap (5th wheels only) LED Docking Lights (5th wheels only) Convenience Center (5th wheels only) Exterior Scare Light Exterior Hitch Light (5th wheel LED, TT pancake) Electric Front Landing Gear (5th wheels only) Electric Awning Radial Tires Molded Fender Skirts Enclosed Heated Holding Tanks

e Kitchen (STD 280LBS, OPT 361BHS

Large Galley Pot & Pan Drawer Bedroom TV Hookup Hardwood Slideout Facia Full Extension Ball Bearing Drawer Guides Throughout Interior Control Center Pleated Nightshades Throughout 72" U-Shape Dinette (262RLS, 280LBS, 266RL, 289RK) 44" Booth Dinette (286REX, 293RKS, 287RK, 316RES, 330RLS, 361BHS) Free-Standing Dinette w/4 Chairs (OPT on all except STD on 297RLX, 319RLS) Pushback Recliners (N/A 280RKS, 361BHS)

3-Burner Cooktop w/Piezo Ignition

Residential Microwave

Power Bath Vent

Range Hood w/12V Light & Exhaust Fan

AM/FM/CD/DVD/MP3/AUX Stereo System

Oven

Residential Recliner Upgrade (2 recliners) (OPT on all except N/A on 262RLX, 280LBS, 361BHS) Residential Recliner Upgrade (1 recliner -286REX only) Beauflor® Vinyl Flooring Upgraded Window Coverings Slideout Wall Sconce 12V Decorative Dinette Ceiling Light Designer Headboard Designer Bedspread Bath Tissue Holder Upgraded Residential Pillow Top Mattress Towel Bar & Hooks

Satellite Prep (cable jack, digital TV antenna w/

Reflective Foil Wrap Floor/Ceiling Behind Front

15" Aluminum Wheels (262RLX, 297RLX,

15" Spare Tire w/Carrier & Cover (262RLX,

16" Aluminum Wheels (280LBS, 293RKS,

316RES, 319RLS, 330RLS, 361BHS)

316RES, 319RLS, 330RLS, 361BHS)

Tinted Frameless Safety Glass Windows

16" Spare Tire w/Carrier (280LBS, 293RKS,

297RLX, 286REX, 266RL, 287RE, 289RK)

286REX, 266RL, 287RE, 289RK)

booster)

Rear Roof Ladder

Cap

Interior Speakers (4) Exterior Speakers (2) Wall Mount Digital Thermostat 12V Water Pump 30,000 BTU Forced Air Furnace Water Heater Bypass Kit Options

Destination Tri-Fold Sofa (forced option) Travel Trailer Luxury Package (forced option) Fifth Wheel Luxury PKG (forced option on all except N/A on 266RL, 287RE, 289RK) Automatic 4-Point Leveling System (fifth wheel only) **Dual-Pane Windows** Power Tongue Jack (travel trailer only) 15,000 BTU Living Room A/C (IPO 13,000 BTU - forced option) 50 AMP Service w/Prep for 2nd A/C Wireless Backup Camera Power Roof Vent in Living Area (forced option) Central Vacuum System (forced option) Freestanding Dinette w/4 Chairs (STD 297RLX, 319RLS) Destination Tri-Fold Sofa IPO Lower Bunk/Trundle Bed (361BHS only) Residential Recliner Upgrade (2 recliners) (N/A 262RLX, 280LBS, 286REX, 361BHS) Residential Recliner Upgrade (1 recliner) (286REX only)

Fireplace (N/A 262RLX, 280LBS)

22" Bedroom TV (removable w/outside mount and hookup)

FORCED OPTION PREMIUM PACKAGE

Raised Panel Hardwood Refer Front Slam Latches Framless Windows Upgraded Patio Light

Your Local Dealer



Scan our quick response code to open our website, and explore the many products we have to offer!



REAL WEIGHTS!

Did you know that every Denali is weighed at the factory as it leaves the production line? Our certified Acu-Weight includes options! Most competitors publish only a base weight that does not include options. Make sure that you know what the REAL weight of the unit is before you buy your next travel trailer or fifth wheel.





Product information is as accurate as possible as of the date of publication of this brochure. Features, floorplans and specifications are subject to change without notice. Please also consult Denali's website at www.Denali-RV.com for more current product information and specifications.

Tow Vehicle Disclaimer CAUTION: Owners of Dutchmen Manufacturing, Inc., recreational vehicles are solely responsible for the selection and proper use of tow vehicles. All customers should consult with a motor vehicle manufacturer or their dealer concerning the purchase and use of suitable tow vehicles for Dutchmen products. Dutchmen disclaims any liability or damages suffered as a result of the selection, operations, use or misuse of a tow vehicle. Dutchmen's limited warranty does not cover damage to the recreational vehicle or the tow vehicle as a result of the selection, operation, use or misuse of the tow vehicle.

