SILVERBACK





The Smart Choice for the Experienced RV'er

Fifth Wheels by Forest River
Forest River, Inc. / 501 Hawpatch Road / Topeka, IN 46571
Ph: 260-593-2404 / Fax: 260-593-2447
Visit our website at www.forestriverinc.com



Cedar Creek's Silverback line is in a class all its own with gorgeous interiors that define style and grace. Available in both fifth wheel and travel trailer models, the Silverback emanates timeless appeal with quality furnishings, residential appliances, and designer decor. In the living area, La-Z-Boy® rockers and a hide-a-bed sofa provide plush, comfortable seating from where you can enjoy the state-of-the-art entertainment center.







Silverback Travel Trailers

Silverback Fifth Wheels





Ideal for families, the Silverback is designed with special features that increase the pleasure of spending leisure time together. Kid-friendly floor plans feature slide-out bunk rooms with their own entertainment center where kids can play and have fun.




Silverback 30LSTS





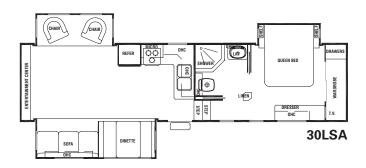








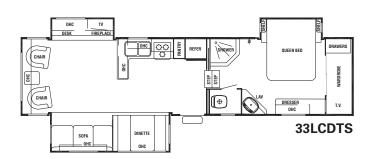


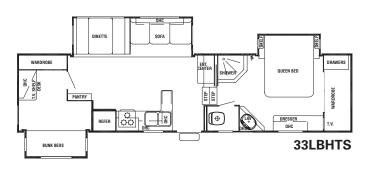




FIFTH WHEELS









| SPECIFICATIONS | 29LRLBS | 30LRKSA | 30LSA | 30LSTS | 31LBHBS | 33LCDTS | 33LBHTS | 35L4QB |
|-----------------------------------|-------------------|-------------------|-------------------|-------------------|-------------------|-------------------|-------------------|-------------------|
| Exterior Length | 32'6" | 34'7" | 34'7" | 33'8" | 33'1" | 35'2" | 35'1" | 38' |
| Exterior Height w/Air Conditioner | 12'11" | 12'11" | 12'11" | 12'11" | 12'11" | 12'11" | 12'11" | 12'11" |
| Exterior Width | 96' | 96" | 96" | 96" | 96' | 96' | 96' | 96" |
| Front Bedroom Interior Height | 80" | 80" | 80" | 80" | 80" | 80" | 80" | 80" |
| Hitch Weight | 1850 | 2127 | 1962 | 1737 | 1920 | 1805 | 1830 | 1850 |
| Axle Dry Weight | 8220 | 7944 | 8721 | 8272 | 8000 | 8718 | 8662 | 9699 |
| Unloaded Vehicle Weight | 10070 | 10071 | 10683 | 10009 | 9920 | 10523 | 10492 | 11549 |
| GVWR | 12250 | 14127 | 13962 | 13737 | 12320 | 13805 | 13830 | 15500 |
| Gross Cargo Capacity | 2180 | 4056 | 3279 | 3728 | 2400 | 3282 | 3338 | 3728 |
| Dual Axles (2) | 5200# Straight | #6000 Straight | 6000# Straight | 6000# Straight | 5200# Straight | 6000# Straight | 6000# Straight | 7000# Straight |
| Wheel Size | 16 X 6 | 16 X 8 |
| Tire Size | X | X | X | X | X | X | X | |
| Optional Awning Size | 21' | 21' | 18' | 18' | 21' | 16' | 21' | 18' |
| Furnace Size | 30 BTU | 30 BTU | 30BTU | 30BTU | 30 BTU | 30 BTU | 30 BTU | 35 BTU |
| Demand Fresh Water Capacity | 60 | 60 | 60 | 60 | 60 | 60 | 60 | 60 |
| Black and Gray Water Capacity | 40/40/28 | 40/40/40 | 40/40/40 | 40/40/40 | 40/40/28 | 40/40/40 | 40/40/40 | 40/40/40 |
| Sleeping Capacity | 6 | 6 | | 6 | 6 | 6 | 8 | 10 |

X LT235/85R16E LT235/85R16G

All weights listed are base weights. Weight capacities +/- 5%. NOTE: All fifth wheel lengths include extended pin box and 4" bumper. *Model number of any particular unit does not necessarily reflect the overall length of the unit itself.

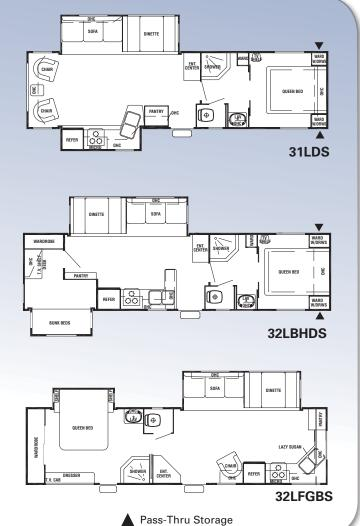
TRAVEL TRAILERS

| SPECIFICATIONS | 31LDS | 32LBHDS | 32LFGBS | |
|-----------------------------------|-------------------|-------------------|--------------------|--|
| Exterior Length | 35'1" | 35'9" | 35' | |
| Exterior Height w/Air Conditioner | 11' | 11' | 11' | |
| Exterior Width | 96" | 96" | 96" | |
| Front Bedroom Interior Height | 80" | 80" | 80" | |
| Hitch Weight | 882 | 886 | 1050 | |
| Axle Dry Weight | 7646 | 7810 | 7371 | |
| Unloaded Vehicle Weight | 8528 | 8696 | 8421 | |
| GVWR | 11282 | 11086 | 11450 | |
| Gross Cargo Capacity | 2754 | 2390 | 3029 | |
| Dual Axles (2) | 5200# Straight | 5200# Straight | 5200 # Straight | |
| Wheel Size | 16X6 | 16X6 | 16X6 | |
| Tire Size | X | X | X | |
| Optional Awning Size | 18' | 21' | 21' | |
| Furnace Size | 30 BTU | 30 BTU | 30 BTU | |
| Demand Fresh Water Capacity | 60 | 60 | 60 | |
| Black and Gray Water Capacity | 40/40/40 | 40/40/40 40/40/40 | | |
| Sleeping Capacity | 6 | 6 | 6 | |

X LT235/85R16E

All weights listed are base weights. Weight capacities +/- 5%. *Model number of any particular unit does not necessarily reflect the overall length of the unit itself.







2008 CEDAR CREEK SILVERBACK FEATURES

Silverback Explorer Package will Include: New Dolby® Digital, Dolby® Prologic, Home Theater System w/ Subwoofer, DVD/CD/Radio Tuner Stereo System, 9 Cu. Ft. Refrigerator, Hide-a-Bed Sofa w/Air Mattress, 30" Residential Microwave, Soft Top Vinyl Storm Doors, True Owens Corning® Gelcoat Exterior, Black Tank Flush, 16" Tires (Including Travel Trailers), Shock Absorbers, Porcelain Toilet, Create-a-Breeze Fan, Hitch Extension

Standard Exterior Features

- #30 Gas Bottles w/Bottle Cover & Automatic Change Over
- 15,500 LB Rated Extended Pin Box
- 16" Tires on all Travel Trailers and Fifth Wheels
- 30" Radius Front Door Entry w/ Deadbolt Lock & Drip Cap w/"Soft Top" Entry Storm Doors that Allow Full View to the Outdoors
- 55 AMP Power Converter
- 56 x 32 Front Storage Compartment Door
- 110V. Exterior Outlet
- · A & E Deluxe 21' Awnings (W/A)
- Adjustable Hanger Plates (Fifth Wheels Only)
- All Double Slide Room Travel Trailers &/or Fifth Wheels will be Hydraulic Rack & Pinion w/Manual Override
- All Single Slide Room Travel Trailers will be Electric w/Manual Override
- Aluminum Bumper Cover
- Below Floor Fresh Water Tank for More Interior Storage
- Black Tank Flush
- Break Away Switch
- Cambered 10" I-Beam on all Travel Trailers & Fifth Wheels
- Cavernous "Z" Frame Fifth Wheel Storage includes Vinyl Floor Covering, Turning Your Front Storage Compartment into a Front Storage Shed - No Dirt Grabbing Truck Felt
- Detachable 30 AMP Power Cord
- Enclosed & Insulated Underbelly (Optional - Large Surface, 12V. Tank Heating Pads)
- Easy Lube Axles
- Four Wheel Electric Brakes
- Front Power Electric Jacks (Fifth Wheels Only)
- Front Storage 12V. Compartment Light
- Hitch Light
- Large Entry Assist Handle
- Large White Framed Dark Tinted Jalousie Clamp Ring Windows w/ Butyl Rubber Seals for Superior UV & Weather Protection
- Lighted Entry Step
- Lockable, Clamp Ring, Radius Baggage Doors w/Thumb Grip & Door Catch

- Artwork Decals
- Porch Light
- Wide Stance Quick Release Jacks Pins (Fifth Wheels Only)
- Roof Ladder (Fifth Wheels Only -Optional on Travel Trailers)
- Smooth, Easy Operating, Easy Grip, Entry Steps - Extra Wide for Confident Footing
- Steel Clear Coat Rims (No Rusting White Rims)
- Taillight Assembly w/Back Up Lights Included
- UV Automotive Paint Coating is Placed on the Refrigerator Vent to Prevent Premature Color Changes
- White Enamel Ladder (Fifth Wheels Only, Optional on Travel Trailers)

Standard Interior Features Kitchen

- 60" x 48" Picture Window at Dinette
- 9 Cu. Ft. Refrigerator with Exterior Digital Temperature Gauge & Thermostat
- Beautiful Solid Ash, Cathedral Style, Overhead Cabinets in the Kitchen Area
- Crown Molding Complementing all Overhead Cabinets in Kitchen Area
- Combination Knife & Spice Rack
- Durable, Residential Stainless Steel Sink w/Full Twin Deep Wells & Includes a High Rise Swivel Spout & Vegetable Sprayer & (1) Sink
- Congoleum® Diamondflor® Armorguard® Vinyl Floor Covering
- Entire Water Filtration System which Includes Tank & City Water -Even Your Shower Water is Filtered
- Full 42" Easy Entry, Double Pedestal Dinette Table w/2" Solid Oak Edging
- Heavy Duty, Full Extension, Drawer Roller Guides w/Travel Locks
- Larger 64-Gallon Demand Water System
- Lazy Susan (W/A)
- New Laminate Countertop w/a 2" Solid Oak Edge
- Pantry (W/A)
- Peek-A-Boo Waste Container (W/A)
- Pre-Drilled and Counter Sunk Fastened Cabinetry w/Lumber-Cor® Cabinet Stiles
- Premium Banak Hardwood Framing Lumber on all 1" Material
- Solid Ash Hardwood Drawer Fronts w/Baltic Birch Side & End in Convenient 5" & 8" Sizes
- Toe Kicks at the Base of the Kitchen Cabinets
- Residential Style Roller Drawer Guides w/Travel Locks - No Binding
- Silverware Drawer

Living Room

- 32" LCD Flat Screen Television (30LSA, 35L4QB, 30LRKSA)
- 80" Interior Height in all Travel Trailers

- Embossed Woodgrain Passage Doors w/Residential Door Handles
- Bedroom & Kitchen or Living Room Vent
- Ceiling Fan w/Light in All Fifth Wheels
- Coordinating Wall Paper Border
- · Intimate Day/Night Shades
- Hide-A-Bed Sofa w/Air Mattress & Bedding Storage Area
- Phone Jack
- Upgraded Lighting at Sofa & Decorative Overhead Dinette Light
- Wall Clock
- Wall Switched Ceiling Lights in Key Locations
- La-Z-Boy $^{\text{TM}}$ Fabric Rocker Recliners

Bedroom / Bathroom

- 12" 10 Blade Bathroom Breeze Power Bath Vent w/Convenient Wall Switch
- Swivel Television Cabinet Designed for a 19" Television
- Soft Gray Glaze on All Interior Mirrors
- Full 60" x 80" Queen Bed w/a Residential Style Headboard on All Fifth Wheels & Some Travel Trailers (32LFGBS)
- Color Coordinated Body Pillow w/ Quilted Bedspread which Includes Elastic Mattress Grips
- Large Bathroom Mirror Medicine Cabinet
- One Piece Molded Residential Style Fiberglass Shower w/Seat & Full Glass Surround
- · Skylight Over the Shower
- Porcelain Toilet
- Full 6'8" of Headroom in All Fifth Wheel Floor Plans

Appliances

- 13,500 Ceiling Ducted Air Conditioner
- 30 AMP Detachable Power Cord
- 6 Gallon Gas/Electric DSI Water Heater
- 9 Cu. Ft. Refrigerator w/Digital Temperature Gauge & Adjustable Thermostat
- LP Gas Detector
- · Carbon Monoxide Detector
- · Smoke Detector
- 30" Over the Range Microwave w/ Built-In Vent
- Single Residential Style Thermostat for Heating & Cooling
- Solid State 55 AMP Power Converter
- Suburban 30,000 (Minimum) BTU Furnace
- Wall Mount Monitor Panel
- Water Heater By-Pass System for Winterization

Options

- 10-Gallon Gas/Electric Water Heater
- 12 V. Battery Disconnect
- 30" Convection Oven with Cook top by Maytag®
- 15,000 BTU Air Conditioner
- 16" Aluminum Rims
- 36" Corner Bath Tub
- · A&E 9100 Series Electric Awning
- Awning Center Rafter
- Brace & Wire for 2nd Air, (50 AMP Service is Mandatory)
- Exterior 12V. Stereo System
- Fantastic® Fans with Thermostat in Kitchen & Bedroom Areas
- Fireplace (33LCDTS Only)
- Free Standing Table w/Extension, & Hidden Storage Chairs
- Jack-Knife Converta Sofa Replacing Bottom Bunk (33LBHTS, 35L4QB, 32LBHDS)
- Large Surface 12V. Tank Heating Pads
- LCD Flat Screen Television w/ Sliding Television Tray (W/A)
- Lightweight Ultra-Leather
 Lightweight Recliners w/Ottoman
- Luxurious Solid Surface
 Style Galley & Bath Sculpted
 Countertops w/Built-In Sink Covers
- Combination Washer/Dryer
- Message Center w/Switch Cover
- Mirrored Bath Door
- Dirt Devil® Central Vacuum System, Space Saving Cleaning Tool Kit & Vac Pan Automatic Dustpan
- Outside Shower
- Roof Ladder (Travel Trailers Only)
- Roof Ladder (Travel
- Safety Glass (Tinted)
 Scare Lights (Doorside or Off Doorside) w/Individual Switches
- Selector Switch for Slide-Outs
- Selector Switch for Slide Slide-Out Room Awnings
- Thermo Pane Windows (Tinted)
- Trail Air™ Equa-Flex Flexible Equalizer w/Shock Absorbers
- (Travel Trailers Included)

 Trail Air™ 15,500 Lb. Air Ride Hitch Coupler (Fifth Wheels Only)
- Trail Air™ Center Point Air Ride Suspension System
- 50 AMP Service (Mandatory if Ordering Brace & Wire for 2nd Air
- or a 2nd Air Conditioner)

 Voyager Rear Observation System w/5.6 LCD Monitor, 12V. Accessory Plug, Receiver Transmitter, & Rear Color Camera
- Wineguard 12" Roadtrip SD Satellite Antenna (Stationary)

2008 CEDAR CREEK AND SILVERBACK ALUMINUM CAGE CONSTRUCTION

State-of-the-art construction techniques along with top grade building components give Cedar Creek its reputation for long-lasting quality.





- Handmade 2 x 2 16" (or less) OC Sidewalls with Individually Fastened Custom "L" Brackets Combined with Uniroyal® Silaprene Adhesives for a Strong Flexible Frame without Welding or Lamination. (475 PSI at 2" Per Minute, Marine Grade)
- True Owens Corning[™] Performance Plus Gelcoat on all Exteriors - The Best of the Best in Fiberglass
- All Baggage Doors and Entry Doors are Made out of True Owens Corning™ Performance Plus Gelcoat to Prevent Uneven Aging of Your Unit
- Automotive UV Clear Coat Paint, Guaranteed for 7 Years, on all Refrigerator Vents, Microwave Vents, and Entry Door Window Frames, Preventing Early Discoloration
- Sidewalls are Bolted to the Floor with 5/16" x 6-1/2"
 Carriage Bolts at each Outrigger
- Glued R-7 Fiberglass Insulation Expanded to its Full Capacity within the Sidewall Frame
- Designed by Forest River, a New Unique Slide-Out Seal System for Tighter, Stronger Water Protection -First of its Class - Compare It!
- 5 Direction Insulation in all Slide-Out Rooms



Cold room tested to zero degree farenheit with standard insulation and heating pads with no tank freezing!



- 3" Aluminum Frame Floor with In-Floor Heat Ducting and Custom "L" Brackets Combined with Uniroyal® Silaprene Adhesives
- 5/8" Tongue and Groove Plywood, Marine Grade
- Cambered 10" I Beam "Z" Frame with Large Support Outriggers and Full Length Welds
- The Tongue and Groove Plywood Floor is Attached to the Aluminum Frame with Silaprene and Screwed every 5"
- Darco Waterproof Underbelly
- Fully Enclosed 4' x 8' ABS Removable Panels for Easier Access into the Underbelly
- R-14 Fiberglass Insulation Only Plywood, Vinyl, Carpet, Tank Heaters, Carpet Pad, etc. are not Included within These R Values

■ Roof: R-Value = 17

- 1/4" Foam Cor® Insulation Board Weather Barrier (R1 Value)
- Full Length 3/8" Wood Roof Decking for a Full Walk On Roof (Screwed - Not Stapled)
- R-14 (Fiberglass Insulation Only) Roof Decking, Foam Cor[®], and Rubber Membrane are not Included within This R-Value
- 2 x 2 16" OC 4" Truss Roof Frame Combined with Uniroyal® Silaprene
- 2 Ply Tuff Ply Rubber Roof Membrane with Built-In Fire Retardant
- Full Length Drip Rails with Spouts from the Front to the Rear
- Roof is Bolted to Sidewall with 5/16" x 3-1/2" Carriage Bolts
- New 3" Roof Radius

DECOR CHOICES



Desert Diamonds



Modern Paisley



Maverick Marsh





Harbor Blue



Rocky Road



Santa Rosa Harvest