



Cast aside all thoughts of ordinary coaches, and say hello to a whole new level of distinction — the 2007 Camelot. Inside, you'll find plush new furnishings, all new decors, even smart new options like the tile runner shown here. Add our Super Savings Package and the spacious luxury of a new fullwall slide on the 42SFT, and you're way ahead of the pack.

COCKPIT. When it's time to kick back, the Ultraleather™ cockpit seats double



### ENJOY LIFE TO THE FULLEST.

Here's a big idea. What if, instead of having two slides side-by-side, you had one luxurious long one? Introducing PanaSuite™, the new full-wall slide from Monaco Coach Corporation. Just imagine it. Wide open aisles. No obstructions or tight corners. And more livability at every



# LUXURY. INNOVATION. HAPPY TRAVELERS. IT ALL SAYS MONACO.

INTERIOR 🔊

Wherever you travel across America, it's easy to spot the Monaco owners. They're the ones with the smug, happy grins on their faces. And who could blame them? When you own a Monaco, you own the best. The best in luxury, performance, safety, technology and comfort. It's all here. And it's all yours for the taking. Come on, freedom lovers. Make your move to Monaco luxury. After all, you already know how to grin.




Whether you're into French cuisine or PB&J sandwiches, the Camelot makes every meal an occasion. Just look around. *This* is the kitchen you wish you had at home. Notice the versatile microwave/convection oven. The single-lever faucet with pullout sprayer. The big 12 cu. ft. refrigerator with ice maker. And the high-output cooktop, now with three sealed burners to protect against spills.

Underfoot, you'll find beautiful ceramic tile flooring. Behind the work area is a decorative tile backsplash with Corian® molding. And everywhere else? Polished solid surfaces, radius corners, and glossy hardwoods from floor to ceiling. The 2007 Camelot. Your table is waiting.

DINETTE. Ready for dinner? The legless polished solid surface dinette table seats four when you add the two folding chairs. On the 40PAQ, the dining area is even larger and features a round hardwood table with windows on two sides.

ROLL-OUT PANTRY. When you need more work space, just slide out the handy pantry with countertop extension (on select models). It features the same polished solid surface top as the counters, and there's plenty of room below for extra dry goods and utensils.





LUXURY IS SERVED.



HEAVEN ON WHEELS.



After the sun goes down and the shoes come off, this is exactly where you want to be — in the Camelot's master suite. Just lower the blackout day/night pleated shades, and curl up with a good book. Or, if you're the late night TV type, flip on the built-in 20" color TV or optional 20" LCD TV.

Either way, you'll enjoy the luxurious comfort of a queen or king bed. Want a little more lumbar support? The optional comfort air mattress lets you choose the level of support that's just right for you. Other amenities include polished solid surface tops on the dresser and nightstands, plus a built-in hamper to keep things tidy.

BATHROOM. Here's where beauty meets practicality. In the bath, you'll enjoy ceramic tile flooring, a nofuss one-piece shower, satin nickel accessories, and a polished solid surface countertop with integrated sink and Corian® backsplash.

HIDE-A-BED. With the optional roadside hide-a-bed, you can sleep two more happy travelers. This versatile sofa-and-sleeper-in-one is available in fabric or leather and comes with an adjustable air mattress for added comfort.



When you're ready to see America, there's no better feeling than sitting behind the wheel. Especially when it's a lighted VIP Smartwheel® with multiplexed controls. From here, you command it all—the new Aladdin™ Junior video monitoring system, the three-camera rear vision system, the Ultraleather™ captain's chair with six-way power and more. Bravo!

SERVICE BAY. Everything stays clean and tidy in the well-organized service bay. The compartment is fully insulated and features a hot and cold water shower, soap dispenser, and a paper towel holder for easy cleanup.

PASS-THROUGH STORAGE. Our large pass-through bays gobble up just about anything you can throw in. And with the optional slide-out tray, retrieving your belongings is easier than ever. As an added bonus, our baggage doors open from the side, not the top, for contortion-free access to what's inside.

RV SANI-CON SYSTEM. This powerful tank drainage system provides greater pumping action so you spend less time handling the hose.

#### NO SEAMS, ADDED SAFETY.

With our exclusive Panaview™ 1-Piece Windshield, there's no annoying black rubber seam running down the middle of your windshield. It's the largest unobstructed view in the industry. That's big!




1-PIECE WINDSHIELD





THE BEST SEAT IN THE HOUSE.





ROADMASTER RR10S—SERIES CHASSIS Available on the 42PDQ, 42PLQ, 42SFT ROADMASTER RR8S—SERIES CHASSIS Available on the 36PDQ, 38PDQ, 40PEQ, 40PAQ, 40PDQ

- **1** Equipped with a **steel** firewall and steel stepwell for added safety.
- 2 Three monitored leveling sensors (two in the rear, one in the front) continually adjust the air pressure within each air bag to maintain a level ride and eliminate nosediving, weight transfer, and floating on curved roads.
- eliminates wheel slippage in slick conditions and heightens control. The Anti-Lock Braking System (ABS), with front and rear drum brakes, gives you superior stopping power, especially on steep grades. Together, these sophisticated systems offer the very best safety on the road.
- 4 Our exclusive raised rail design provides for larger full pass-through storage bays with flush floors.
- by 8-5/16" by 3/8" 50,000 PSI steel for greater strength; a side-mounted aluminum radiator and intercooler reduce weight, won't rust, and deliver better heat transfer than steel cooling components.
- **6** Ten outboard-mounted air bags work in conjunction with ten gas-powered shock absorbers to prevent road trauma from ever reaching the coach.

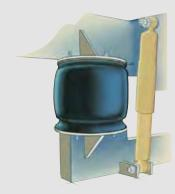
### MAY WE BUILD YOU A CHASSIS?

Did you know that every Roadmaster chassis is custom designed and built for the Monaco coach that will ride on it? It's a novel idea, but our owners seem to like it. And it pays off — in better performance, safety and reliability. Owners also like the fact that Roadmaster, a division of

Monaco Coach Corporation, only does one thing: They build chassis for motorhomes. Not trucks. Not buses. Just motorhomes. So naturally, they do it better. No wonder Roadmaster is the leading high-end diesel chassis manufacturer in America.

#### OUTBOARD AIR BAG SUSPENSION

The outboard-mounted air bags are protected by two steel plates and are placed farther apart than the competition, providing a wider and more stable platform for the coach. The active suspension automatically adjusts the pressure of the air bags as you drive and virtually eliminates nosediving and the side-to-side body sway associated with high wind conditions, curvy roads and emergency maneuvers.






The Camelot features a gutsy standard Cummins® ISL 400 diesel engine.

- **7** Goodyear tires 295/80R/22.5
- 3 Allison® 3000 MH 6-speed World Transmission with electronic shifter. Our exclusive use of synthetic transmission fluid allows for up to three-year maintenance intervals for the Allison® transmission.
- 9 Cummins® ISL 400 HP diesel engine.
- ① A 10,000 lb. tow hitch rating is the highest in its class. Pre-wired for supplemental braking system that works with your tow vehicle.







#### **ROOF CONSTRUCTION:**

(top to bottom)


- 1/4" seamless one-piece crowned fiberglass roof
- Luaun backing
- 2-1/2" thick, tapered bead foam insulation
- 1-1/2" x 3" aluminum I-beam superstructure on 16" centers is filled with 3" fiberglass insulation
- Vapor barrier
- Structure foam: thermal insulative barrier
- 1/2" bead foam insulation
- Foam padding for extra insulation
- Padded vinyl ceiling



### SIDEWALL CONSTRUCTION:

(left to right)

- High-gloss gel coat fiberglass
- 1-1/2" thick Dow Structure Foam® insulation
- 1-1/2" x 1-1/2" square tubular aluminum frame
- 1/8" luaun
- Wallpaper



#### FLOOR CONSTRUCTION:

(top to bottom)

- Carpet pad and carpeting or tile
- Structurwood™
- 1-1/2" Dow Structure Foam® insulation
- 1-1/2" x 1-1/2" square tubular frame
- 1/8" luaun
- Waterproof Darco underbelly



### WE'RE HERE. ANYTIME, EVERY TIME.

- Reach us anytime literally via our live customer support line.
- Drive in to one of our 350 Service Centers.
- Enjoy the first year free when you enroll in our Owner Advantage Roadside Assistance Program.
- See where it all begins with a tour of one of our facilities in Indiana or Oregon. Call 1-800-650-7337 or 1-800-634-0855 to find out more.

# 





BAJA SANDS





JAMOCHA CREAM





RALPH LAUREN YORKSHIRE



## EXTERIOR COLORS, FABRICS AND WOODS



NATURAL CHERRY

SPICED MAPLE

### WHICH WAY WILL YOU GO?

We know you love choices. That's why our designers give you so many tempting options. From mild to wild, discriminating to daring, Monaco offers lots of fun ways to go.



# SADDLEBACK II





#### SAPPHIRE MEADOW



Note: Colors depicted are a reasonable representation though they may not be an exact match of the actual colors due to variances in processing and production.

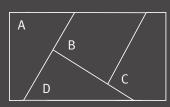
See your dealer for actual fabric and paint chip samples.

### Better Stain Protection

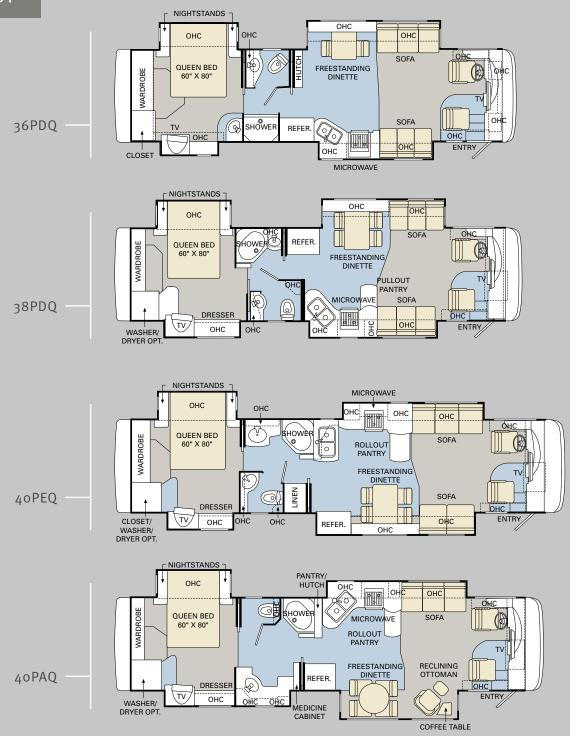
Manufactured in, not added on. For added protection against stains, soil repellant is applied to virtually all upholstery fabric during the finishing process for superior coverage.\*



Carpet A
Dinette B
Sofa C
Bedspread D



<sup>\*</sup> Brand and application of upholstery fabric protection may vary depending on date recreational vehicle was manufactured.



Ready to choose? The 2007 Camelot is available in a wide selection of large, livable floorplans from 36 to 42 feet, with triple or quad slide-outs. And this year, we're offering the new 42SFT with PanaSuite™ full-wall slide. It provides maximum uninterrupted living space on the driver's side of the coach.

#### **FURNITURE OPTIONS:**

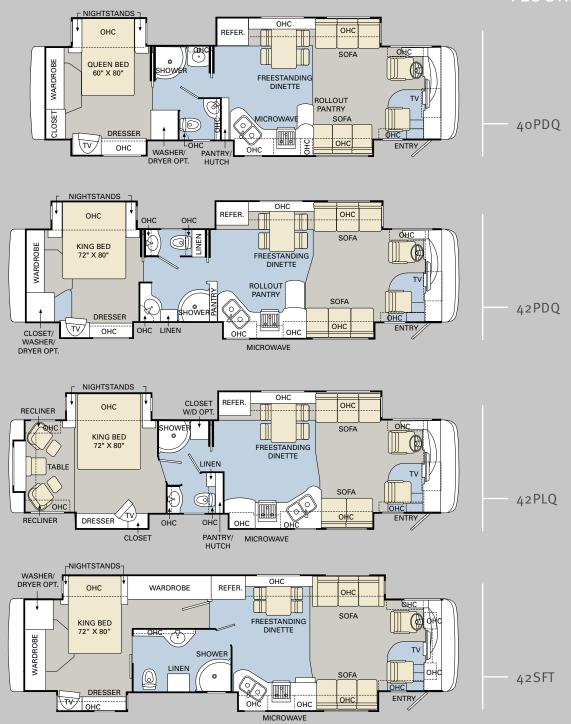
- Roadside: Leather Hide-a-Bed with Air Mattress (N/A: 38PDQ)
- Roadside: Wraparound Computer
   Desk with OptimaLeather™ Euro Recliner with Heat and Massage
   (38PDQ, 40PDQ, 42PDQ)

# TILE CARPET

- Curbside: Leather Hide-A-Bed Sofa with Air Mattress (38PDQ, 40PDQ, 42PDQ, 42SFT)
- Curbside: Leather Jackknife Sofa (N/A: 36PDQ, 40PAQ)
- Curbside: Leather J-Lounge with Drawer (N/A: 36PDQ, 40PEQ, 40PAQ)
- Neo-Angled Bathtub (N/A: 36PDQ)

#### FLOORPLANS





### ALL ROADS LEAD TO WWW.MONACOCOACH.COM.

Wherever the road takes you, you're never more than a click away from your friends at Monaco. Just go to www.monacocoach.com for all the latest product news, club dates and destinations, a dealer locator function, and factory tour information. You can also e-mail us directly through the site at any time.



	Gross Vehicle	Gross Combined¹	Front Gross Axle	Rear Gross Axle	<b>Tag Axle</b> Measurements	Wheelbase	Overall Length	Overall Height (with A/C) (add 5" for satellite option)	Interior Height	Interior Width	Exterior Width	iank capacity (bat.)	Water Heater	Gray Tank	Black Tank	Fresh Tank	LP Tank³	Fuel Tank
36PDQ	34,600	44,600	14,600	20,000	N/A	224"	TBA	12'10"	84"	96"	100.5"		10	78	44	100	31	130
38PDQ	34,600	44,600	14,600	20,000	N/A	248"	38' 10"	12' 10"	84"	96"	100.5"		10	78	44	100	31	130
40PEQ	34,600	44,600	14,600	20,000	N/A	272"	40' 10"	12'10"	84"	96"	100.5"		10	78	44	100	31	130
40PAQ	34,600	44,600	14,600	20,000	N/A	272"	40' 10"	12' 10"	84"	96"	100.5"		10	78	44	100	31	130
40PDQ	34,600	44,600	14,600	20,000	N/A	272"	40' 10"	12' 10"	84"	96"	100.5"		10	78	44	100	31	130
42PDQ	44,600	54,600	14,600	20,000	10,000	270.25"	42' 10"	12' 10"	84"	96"	100.5"		10	78	44	100	31	130
42PLQ	44,600	54,600	14,600	20,000	10,000	270.25"	42' 10"	12' 10"	84"	96"	100.5"		10	78	44	100	31	130
42SFT	44,600	54,600	14,600	20,000	10,000	270.25"	42'10"	12' 10"	84"	96"	100.5"		10	78	44	100	31	130

'Towing capacity is limited by GCWR; your vehicle's towing capacity is the difference between the GCWR and the actual vehicle weight, including all water, fuel, passengers and cargo. Your towed vehicle should be equipped with auxiliary brakes if the weight of the towed vehicle exceeds 1,000 lbs. Consult your owner's manual for further towing information.

The actual overall length of the recreational vehicle may differ from that indicated in the brochure due to variances in the manufacturing process and/or installed components. The actual length may be greater or less than that indicated. Due to the large variety of options and floorplan arrangements available to our customers, actual weights for each unit can differ significantly. Monaco Coach provides a weight sticker on each unit we produce which includes that unit's tank capacities and approximate weight. Consult your local Monaco Coach dealer for unit availability and further information. The information printed in this brochure reflects product design, fabrication, and component parts at the date of printing. The manufacturer reserves the right, at any time, to make changes in product design or material or component specifications as its sole option, without notice. This

<sup>2</sup>All tank capacities are estimated based upon calculations provided by the tank manufacturers and represent approximate capacities. The actual "usable capacity" may be greater or less than the estimated capacities based upon fabrication and installation of the tanks.

includes the substitution of components of a different brand or trade name which will result in comparable performance. All information printed in this brochure is subject to change after the date of printing. Some features shown or mentioned in this brochure are optional and may only be available in selected floorplans. Photographs may show props or decorations that are not standard equipment on Monaco Coach models. Monaco Coach, the Monaco logo and its design, are registered trademarks. All other products and company names are trademarks and/or registered trademarks of their respective holders. While the color of the motorhome's exterior and the interior fabrics depicted in this sales brochure are fair and reasonable depictions, the colors depicted may not be an exact match of the actual colors because of the variances in photo-processing and variances caused by inserting the

 $^3\mbox{Actual}$  filled LP capacity is 80% of listing due to safety shut-off required on tank.

photographs within the sales brochure. Due to product improvements, changes during the model year and/or transcription errors that may occur, information represented within this brochure may not be accurate at the time of your purchase. If certain information is significant to your purchasing decision, please confirm the information with your dealer prior to submitting your order. Component part and appliance manufacturers issue limited warranties covering those portions of the recreational vehicle not covered by the Limited Warranties issued by Monaco Coach Corporation. To learn which specific component parts and appliances are excluded from the Limited Warranties issued by Monaco Coach Corporation, please contact your selling dealership or Monaco Coach Corporation directly, or review the warranty packet inside the recreational vehicle.

#### **BODY CONSTRUCTION**

- Aluminum Superstructure
- Seamless One-Piece Molded Crowned Fiberglass Roof
- › Interior Height 84"
- All-Season Foam Insulated Roof
- Laminated Smooth Gel Coat Fiberglass Exterior Walls
- Front Molded Fiberglass Cap
- Rear Molded Fiberglass Cap with Integrated Air Intake
- → Panaview<sup>™</sup> 1-Piece Front Windshield
- One-Piece Generator Access Door
- Rear Engine Doors with Struts
- Angled Fiberglass Engine Cover
- > Electric Flush-Mounted Stepwell Cover
- Aluminum Framed Laminated Floor on Steel Trusses

- → Laminated Structurwood™ Flooring
- Dual Head Power Controlled Heated Exterior Mirrors with Turn Indicator Lights
- Docking Lights
- Side-Hinged Baggage Doors
- → 3M Film Front Mask
- › Full-Length Monaco Mud Flap
- Storage Bay Slide-Out Tray
- Ozite Lined Pass-Through Storage Compartments
- > Flush-Mounted Metal Fuel Doors
- Deluxe Full-Body Paint
- Interior Entry Step Storage
- → Roof Ladder
- Undercoating

#### **OPTIONS**

- Super Savings Package Includes: 3-Camera Rear Vision System with Audio and Adjustable Center Camera; Aladdin™ Junior; 32" LCD TV in Front Cockpit; Solid Surface Kitchen Sink; Auto Generator Start; Power Water Hose Reel; RV Sani-Con Tank Drainage System
- > Storage Bay Slide-Out Tray (N/A: 38PDQ)



### CHASSIS/ENGINE/SUSPENSION

- Roadmaster RR8S Series Chassis (N/A: 42PDQ, 42PLQ, 42SFT)
- Roadmaster RR1oS Series Chassis (42PDQ, 42PLQ, 42SFT)
- Cummins® ISL 400 Electronic Engine with Allison® 3000 MH 6-Speed World Transmission and Electronic Shifter
- Torque: 1,200 lbs./ft. Max. Net @ 1,300 RPM
- > Engine Displacement: 540"/8.8L
- Aluminum Side-Mounted Radiator with CAC Cooler
- Dual Fuel Fill
- 160 Amp Alternator
- Rear Axle Ratio: 4.30:1

- > Tires: 295/80R/22.5
- → Polished Aluminum Wheels
- Cushion Air Glide Suspension with Eight Outboard-Mounted Air Bags and Eight Shock Absorbers (N/A: 42PDQ, 42PLO, 42SFT)
- Cushion Air Glide Suspension with Ten Outboard-Mounted Air Bags and Ten Shock Absorbers (42PDQ, 42PLQ, 42SFT)
- Anti-Lock Braking System with Front Disc Brakes and Rear Drum Brakes
- Tag Axle with Anti-Lock Braking System (42PDQ, 42PLQ, 42SFT)
- Automatic Traction Control
- > Exhaust Brake

- Auto Slack Adjusters on Brakes
- > Pre-Wire for Supplemental Braking System
- › Engine Block Heater
- Automatic Leveling System (3 Point)
- > 10,000 Lb. Hitch Receiver with Dual Connector 4/7-Pin

#### **OPTIONS**

 Air Leveling System (Replaces Standard Hydraulic Levelers)

#### COCKPIT

- Automotive Dash with Charcoal Metallic and Silver Graphite Metallic Instrumentation Panel
- Color Rear Vision System with Audio and Adjustable Camera
- CD Player/Radio with DVD Player,
   Sirius-Ready Compatibility, Weather Band,
   IR Repeater Remote
- › CB Prep with Antenna
- Power Sunvisors
- > Adjustable Brake and Accelerator Pedals
- 110V, 12V and Phone Outlet
- > 110V Outlet on Driver's Console
- Lighted VIP Smartwheel® Multiplexed
   Steering Wheel with Controls for
   Windshield Wipers, ICC and Cruise Control

- Intermittent Windshield Wipers
- 6-Quart Tank for Windshield Fluid with Fluid Sensor to Tank and Low Wash Indicator on Dash
- Audible Turn Signals
- > Cruise Control Light on Dash
- → Roof-Mounted Dual Trumpet Air Horns
- → Ultraleather™ Six-Way Power Pilot Seat and Co-Pilot Seat with Power Footrest
- → OptimaLeather™ Pilot and Co-Pilot Seats with Ralph Lauren Yorkshire Decor
- > Pilot and Co-Pilot Pull-Down Sunshades
- → Carpeted Driver and Passenger Floor Mats

#### **OPTIONS**

- → 10-Disc CD Changer
- > Interior Solar Privacy Sunscreens
- → Aladdin™ Junior System
- 3-Camera Rear Vision System with Audio and Adjustable Center Camera
- , GPS System
- Sirius Satellite Radio System with6 Months Pre-Paid Activation
- › Auxiliary Defroster

#### APPLIANCES AND ACCESSORIES

- 12 Cu. Ft. 2-Way 4-Door Refrigerator with Ice Maker
- High-Output 3-Sealed-Burner Cooktop without Oven
- Spacesaver Convection Microwave with Touch Control
- Home Theater Surround Sound System
   Added to In-Dash Stereo with DVD Player
- > 20" Color TV with Remote Control in Redroom
- > TV Antenna with Booster
- > Exterior Hook-Ups for DSS Dish and Cable
- › Digital Satellite System Prep
- · Cable TV Hook-Up and Telephone Jacks

- Exterior Gas Line Hook-Up for LP Accessories
- Washer/Dryer Prep

#### **OPTIONS**

- 14 Cu. Ft. 2-Way Refrigerator with Ice Dispenser in the Door (N/A: 40PAQ, 42SFT)
- Stainless Steel Package Includes: Stainless Steel Refrigerator and Microwave
- Combination Washer/Dryer
- → Bedroom Clock Radio AM/FM/CD/DVD Player
- 32" Flatscreen LCD TV in Front Cockpit Overhead
- > 20" LCD TV in Bedroom
- Semi-Automatic Digital Satellite Dish
- In-Motion Digital Satellite Dish (Does Not Include Receiver) (Pre-Wired for Bedroom)
- › Central Vacuum
- Exterior Entertainment Center (26" LCD TV/AM/ FM/CD Radio with Two Speakers) (N/A: 40PAQ)

#### INTERIOR

- Gloss Finished Cabinetry: Stained or Natural Oak
- Solid Wood Raised Panel Cabinet Doors
- Hardwood Veneer Paneling
- · Crown Molding in Bedroom and Living Area
- Lined Cabinet Shelves
- > Heavy-Duty Ball Bearing Drawer Guides
- Refrigerator Raised Panel Hardwood Inserts
- > Satin Nickel Cabinetry Hardware
- > Satin Nickel Bath Accessories
- Radius Polished Solid Surface Kitchen Countertop with Stainless Steel Sink with Two Sink Covers
- Roll-Out Polished Solid Surface Kitchen Countertop Extension (N/A: 36PDQ, 38PDQ, 42PLQ)
- Decorative Tile with Corian® Molding Backsplash in Galley and Lavatory
- Polished Solid Surface Bathroom Countertop with Integrated Sink
- Kitchen Overhead Cabinets with Adjustable Shelf

- Sink and Stovetop Cover Storage Area inside Kitchen Base Cabinet (N/A: 40PEQ)
- Ceramic Tile Flooring in Kitchen and Bathroom
- Designer Carpeting in Living Area and Bedroom
- › Engine Rug Cover
- , Tile Entry Floor
- → Soft Touch Padded Vinyl Ceiling
- > Decorative Hardwood Slide-Out Fascia Trim
- Hardwood Valances with Fabric Accents
   Throughout
- > Solid Wood Raised Panel Bathroom Door
- Oversized Rear Wardrobe Closet with Satin Nickel Mirrored Door Frames
- > Hardwood Headboard
- Bedroom Nightstands with Polished Solid
   Surface Countertops
- Bedroom Dresser with Polished Solid
   Surface Countertop and Integrated Hamper
- Bedroom Dresser/Wardrobe at Foot of Bed (42PLQ)

- Decorative Mirror with Wainscot Below (N/A: 36PDQ, 42SFT)
- Bedspread, Pillow Shams and Decorative Pillows
- Blackout Day/Night Pleated Shades in Living Area and Bedroom, Mini Blinds in Kitchen and Private Bath
- › Soil Repellant Protection on Fabric

#### OPTIONS

- Decors: Jamocha Cream, Baja Sands, Saddleback II, Sapphire Meadow
- > Ralph Lauren Decor: Yorkshire
- Gloss Finish Cabinetry Wood Choice:
   Stained Cherry, Natural Cherry, Spiced Maple
- Full Tile in Living Room
- › Solid Surface Kitchen Sink

#### FURNITURE

- Legless Polished Solid Surface Dinette Table with Two Dinette Chairs and Two Folding Chairs (N/A: 40PAQ)
- Hardwood Dinette Table with Two Dinette Chairs and Two Folding Chairs (40PAQ)
- › Roadside: Fabric Jackknife Sofa
- Curbside: Fabric Jackknife Sofa (N/A: 36PDQ, 40PAQ)
- Curbside: Fabric Love Seat (36PDQ)
- Curbside: OptimaLeather™
   Euro-Recliner with Ottoman, Heat and Massage (40PAQ)
- (2) Fabric Bedroom Chairs with Self-Storing Ottoman and Flip-Up Table (42PLQ)
- Queen Bed with Polished Solid Surface Nightstands (N/A: 42PDQ, 42PLQ, 42SFT)
- › King Bed (42PDQ, 42PLQ, 42SFT)

#### OPTIONS

- King Bed with One Nightstand (N/A: 36PDQ, 38PDQ, 40PEQ, 40PAQ)
- Queen Bed Select Comfort Air Mattress (N/A: 42PDQ, 42PLQ, 42SFT)
- King Bed Select Comfort Air Mattress (N/A: 36PDQ, 38PDQ, 40PEQ, 40PAQ)
- › Roadside: Leather Jackknife Sofa
- Roadside: Fabric Hide-A-Bed Sofa with Air Mattress (N/A: 38PDQ)
- Roadside: Leather Hide-a-Bed with Air Mattress (N/A: 38PDQ)
- Roadside: Wraparound Computer Desk with OptimaLeather™ Euro-Recliner with Heat and Massage (38PDQ, 40PDQ, 42PDQ)
- Curbside: Leather Hide-A-Bed Sofa with Air Mattress (38PDQ, 40PDQ, 42PDQ, 42SFT)

- Curbside: Leather Jackknife Sofa (N/A: 36PDQ, 40PAQ)
- Curbside: Leather Love Seat (36PDQ)
- Curbside: Leather J-Lounge with Drawer (N/A: 36PDQ, 40PEQ, 40PAQ)
- › Curbside: Leather Recliner (40PAQ)
- › Bedroom: Fabric Jackknife Sofa (42PLQ)

#### **SAFETY**

- › Fire Extinguisher
- Deadbolt Lock on Entrance Door
- > 120V GFI Protected Circuit
- › LP Gas Detector

- Smoke Detector
- Carbon Monoxide Detector
- Driver and Passenger Three-Point Integrated Seatbelts
- Third Brake Safety Light
- > Egress Windows



#### **ELECTRICAL SYSTEMS AND LIGHTS**

- > 50 Amp 120V Distribution Panel and Power Cord Reel
- Onan® 8.0 kW Quiet Diesel Generator on Manual Slide-Out (N/A: 42PDQ, 42PLQ, 42SFT)
- Onan® 10.0 kW QD Generator on Manual Slide-Out (42PDQ, 42PLQ, 42SFT)
- › Energy Management System
- Slide-Out Battery Tray
- Four 6V Deep Cycle House Batteries
- Two 12V Heavy-Duty Chassis Batteries
- > Battery Disconnect Switch at Front Door
- > Battery Boost Switch in Cockpit
- 2,000 Watt Inverter
- Porch Light
- › Lighted Exterior Power Entry Step
- Lighted Interior Entry Steps

- Lights in Outside Storage Compartments
- 120V Receptacles and Phone Hook-Up in Outside Storage Compartment
- Underhood Utility Light
- Computer Hook-Úp with Phone Jack in Dinette Area
- > Phone Jack at Rear Bedroom Nightstand
- Multiplex 12V Wiring for All Lighting Throughout Interior of Coach
- Directional Map Lights on Bottom of TV Cabinets
- > Pilot and Co-Pilot Map Lights
- > Fluorescent Light under Kitchen Overhead
- Fluorescent Ceiling Lights Throughout
- > Fluorescent Ceiling Lights inside Living Area Slide-Out House

- Satin Nickel Decorative Lighting in Living Room, Dinette, Bath and Bedroom Slide-Out
- Halogen Lights under Living Room,
   Dining Room and Bedroom Dresser
   Overhead Cabinets
- > Satin Nickel Decorative Vanity Light
- > Rope Lighting in Bath Toe Kicks
- > Convenience Center Located in Hallway
- › Pre-Wire for Solar Panel

#### **OPTIONS**

- Auto Generator Start
- → Solar Panel

#### PLUMBING AND LP SYSTEMS

- Demand Water System and Water Pump
- 10 Gallon LP Gas/Electric Water Heater with Electronic Ignition (Delivers up to 16 Gallons of Hot Water)
- Single Lever Satin Nickel Kitchen Faucet with Pullout Sprayer
- › Cold Water Filtration
- Single Handle Satin Nickel Bath Faucet
- Single Handle Satin Nickel Shower Faucet with Slide Bar and Shut-Off Valve at Shower Head
- Exterior Tank Monitoring Gauges
- › Water Heater Bypass Valve

- Water Pump Switch in Convenience Center,
   Service Bay and Bath
- → China Toilet
- > Shower inside Wet Bay with Hot/Cold Water
- > No-Fuss Flush Holding Tank Rinsing System
- Gravity and Pressurized Water Fill
- Insulated Systems Compartment with Easy Access to Hook-Up
- › Sewer Hose Storage
- One-Piece Round Shower with Reeded Glass Door (N/A: 36PDQ, 38PDQ, 40PEQ, 40PAQ)
- One-Piece Neo-Angled Shower with Obscured Glass Door (38PDQ, 40PEQ, 40PAQ)

- One-Piece Rectangle Shower with Obscured Glass Door (36PDQ)
- Satin Nickel Shower Door Frame with Decorative Glass

#### **OPTIONS**

- Water Hose Reel
- > RV Sani-Con Tank Drainage System
- › Electric Automatic Winterization
- Neo-Angled Bathtub (N/A: 36PDQ)

#### HEATING. VENTS AND AIR CONDITIONING

- Dual 13.5M BTU Roof Air Conditioners with Ducted Air, Heat Pumps and Digital Thermostat Control (N/A: 42' Floorplans)
- Three 13.5M BTU Roof Air Conditioners with Wall Thermostat and Heat Pump (42' Floorplans Only)
- › Air Conditioner Drain Tubes
- 51M BTU (31M and 20M BTU) Dual Zone Electronic Ignition Furnaces
- > Electronic AC/Heat Climate Control System
- → In-Floor Ducted Heating System
- Fantastic 12V Attic Fan with Rain Sensor and Electronic Wall Thermostat in Kitchen and Hall Bath
- Fantastic 12V Attic Fan in Private Bath with Wall Control of Automatic Dome and Fan Power
- → 12V Heater in Wet Bay

### **OPTIONS**

- Hydro-Hot Water and Heating System
- > Ceiling Fan in Bedroom
- Fantastic 12V Attic Fan with Rain Sensor and Electronic Wall Thermostat Private Bath

#### WINDOWS, DOORS AND AWNINGS

- Radius Flush-Mounted Dual Pane Safety Glass Dark Tinted Slider Windows
- Front Entry Door with Removable Screen and Anti-Skid Steps
- › Keyless Entry in Grab Handle with Baggage Door Lock Release and Doorbell
- Metal Interior Grab Handle at Entry Door and on Dash across from Passenger Seat
- Eclipse Automatic Patio Awning
- Automatic Front Door Awning
- Topper Slide-Out Awnings Living Area and Bedroom
- Window Awnings on All Windows except Slide-Out Windows under Patio Awning
- Tinted Skylight in Bathroom with Protecta Glaze

#### **OPTIONS**

 Apex Automatic Patio Awning with Remote (N/A: 40PAQ) COME ON, FELLOW TRAVELERS. Haven't you waited long enough to drive your dream? It's your turn now. And Monaco is here to make it all happen. With high-line, high-performing coaches that lead the way in quality, comfort and safety. So grab a road atlas and climb aboard. The coach of your dreams is just ahead.







DEALER:

