
















- Reconnect with the People and Places You Love in Complete Comfort

From coast-to-coast and everywhere in between, an adventure with a Columbus Fifth Wheel makes traveling anywhere a perfect escape from the everyday world. Well designed floorplans provide versatile living quarters with plenty of storage for everyone's gear.





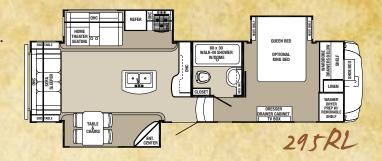
The 385BH has a multi-purpose room with sleeping areas for four. Accommodations include permanent bunks above on both sides, with seating below that converts to a standard bed on one side, and a flip-down bed on the other. This half bath is accessible from the bunk house or outdoors.

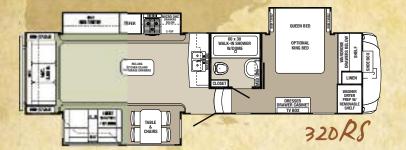


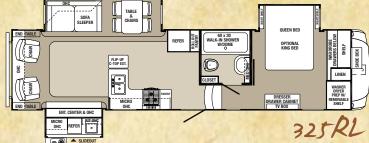
Every spacious Columbus floorplan is 100" wide.

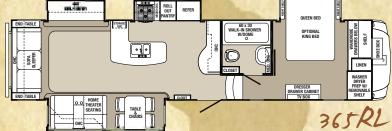
Living area slide outs have 6'6" high ceilings, with easy to maneuver flush-floors. Five strategically

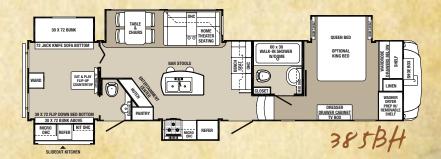
placed heating vents are distributed out of traffic areas throughout the coach for maximum comfort. High gloss exteriors are available in two color schemes -Cream and Grey, with full-body skirting to enhance aerodynamics.











| Columbus Fifth | Wheels 295R | L 320RS | 325RL | 365RL | 385BH |
|--------------------|-------------|-----------|--------|--------|--------|
| Hitch Weight (lbs. | 1,94 | 0 2,015 | 1,970 | 1,910 | 1,940 |
| Ship Weight (lbs.) | 10,01 | .0 10,604 | 10,654 | 11,766 | 11,811 |
| GVWR | 13,94 | 14,015 | 13,970 | 15,910 | 15,940 |
| Cargo Capacity | 3,76 | 3 3,344 | 3,249 | 4,077 | 4,062 |
| Exterior Length | 34'5 | " 36'9" | 37'4" | 39'7" | 41'1" |
| Exterior Height | 12'10 | 0" 12'10" | 12'10" | 12'10" | 12'10" |
| Exterior Width | 100 | " 100" | 100" | 100" | 100" |
| Fresh Water (gal.) | 64 | 64 | 64 | 64 | 64 |
| Gray Water (gal.) | 73 | 78 | 78 | 78 | 83 |
| Black Water (gal.) | 43 | 43 | 43 | 43 | 86 |
| Awning Size | 16' | 16' | 19' | 18' | 16' |



All Columbus kitchens feature a stainless steel convection/ microwave oven.

All models have energy efficient LED lights in the living area.



Each model has a convenient storage area to house the solid surface sink cover.

The All New Columbus Standard Features

Construction

- ◆ 100"Wide Body
- ◆ All Welded Aluminum Frame
- ◆ 5-Sided Lamination plus Front Cap
- ♦ 6" Radius Roof w/Laminated Block Foam
- 6'6" Height (Living area slides)
- ◆ (5) Heat Ducts Out of Traffic Areas
- Snap-in Ceiling Molding -No Staples or Tape
- ◆ 12-Volt Heat Pads on All Holding Tanks
- Laminated Floor with Astro-Foil Insulation
- ◆ R-32 Floor Insulation
- ◆ R-30 Roof Insulation
- ◆ R-9 Sidewall Insulation
- ◆ Trail-Air Equa Flex Suspension w/Easy Lube Axle
- ◆ 16" Wheels w/Nitro Fill Tires

Interior

- ◆ Large Frameless Windows Throughout (Tinted)
- ◆ Hidden Hinges
- ◆ Upgrade Door & Drawer Hardware

Cherry hardwood hallway steps

with central vacuum and a deep

storage closet.

- ◆ Beauflor Flooring Throughout Living Area
- ◆ Upgrade True Solid Surface Counter Tops Bath/Kitchen
- ◆ Built-in Individual Cherry Hardwood Wine & Spice Rack (295RL, 320RS, 365RL)
- ◆ LED Lights
- ◆ Upgrade Radius Glass Front Fireplace
- Residential Crown Molding Throughout Unit
- ◆ True Hardwood Fascia
- ◆ 24 Ounce Carpet
- ◆ Day/Night Shades
- ◆ Cherry Stained Hardwood Steps
- ◆ Central Vacuum System
- ◆ Large Entry Closet for Jacket & Shoe Storage

Exterior

- Heavy Weight Slam Latch Storage Doors
- ◆ 2-Tone Aluminum Wheels
- ◆ 2-Tone Wheel Well Skirting
- ◆ 2-Exterior Color Choices (Cream & Grey)
- ◆ Heated Utility Convenience Center
- ♦ Black Tank Flush
- ◆ Outside AM/FM Receiver & iPod Docking Station

- ◆ Electric Rear Stabilizer Jacks
- ◆ Outside Shower
- ◆ 3-20 lb. LP Tanks on Slides (EZ replacement)
- ◆ Full View Entry Door w/Window for Ventilation
- ♦ Battery Disconnect
- ◆ Power Awning
- ◆ 6000 lb. Axles w/10" I-Beam Frame (295RL, 320RS, 325RL)
- ◆ 7000 lb. Axles w/10" I-Beam Frame (365RL, 385BH)
- ◆ Crank Down Spare Tire
- ◆ Storage Rack in Front Compartment

Furniture

- Residential Theatre Seating w/Storage
- Williamsburg 80" New Style Sofa Sleeper
- ◆ Cherry Hardwood Desk Top
- Residential High End Dining Chairs

Bedroom

- Laundry Hamper
- Wall Mounted & Framed TV Cabinet
- ♦ 2 Drawers under Bed
- Cherry Hardwood Dresser Top
- ◆ Pillow Top Mattress



Dual slide-out LP tanks and huge pass-through storage with a convenience center for all utility needs are standard features.

- ◆ French Mirrored Sliding Closet Doors
- ◆ High End Bedspread & Pillows

Appliances

- ◆ Upgrade 8 Cu. Ft. Refrigerator w/Adjustable Temp Settings
- ◆ 42" LED TV
- ◆ 10 Gallon Water Heater w/Quick Recovery
- ◆ 1000 Watt Stereo Receiver
- Cell Phone/iPad Charging Station
- ◆ Washer/Dryer Prep (Most models)
- ◆ Full System Water Purifier
- ◆ Residential Convection Microwave
- ◆ 15,000 BTU A/C
- ◆ 40,000 BTU Furnace

Kitchen

- ◆ Pull-out Pantry
- ◆ Storage for Sink Covers
- ◆ Recessed Solid Surface Sink Covers
- Residential Undercounter Storage
- Recessed Solid Surface Range Cover
- Residential Tile Look Back Splash
- ◆ Additional Lighting above Sink Area
- ◆ Large Double Bowl Stainless Steel Sink
- ◆ Single Lever Faucet w/Pull-out Sprayer
- ◆ Movable Island (320RS)

Bathroom

- ♦ 60" x 30" One Piece Fiberglass Shower w/Seat & Built-in Shelves For Toiletries
- ◆ Solid Surface Counter Top
- ♦ 3-Speed Power Vent
- ◆ Porcelain Toilet
- ◆ Towel Rack

Options

- ◆ Low Profile 13,500 Bedroom A/C
- ◆ TrailAir Roto Flex Pin Box
- ◆ TrailAir Tri-Glide Air Ride
- ♦ Electric Fireplace
- ♦ 3 Slide Toppers (295RL, 320RS, 325RL)
- ◆ 4 Slide Toppers (365RL)
- ♦ 5 Slide Toppers (385BH)
- ◆ 4-Way Auto Level System (N/A 365RL, 385BH)
- ♦ 6-Way Auto Level System (N/A 295RL)
- ♦ Stackable Washer & Dryer
- ♦ Dual Pane Windows
- ♦ 32" Bedroom LED TV
- ◆ 32" Bunkroom LED TV (385BH)
- ◆ Bedroom Fantastic Vent w/Rain Sensor
- ♦ Kitchen Fantastic Vent w/Rain Sensor
- ♦ Heat Pump For Main A/C
- ♦ Bike Rack (N/A w/Rear Cap)
- ◆ 4 Door Stainless Steel Front Refrigerator (N/A 295RL,320RS)
- ♦ Booth Dinette (N/A 295RL)
- ♦ King Bed As Applicable
- Serta Trump Series Mattress
 Fiberglass Rear Cap (N/A Bike rack)
- ♦ Generator Prep
- ♦ 5.5 Generator Installed (Includes Gen Prep)
- ♦ Strong Arm Stabilizer Package
- ♦ Wood Plank Look Floor
- ◆ 2 Deluxe Recliners (N/A 295RL)
- Your choice to get lost in North America so you can really enjoy your Columbus.





PRE-DELIVERY INSPECTION FACILITY



Forest River, Inc. encourages our customers to purchase their Forest River products from a local dealership whenever possible for the following reasons:

- operated businesses so priority service and scheduling is at their discretion and is often provided to customers that purchased their unit at that dealership.
- Purchasing locally allows customers to establish meaningful relationships with a dealer, enhancing the RV experience through assistance with product questions, user tips or RV regulations for your state
- 4) Scheduling timely warranty repairs and adjustments through a local dealership provides far greater flexibility and convenience to you, the customer!





Forest River, Inc. - Palomino RV ◆ 105-1/2 C.R. 14 Middlebury, IN 46540 ♦ www.palominorv.com Your Authorized Columbus Dealer



smart phone to learn more about Forest River.



All illustrations and specifications contained in this literature are based on the latest product information at the time of publication. Forest River, Inc. reserves the right to make changes in prices, colors, materials, equipment and specifications at anytime, without notice, and assumes no responsibility for any error in this literature. All units are shipped F.O.B. point of manufacture. ©2012 Palomino RV.

A division of Forest River, Inc., a Berkshire Hathaway Company. 7/12 Columbus