











STUNNING BEAUTY & FEATURES



A HD MAX™

Costing thousands of dollars less than full body paint schemes, the revolutionary HD-MAX™ gel-coat colored fiberglass with graphics package turns heads where ever you travel.

B POWER PATIO AWNING

The expansive patio awning spans the length of the sidewall maximizing coverage and also helps to shield you from the elements.

C SIDE VIEW CAMERAS

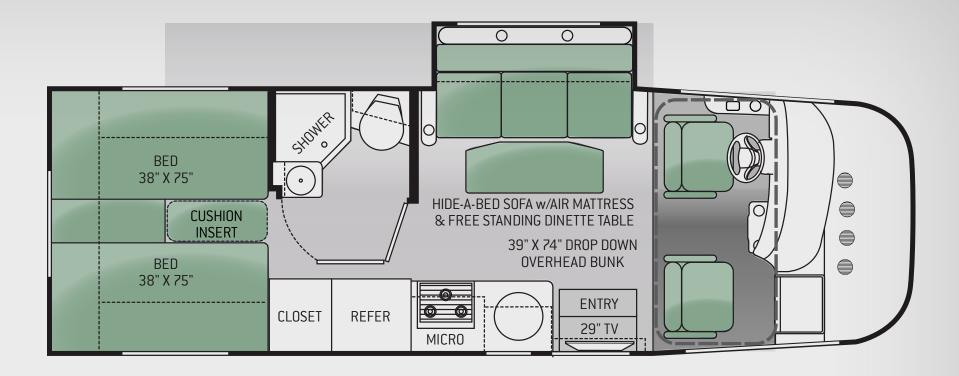
Integrated seamlessly into the exterior mirrors, the side view camera system helps you to change lanes or take the turn with confidence.

D WINDSHIELD

A beautifully designed curved windshield provides a modern look, sweeping large panographic views and improved visibility.

E SIZED JUST RIGHT

At just 25 feet in length and only 8 feet wide this motorhome allows you to go where you want to go.



THERE IS A NEW BREED OF VEHICLE IN TOWN. THE AXIS RUV. WHAT'S AN RUV? IT'S A DO MORE, CARRY MORE, ENJOY MORE REC-REATIONAL UTILITY VEHICLE. IMAGINE EV-ERYTHING YOU LOVE ABOUT YOUR SUV, AND NOW ADD A PLACE TO RELAX. ADD A PLACE TO COOK. ADD A PLACE TO CLEAN UP. ADD A PLACE TO SLEEP. THE AXIS COULD QUITE POSSIBLY BE THE PERFECT VEHICLE.

Chassis	Ford	
Gross Vehicle (GVWR)	12,500	
Gross Combined (GCWR)	18,500	
Wheel Base	188''	
Exterior Length (w/o ladder)	25'-6"	
Exterior Height (w/ AC)	11'-3"	· · ·
Exterior Width (w/o mirrors)	94"	
Interior Height	82"	Þ
Awning Size	16'	
Fuel (gallons)	55	
LPG (pounds)	40.9	
Fresh Water (gallons)	42	
Grey Water (gallons)	37	0.
Waste Water (gallons)	30	
Water Heater (gallons)	6	
Furnace (BTUs)	30,000	
Exterior Storage Capacity (cu. ft.)	63.5	

MORE THAN SKIN DEEP

THE AXIS IS ANYTHING BUT YOUR GRANDPA'S MO-TORHOME. IT IS A NEW BREED OF VEHICLE, READY TO TAKE ON THE CHALLENGES OF TODAY'S BUSY LIFE. IF YOU ARE LOOKING FOR THE PERFECT WAY TO TRANSPORT THE KIDS BACK AND FORTH TO WEEKEND SOCCER TOURNAMENTS OR CHEERLEAD-ING COMPETITIONS, OR YOU'RE SEARCHING FOR THE BEST WAY TO MAKE THE TRIP TO YOUR WIN-TER HOME DOWN SOUTH, THE AXIS IS THE TICKET!

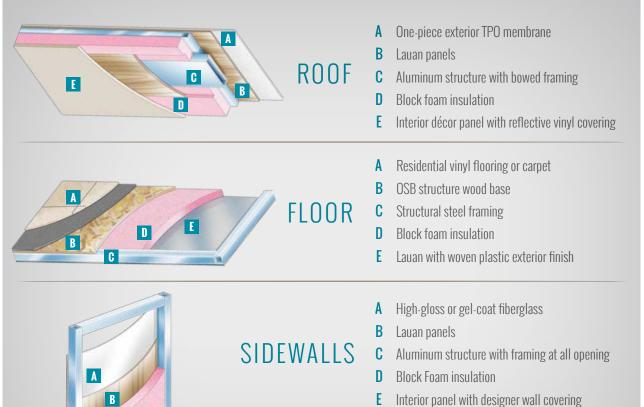
EXTERIOR GRAPHIC CHOICES





NIGHT LIFE HD-MAX™

FAST LANE HD-MAXT




All roof, wall and floor structures are vacuum bond laminated. This process ensures constant and consistent glue coverage over all layers of the structure. This time sensitive process is necessary to provide stronger and more secure motorhomes with increased longevity.

MAPLE



D

Ε



A IFS

Independent Front Suspension provides a superior ride due to the ability of each wheel to address the road undisturbed by activities of the other wheels on the vehicle.

B FLAT CAB FLOOR

Entering and exiting the cockpit area is smooth and seamless. The forward placement of the engine eliminates the inconvenient step-up you find in other motorhomes.

C LOWER CENTER OF GRAVITY

Helps increase the handling and drivability of the motorhome, making the ride feel more connected to the road.

D EXTRA-WIDE FRAME RAILS

Durable, heavy-duty frame rails reduce flex, bowing and vibration to minimize coach stress and lessen noise.

STANDARD FEATURES & OPTIONS

CONSTRUCTION **& EXTERIOR**

- Ford Chassis 6.8L Triton V-10 Engine with 5 Speed TorqueShift® Automatic Transmission with Overdrive
- One-Piece Fiberglass Front Cap
- One-Piece Windshield
- Slick Fiberglass Exterior Sidewalls
- HD-Max[™] Exterior with **Graphics Package**
- Seamless Roto-Cast Storage Compartments
- Flush Mount Radius Luggage Doors
- Electric Patio Awning
- Frameless Windows
- Roof Ladder
- Rubber Tread Entry Steps
- Outside Shower

AUTOMOTIVE & COCKPIT

- Touchscreen Dash Radio with **CD Player & Back-up Monitor**
- Generator Start Switch

- Reclining/Swivel Leatherette Captain's Chairs
- Stow-Away Table Between **Captain's Chairs**
- Heated/Remote Exterior **Mirrors with Integrated Side View Cameras**
- Fog Lights
- 16" Tires with Stainless Steel Wheel Liners
- 5.000 lbs Trailer Hitch
- Valve Stem Extenders on Rear Tires

INTERIOR

- Residential Linoleum Throughout (Except Cockpit Area)
- Metal Entry Grab Handle
- 13.500 BTU Roof Air Conditioner
- Olympic Cherry or Vintage Maple Cabinetry
- Hardware with Nickel Finish
- LED Ceiling Lights
- Leatherette Hide-A-Bed Sofa with Air Mattress & **Removable Dinette Table**

- Electric Drop Down **Overhead Bink**
- Night Shades

INTERIOR OPTIONS

- 15.000 BTU Roof Air Conditioner - IPO 13.500 **BTU Roof Air Conditioner**
- 12-volt Attic Fan in Living Area

KITCHEN

- Double-Door Refrigerator
- 3-Burner High-Output Gas Cooktop
- Convection Microwave Oven
- Laminate Countertops
- Oversized Bowl Sink with Single Lever Gooseneck Faucet
- Ball Bearing Drawer Guides
- Flip-up Countertop Extension
- Full Extension Metal **Drawer Guides**

• 3-Burner High-Output Gas Range & Microwave Oven

MULTIMEDIA

- 29" Television in Living Area
- Multiple 12-volt & USB **Charging Ports**
- Cable Television Prep
- HD/DSS Satellite Prep

MULTIMEDIA OPTIONS

- 22" Television with DVD **Plaver in Bedroom**
- Exterior 32" Television

BEDROOM & BATHROOM

- Twin Beds with Upholstered Covers (Converts to King Size Bed)
- Bedspread & Pillow Shams
- Designer Headboard
- Foot Flush Porcelain Toilet
- Power Vent
- Shower with Skylight

BEDROOM & BATHROOM OPTIONS 12-volt Attic Fan in Bedroom

ELECTRICAL

- & PLUMBING
- Onan RV OG 4000 Gas Generator
- 30-amp Service with Marine Type Detachable Power Cord
- Automatic Shoreline-to-Generator Transfer Switch
- Battery Disconnect Switch
- 6-gallon Gas/Electric Water Heater
- Water Heater Bypass System
- Systems Control Center

ELECTRICAL & PLUMBING OPTIONS

- Second Auxiliary Battery
- Holding Tanks with Heat Pads





P.O. BOX 1486 • ELKHART, IN 46515 • CUSTOMER SERVICE: 800-860-3812 • SALES DEPARTMENT: 800-860-5658 • AXIS-MOTORHOMES.COM 📑 🔚 🎆

COPYRIGHT THOR MOTOR COACH INC @ 2013

KITCHEN OPTIONS