DUTLAN



CLASS A







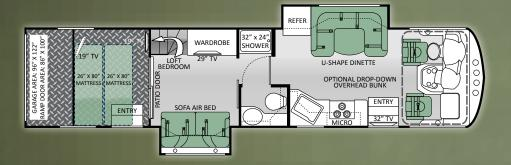
LIQUID ASSET FULL BODY PAINT

MODEL **37LS** Gross Vehicle (GVWR) 26,000 Gross Combined (GCWR) 30,000 Wheel Base 252" Exterior Length (w/o ladder)* 38'-4" Exterior Height (w/AC) 12'-11" Exterior Width (w/o mirrors) 101" 80" - 97" Interior Height Awning Size 21' Fuel (gal) 80 100/43/43 Fresh/Waste/Grey Water (gal)

Exterior Storage Capacity (cu. ft.)

ROCK ISLAND FULL BODY PAINT





MODEL **37MD** Gross Vehicle (GVWR) 26,000 Gross Combined (GCWR) 30.000 252" Exterior Length (w/o ladder)* 38'-7" Exterior Height (w/AC) 12'-10' Exterior Width (w/o mirrors) 80" - 97 Awning Size Fuel (gal) LPG (lbs) 80 105 Fresh/Waste/Grey Water (gal) 100/43/43 Exterior Storage Capacity (cu. ft.) 127

CLASS C



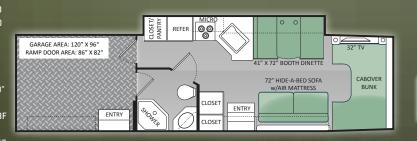


LIQUID ASSET FULL BODY PAINT

ROCK ISLAND FULL BODY PAINT

TANGO RED FULL BODY PAINT

MODEL	35SG
Gross Vehicle (GVWR)	19,000
Gross Combined (GCWR)	35,000
Wheel Base	255"
Exterior Length (w/o ladder)*	36'-9"
Exterior Height (w/ AC)	11'-7"
Exterior Width (w/o mirrors)	99"
Interior Height	82" - 89
Awning Size	20'
Fuel (gal)	40R/28
LPG (lbs)	68.2
Fresh/Waste/Grey Water (gal)	72/40/4
Exterior Storage Capacity (cu. ft.)	27








AFTER BURNER HD-MAX™



COLD FUSION HD-MAX™











METALLIC

OLYMPIC CHERRY VINTAGE MAPLE



CHILI PEPPER

CLASS A

EXTERIOR & AUTOMOTIVE

- Ford Chassis 6.8L Triton V-10 Engine with 5 Speed TorqueShift® Automatic Transmission with Overdrive
- Fiberglass Front Cap
- 5,000-lb Trailer Hitch with 7-way Round Connector
- Automatic Leveling Jacks with Touch Pad Controls
- Full Body Paint Packages with Gel-Coat Sidewalls
- Roto-Cast Storage Compartments
- Electric Patio Awning
- Rear Spot Lights
- Outside Shower
- Remote Fuel Filling Station with Pump and Nozzle
- Black Frameless Windows
- Drop Down Ramp Door with Spring Assist & Patio Railing
- · Air Ventilation Sidewall Vents in Garage
- Premium AM/FM Radio with In-Dash CD Player
- LCD Back-up Monitor with Camera
- Heated/Remote Exterior Mirrors with Integrated Side View Cameras
- Electric Day & Night Roller Shade for Windshield
- Reclining Swivel Leatherette Captain's Chairs
- Full Length Rear Mud Flap

INTERIOR, KITCHEN & BATH

- · Residential Linoleum Throughout
- Tread Plate Non-Slip Flooring in Garage
- Tie Down Rings in Garage
- Ceiling Ducted Air Conditioning System in the Living Areas and Loft
- LED Ceiling Lights
- Leatherette Sofa/Air Bed (37LS)
- Leatherette Sofa/Air Bed in Main Floor Bed (37MD)
- Manual Roller Day & Night Shades in Living Area
- 12-volt Attic Fan in Garage
- 8 cuft Double Door Refrigerator
- Recessed 3-Burner High-Output Gas Cooktop with Oven
- Residential 30" Over-the-Range Microwave Oven
- 12-volt Attic Fan in Kitchen
- Solid Surface Countertop and Sink Covers
- Large Double Bowl Sink with Single Lever Kitchen Faucet & Sprayer
- Queen Size Bed in Loft (37LS)
- Full Size Bed in Loft (37MD)
- Shower with Glass Shower Door
- 12-volt Attic Fan in Bathroom

INTERIOR. KITCHEN & BATH OPTIONS

- Two Opposing Leatherette Jack-Knife Sofas in the Garage Area
- · Electric Overhead Hide-Away Bunk

MULTIMEDIA

- 40" Television in Living Area (37LS)
- 32" Television in Living Area (37MD)
- 19" Television in Loft
- 29" Television in Main Bedroom (37MD)
- 19" Television in Garage
- Exterior Entertainment Center with 32" Television
- Video Package (DVD Player & Control Center)
- Sound System with Exterior Remote in Garage

ELECTRICAL & PLUMBING

- Onan RV QG 5500 Gas Generator w/50-amp Service
- Dual 13,500 BTU Ducted Low Profile Air Conditioners
- 5,000 BTU Air Conditioning System in Garage
- 34,000 BTU Electronic Ignition Furnace
- Dual Auxiliary House Batteries
- 600-watt Inverter
- 6-gallon Gas/Electric Water Heater
- Enclosed Heated Potable & Holding Tanks
- Black Water Tank Flush
- Washer/Dryer Prep in Garage (37LS Only)

CLASS C

EXTERIOR & AUTOMOTIVE

- Ford Chassis 6.7L Power Stroke® V-8
 Turbo Diesel with Torq Shift® 6-Speed
 SelectShift® Automatic Transmission
- Fiberglass Front Cap

STANDARD & OPTION

- 10,000-lb Trailer Hitch with 7-way Round Connector
- HD-Max Exterior with Graphics Package
- Automatic Leveling Jacks with Touch Pad Controls
- Roto-Cast Storage Compartments
- Electric Patio Awning
- Drop Down Ramp Door with Spring Assist, Patio Railing & Manual Patio Awning
- Rear Spot Lights
- Outside Shower
- Drop Down Ramp Door with Spring Assist
- · Air Ventilation Sidewall Vents in Garage
- Touchscreen Dash Radio with DVD/ CD Player & Back-up Monitor
- Heated/Remote Exterior Mirrors
- Side View Camera System
- · Reclining Swivel Leatherette Captain's Chairs
- Wheel Liners

EXTERIOR & AUTOMOTIVE OPTIONS

• Full Body Paint Packages with Gel-Coat Sidewalls

INTERIOR. KITCHEN & BATH

- Residential Linoleum Throughout
- Tread Plate Non-Slip Flooring in Garage
- Tie Down Rings in Garage
- LED Ceiling Lights
- Leatherette Hide-A-Bed Sofa with Air Mattress
- Manual Roller Day & Night Shades in Living Area
- 10 cuft Double Door Refrigerator • 3-Burner High-Output Gas Cooktop with Oven
- 30" Over-the-Range Microwave Oven
- Shower with Glass Shower Door

INTERIOR, KITCHEN & BATH OPTIONS

- Two Opposing Leatherette Jack-Knife Sofas in the Garage Area
- · Single Child Safety Tether in Booth Dinette
- Dual Child Safety Tethers in Booth Dinette
- 12-volt Attic Fan in Cab Over
- 12-volt Attic Fan in Kitchen

MULTIMEDIA

- 32" Television with DVD Player in Cab Over
- 19" Television in Garage
- Exterior Entertainment Center with 32" Television
- Satellite & Cable TV Prep
- Coach Radio System in Garage

- ELECTRICAL & PLUMBING
 Onan RV QG 5500 Gas Generator w/50-amp Service
- Dual 13,500 BTU Low Profile Air Conditioners
- 30,000 BTU Electronic Ignition Furnace
- Dual Auxiliary House Batteries
- 600-watt Inverter
- 6-gallon Gas/Electric Water Heater
- Enclosed Heated Potable & Holding Tanks
- Black Water Tank Flush

ELECTRICAL & PLUMBING OPTIONS• Onan RV QD 6000 Diesel Generator

IMPORTANT - PLEASE READ: Information published within this brochure reflects product design, fabrication, material, components and specifications at the date of printing. If your vehicle was manufactured before this brochure was published this information may not be accurate because vehicles assembled before the brochure was published may not have the same design, fabrication, materials, components and specification as represented in the brochure. If your vehicle was manufactured after this sales brochure was published the representations may not be accurate because, for product improvement reasons, we reserve the unilateral right, at any time, without prior notice, to make changes in product design, material, components and specifications. The date the brochure was published (i.e. "Julian date") is set forth on the last page of the brochure. IF CERTAIN INFORMATION PUBLISHED WITHIN THIS BROCHURE IS SIGNIFICANT TO YOUR PURCHASING DECISION, PLEASE CONSULT WITH YOUR SELLING DEALERSHIP TO CONFIRM THAT THE INFORMATION IS ACCURATE WITH RESPECT TO THE VEHICLE YOU ARE CONSIDERING PURCHASING. Photographs in the brochure may depict optional equipment or may only be available in certain floor plans. We reserve the right to make changes in prices and models and to discontinue models without notice or obligation. Components, appliances and the chassis may have been manufactured in a calendar year before the vehicle's designated model year. All capacities are approximate. The actual length of the vehicle may differ from that indicated in the brochure due to variances in the manufacturing processes and/or installed components. All dry weights are based on standard model features and do not include optional features or equipment. Components, appliances and features may differ to conform to local codes. Due to EPA environmental restrictions, engine power and torque ratings may change during any model year. The Thor Motor Coach logo and its design are registered trademarks. Other products and company names are trademarks and/or registered trademarks of their respective manufacturer. While the color of the motorhome's exterior and the interior fabrics depicted in this brochure are fair and reasonable depictions, the colors depicted may not be exact match of the actual colors because of variances in photo processing and printing. Component part and appliance manufacturers issue limited warranties covering portions of the vehicle not covered under the limited warranty we issue. To learn specific details regarding warranty coverage please consult your selling dealership or review the warranty packet inside the vehicle.



YOUR LOCAL TMC DEALER:



RVIA

Go RVing.