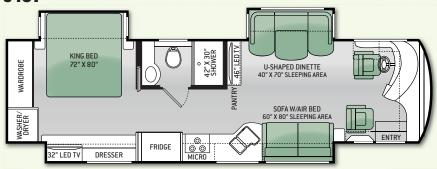
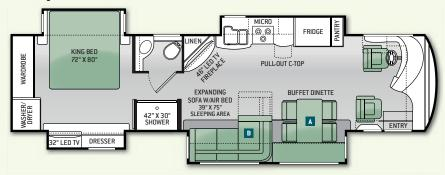
# **34ST**



# **36MQ**





OPTIONAL DREAM DINETTE 36" X 62" SLEEPING AREA



OPTIONAL SOFA W/AIR BED 60" X 80" SLEEPING AREA



DUAL EURO RECLINERS

<sup>\*</sup>EXTERIOR TV NOT AVAILABLE ON 36MQ WHEN DREAM DINETTE IS OPTIONED



**MIRAGE FULL BODY PAINT** 



**OLYMPUS FULL BODY PAINT** 

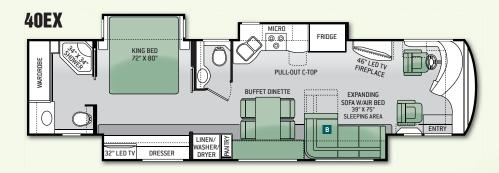


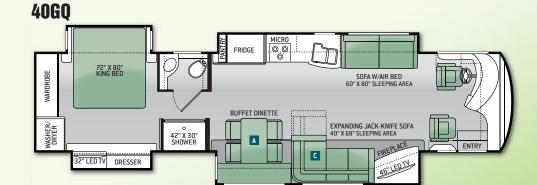
**PALISADE FULL BODY PAINT** 



**VERONA FULL BODY PAINT** 

# TUSCANY





FLOOR PLAN	34ST	36MQ	40EX	40GQ
Chassis	Freightliner XC	Freightliner XC	Freightliner XC	Freightliner XC
Gross Vehicle (GVWR)	32,400	32,400	32,400	32,400
Gross Combined (GCWR)	42,400	42,400	42,400	42,400
Wheel Base	208"	236"	266"	276"
Exterior Length (w/o ladder)*	35'-4"	37'-8"	40'-2"	41'
Exterior Height (w/AC)	12'-7"	12'-7"	12'-7"	12'-7"
Exterior Width (w/o mirrors)	101"	101"	101"	101"
Interior Height	85"	85"	85"	85"
Awning Size	16'-5"	13'-1"	16'-5"	16'-5"
Diesel Fuel (gal)	100	100	100	100
LPG (lbs)	126	126	126	126
Fresh/Waste/Gray Water (gal)	91 / 51 / 51	91 / 51 / 51	91 / 51 / 51	91 / 51 / 51
Water Heater (gal)	10	10	10	10
Furnace (BTUs)	Dual 20,000	Dual 20,000	20,000 & 25,000	20,000 & 25,000
Exterior Storage Capacity (cu. ft.)	140	185	215	225



# **CONSTRUCTION & EXTERIOR**

- Freightliner® XC Raised Rail Chassis
- . Cummins® ISB-XT Diesel Engine with 360-hp, 800-ft. lb. Torque
- 6-Speed Allison Automatic Transmission
- · Air-Ride Suspension
- . Front Axle with Air Disc Brakes and 55° Wheel Cut
- Exhaust Brake
- · Under-Hood Light
- · Dual Fuel Fills
- One-Piece Fiberglass Front & Rear Caps
- Invisible Bra
- · One-Piece Tinted Windshield
- · Full Body Paint Package with Gel-Coat Sidewalls
- · Automatic Leveling Jacks with Touch Pad Controls
- Side-Hinged Locking Compartment Doors with Electronic Locks
- · Full Basement Pass-Through Storage
- · Easy Slide Storage Tray
- Power Entry Door & Patio Awnings with Integrated LED Lighting
- Slideout Topper Awnings
- · Frameless Dual Pane Windows
- · Roof Ladder
- · Fog Lights
- Outside Shower

# **AUTOMOTIVE & COCKPIT**

- Touchscreen Dash Radio with CD Player & Back-Up Monitor
- · Chrome Heated/Power Mirrors with Integrated Side View Camera System
- · Leatherette Reclining/Swivel Captain's Chairs with 6-Way Power Adjustment
- Driver & Passenger Overhead Storage Cabinetry
- · Cruise Control
- · Dash Fans
- Air Horn
- Electric Windshield Solar & Privacy Shade
- Manual Side Solar & Privacy Shades

#### Electric Step Cover

- 10.000-lb. Trailer Hitch
- 22.5" Radial Tires with Aluminum Wheels

#### INTERIOR

- · Porcelain Tile Throughout
- · Hardwood Raised Panel Cabinetry
- . LED Ceiling Lights
- . Solar & Privacy Shades in Living Area
- Fireplace (36MQ, 40EX & 40GQ)
- Leatherette Sofa with Air Bed (34ST & 40GQ)
- Leatherette Expanding Sofa with Air Bed (36MQ & 40EX)
- Leatherette Expanding Jack-knife Sofa (40GQ)
- U-Shaped Dinette (34ST Only)
- Buffet Dinette with Four (4) Chairs (36MQ, 40EX & 40GQ)

# **INTERIOR OPTIONS**

- Leatherette Sofa with Air Bed (36MQ & 40EX)
- Dual Euro Recliners with End Table (40GQ Only)
- Dream Dinette Booth (36MQ\* & 40GQ Only)

#### KITCHEN

- · Stainless Steel Residential Refrigerator with In-Door Ice & Water Dispenser
- 3-Burner Gas Cooktop
- 1.8 cu. ft. Stainless Steel Over-the-Range Convection Microwave Oven
- Solid Surface Kitchen Countertop, Range Cover and Sink Covers
- . Single Lever Faucet with Sprayer & Water Filter
- · Tile Kitchen Backsplash
- · Mini Blind at Kitchen Window
- Power Vent

# **BEDROOM & BATHROOM**

- King Size Denver Mattress™
- · Bedspread with Throw Pillows
- Porcelain Toilet
- · Oversized Shower with Glass Door
- · Power Vent in Bathroom

# **ENTERTAINMENT**

- . Entertainment Center with 46" LED HDTV. Blu-Ray/DVD Player & Surround Sound in Living Area
- 32" LED HDTV in Bedroom
- · Cable TV, Satellite & HDMI Video Ready

# **ENTERTAINMENT OPTIONS**

- · 32" LED HDTV in Cockpit Overhead
- Exterior 32" LED HDTV\*
- Winegard™ Traveler HD Satellite

#### **ELECTRICAL & PLUMBING**

- Cummins Onan™ RV QD 8000 Diesel Generator
- · Automatic Generator Start
- · 50-amp Shoreline Power Cord
- 2000-watt Inverter /100-amp Converter
- Dual 15,000 BTU Low-Profile Ducted Air Conditioners with Heat Pumps
- Dual 20,000 BTU Ducted Electronic Ignition Furnace (34ST & 36MQ)
- [1] 20,000 & [1] 25,000 BTU Ducted Electronic Ignition Furnace (40EX & 40GQ)
- · Energy Management System
- · Emergency Start Switch
- Four (4) Auxiliary House Batteries
- · Battery Disconnect Switch
- Exterior GFCI Recept
- · 10-gallon DSI Gas/Electric Water Heater
- · Enclosed Heated Potable & Holding Tanks
- E-Z Flow Water Panel with Whole-House Water Filtration
- · Black Water Tank Flush
- · Systems Control Center
- · Stackable Washer & Dryer
- · Central Vacuum System

\*EXTERIOR TV NOT AVAILABLE ON 36MQ WHEN DREAM DINETTE IS OPTIONED










IMPORTANT - PLEASE READ: This brochure reflects product design,

fabrication, material, components and specifications at the date of printing, which date is disclosed on the last page. PLEASE VISIT US ONLINE AT THORMOTORCOACH.COM OR CONSULT WITH YOUR SELLING DEALERSHIP FOR THE LATEST IN STANDARDS, OPTIONS, SPECIFICATION AND TECHNICAL INFORMATION. Photographs in the brochure may depict optional equipment or may only be available in certain floor plans. Components, appliances

and the chassis may have been manufactured in a calendar year before the vehicle's designated model year. All capacities are approximate. The actual length of the vehicle may differ from that indicated in the







YOUR LOCAL TMC DEALER:





P.O. Box 1486, Elkhart, Indiana 46515 Sales Department: 800.860.5658 • Customer Service: 877.855.2867

TUSCANYRV.COM/XTE

