# WHY BUY A TIFFIN MOTORHOME?

### The Best Limited Warranty in the Business

# **10**-YEAR UNITIZED CONSTRUCTION WARRANTY

THE STRUCTURAL INTEGRITY OF THE ENTIRE COACH IS GUARANTEED FOR THE NEXT 10 YEARS. THIS INCLUDES WALL SEPARATION AND INNER FRAME WEAKNESS.

### **5**-YEAR "HYDRA-VAC" LAMINATION WARRANTY

WE GUARANTEE AGAINST ALL EXTERIOR FIBERGLASS DELAMINATION OR WALL SEPARATION.

We can make these guarantees, and no one else can come close to them, because we take the extra steps and make the extra investment in the building methods and materials that support these extraordinary guarantees. It's not the cheapest way to build motorhomes, but it is the best way. It's the Tiffin way.

## Service After the Sale

The feeling of freedom, of being able to go anywhere you want, is something that can't really be put into words. It's kind of like the feeling you get when buying a Tiffin. It's a freedom, too. A kind of confidence and peace of mind that you just can't get from other manufacturers. We not only stand behind every coach we sell, but we stand behind every customer as well. Because we don't want anything to detract from your unique experiences exploring the world in a Tiffin. So when you slide behind the wheel of one of our motorhomes, just look over your shoulder. There's an entire company riding right there behind you—every mile of the way.



DEALER:

ffinmotorhomes.com



# ALLEGRO BAY









Sitting atop a STURDY CHASSIS, the cockpit features easy-to-reach controls for added convenience and safety, while the larger windshield affords the driver a much more EXPANSIVE VIEW OF THE ROAD. A driver's side door is standard, and the Flexsteel captain's chairs can be unlocked and swiveled around to add extra seating to the already SPACIOUS LIVING ROOM, where the standard FLAT SCREEN OVERHEAD TV and the home theatre surround sound system offer a fantastic entertainment package.



The ROOMY LIVING AREA gives you and your guests plenty of space to move around, but the cabinet storage is what many people appreciate the most. Our CABINETS have SOLID HARDWOOD doors that far outnumber those offered by the competition.

The nickel-plated accents of the lamps and faucets add a touch of ELEGANCE, and the standard convection microwave and STAINLESS STEEL REFRIGERATOR are perfect for preparing any type of meal.

# ALLEGRO BAY BEDROOM



The bedroom features a detailed, mirrored headboard flanked by windows that allow for a SOOTHING CROSS VENTILATION. Independently controlled overhead READING LAMPS provide more than ample lighting, and the FLAT SCREEN TELEVISION produces a large, clear picture.

Like the rest of the coach, the bedroom has OPTIMUM STORAGE SPACE that includes a LARGE WARDROBE with a mirrored front that gives the room a more SPACIOUS FEEL.

# ALLEGRO BAY BATHROOM



PALM BEACH





Bedroom

Sofa

SEAFOAM





Bedroom

Bedroom Accent

MOCHA



Bedroom Accent



Sofa

Bedroom

Sofa

On some models, an open vanity joins the bathroom and bedroom giving both spaces ADDED ROOMINESS while not sacrificing privacy. The bath has nickel-plated accents and, like our frames and cabinets, all fiberglass parts are manufactured locally, helping to ensure the most stringent quality control.

# ALLEGRO BAY FABRICS & CABINETS





Living Area Accent



Natural Maple



0ak



Walnut



Carpet





Living Area Accent

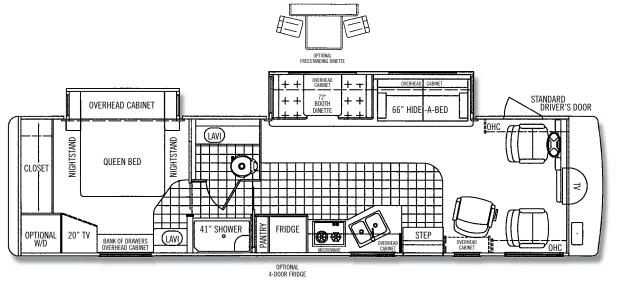
# ALLEGRO BAY EXTERIOR PAINT COLORS

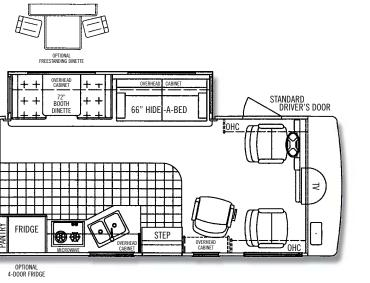


FIRE RED PARTIAL BODY



FIRE RED FULL BODY\*



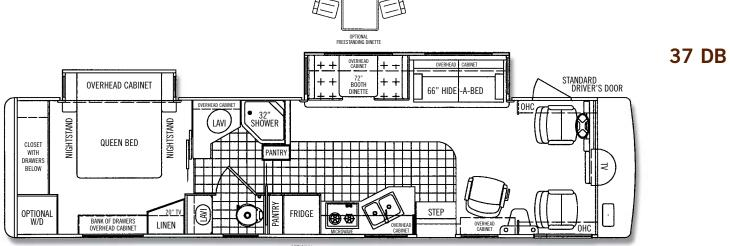




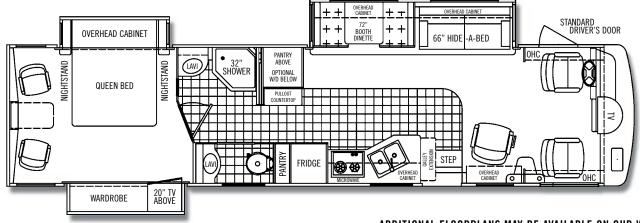
**REGAL BLUE** PARTIAL BODY



**REGAL BLUE** FULL BODY\*



OPTIONAL 4-DOOR FRIDGE





SILVER SAND PARTIAL BODY



SILVER SAND FULL BODY\*

# ALLEGRO BAY FLOORPLANS '05

34 XB



ADDITIONAL FLOORPLANS MAY BE AVAILABLE ON OUR WEBSITE. www.tiffinmotorhomes.com

# ALLEGRO BAY SPECIFICATIONS

#### AUTOMOTIVE

STANDARD EQUIPMENT ON	ALL MODELS:						
<ul> <li>Emergency Start</li> </ul>	Cruise Control						
WORKHORSE CHASSIS	MODEL 34 XB	37 DB	38 TDB	FORD CHASSIS	MODEL	34 XB	37 DB
Engine – 340 HP	8.1 L V8	8.1 L V8	8.1 L V8	Engine – 310 HP		6.8L Triton V10	6.8L Triton V10
Torque (LbFt. Max. Net)	455 @ 3200	455 @ 3200	455 @ 3200	Torque (LbFt. Max. N	Net)	425 @ 3250	425 @ 3250
GVWR	22,000	22,000	24,000	GVWR		22,000	22,000
GAWR – Front	8,000	8,000	9,000	GAWR – Front		7,500	7,500
GAWR – Rear	14,500	14,500	15,500	GAWR – Rear		14,500	14,500
GCWR	26,000	26,000	30,000	GCWR		26,000	26,000
UVW	18,320	18,650	TBD	UVW		18,120	18,450
Wheel Base	228	246	TBD	Wheel Base		228	246
Tire Size	235/80R 22.5	235/80R 22.5	235/80R 22.5	Tire Size		245/70R 22.5	245/70R 22.5
Fuel Tank (Gallons)	75	75	75	Fuel Tank (Gallons)		75	75
Alternator Amps	130	130	130	Alternator Amps		130	130
<ul> <li>Front &amp; Rear Leaf Suspension</li> </ul>	วท			• Tapered, Multi Leaf	Suspension		
Allison 1000 Series Automat	tic 5-Speed w/ Electric Con	trol		Electronically Contro	lled 4-Speed A	utomatic w/ Overdrive	
OVERALL		MODEL	34 XB	37 DB	38	TDB	
Overall Length – Approximatel	ly		34' 11"	37' 3"	Т	BD	
Overall Height with Roof Air (I	Maximum)		12' 4"	12' 4"	12	2' 4"	
Interior Height			80"	80"	8	30"	
Overall Width			101"	101"	1	01"	

Interior Height	80"	80"	80"	
Overall Width	101"	101"	101"	
Interior Width	96"	96"	96"	
Fresh Water (Gallons)	84	84	84	
Black Water (Gallons)	45	45	45	
Grey Water (Gallons)	45	52	TBD	
LPG Tank (Gallons; can only be filled to 80% capacity)	31.3	31.3	31.3	
Minimum Garage Height	13'	13'	13'	

#### STRUCTURAL

STANDARD	EQUIPMENT	ON ALL	MODELS:
----------	-----------	--------	---------

• Laminated Floor, Sidewall & Roof Steel / Aluminum Reinforced Structure

#### EXTERIOR

<ul> <li>Fiberglass Front &amp; Rear Cap</li> </ul>	<ul> <li>1/4" Single Pane Windows</li> </ul>	<ul> <li>50 Amp Service</li> </ul>	TV Antenna
<ul> <li>Large Tinted Windshield</li> </ul>	Exterior Patio Light	<ul> <li>Park Telephone Ready</li> </ul>	CB Antenna
• Leveling Jacks	<ul> <li>Slideout Awning(s)</li> </ul>	Cable Ready TV	• Power Fantastic Roof Vent with 3-Speed Fa
7.0 Onan Generator	Wheel Liners	<ul> <li>Black Holding Tank Flush</li> </ul>	<ul> <li>2 – 13,500 BTU High Profile Roof A/C</li> </ul>
<ul> <li>Single Motor Intermittent Wiper</li> </ul>	<ul> <li>Exterior Storage Doors with Gas Shocks</li> </ul>	Exterior Rinse Hose/Shower	Roof Ladder
Heated Power Mirrors with Remote Adjustment	Single Handle, Lockable Storage Door Latches	<ul> <li>110v Exterior Receptacle</li> </ul>	<ul> <li>Backup Camera and Monitor</li> </ul>
Gel-Coat Fiberglass Exterior	<ul> <li>Ridged Long-Life Storage Boxes</li> </ul>	110v/12v Converter (55 Amp)	Water Filter
Painted Exterior Graphics	<ul> <li>Luggage Compartment Lights</li> </ul>	Undercoating	<ul> <li>10 Gallon Gas/Electric Water Heater</li> </ul>
• Entrance Door with Screen Door and Deadbolt	Heated Water and Holding-Tank Compartments	• Driver's Door with Power Window	
Triple Electric Step	<ul> <li>Two 6v Auxiliary Batteries</li> </ul>	<ul> <li>Domed Fiberglass Roof</li> </ul>	

MODEL	34 XB	37 DB	38 TDB	
Dual Pane Windows (Does not include entrance door)	0	0	0	
Automatic Patio Awning (Required with full body paint option)	0	0	0	
Slideout Rooms	2	2	3	
Semi-Automatic Satellite Dish	0	0	0	
Cell Phone Antenna	0	0	0	
2 - 15,000 BTU High Profile Roof A/C with Heat Pump	0	0	0	
Full Body Paint	0	0	0	
TruCenter Steering System	0	0	0	
Chrome Mirrors	0	0	0	

#### DRIVER'S COMPARTMENT

STANDARD EQUIPMENT ON ALL MODELS: Entry Floor Light Snack / Beverage Tray • Single CD Player AM / FM Stereo 12v Dash Receptacle

 Tilt Steering Wheel Dual Dash Fans Windshield Privacy Curtain Large Flat-Screen Color TV (Front)  VCR • Fire Extinguisher Driver's Door 110v Receptacle

 Phone / Modem receptacle • Non-powered Cloth Passenger & Driver Seats (Flexsteel) Step Switch & 12v Disconnect Switch

#### DRIVER'S COMPARTMENT cont'd MODEL

Power Cloth Driver Seat (Flexsteel)
Powered Ultra Leather Passenger / Driver Seat (Flexsteel)
Cloth Versa-Flex Automatic Sofa
Power Sun Visors

Inverter for Front TV

#### LIVING AREA / DINETTE

STANDARD EQUIPMENT ON ALL MODELS:					
Cloth Recliner (Flexsteel)     Cloth Hide-A-Bed (Flexsteel)		Booth Dinette     Carbon Mono		kide Detector	
	MODEL	34 XB	37 DB	38 TDB	
Ultra Leather Recliner (Flexsteel)		0	0	0	
Ultra Leather Hide-A-Bed (Flexsteel)		0	0	0	
Free Standing Dinette with Storage		0	0	0	
Cloth Magic Bed		0	0	0	

#### KITCHEN

#### STANDARD EQUIPMENT ON ALL MODELS: • Double Bowl Kitchen Sink (Stainless Steel) Solid Surface Sink Covers Single Lever Sink Faucet with Pullout -2-Burner Cook Top

### MODEL

3-Burner Cooktop with Oven 12 Cu. Ft. 4-Door Refrigerator (Stainless Steel)

10 Cu. Ft. Refrigerator with Ice Maker (Stainless Steel)

#### BATH

dicine Cabinet	cine Cabinet		<ul> <li>Single Lever Faucet</li> </ul>	
Skylight in Shower	Glass Shower Door	Solid Surface Sink		Water Pump Switch
	MODEL	34 XB	37 DB	38 TDB
nity Light		NA	S	S
1" Fiberglass Shower Surround		S	NA	NA
2" Corner Fiberglass Shower		NA	S	S
BEDROOM				
EDROOM				
TANDARD EQUIPMENT ON ALL M	ODELS: • Flat Screen Color TV in Bedroom	• Nightstands with 1	10v Receptacles	Solid Wood Vanity with Storage
TANDARD EQUIPMENT ON ALL M Bed Comforter with Throw Pillows		• Nightstands with 1	10v Receptacles	Solid Wood Vanity with Storage
TANDARD EQUIPMENT ON ALL M Bed Comforter with Throw Pillows	• Flat Screen Color TV in Bedroom	Nightstands with 1 <b>34 XB</b>	10v Receptacles 37 DB	Solid Wood Vanity with Storage     38 TDB
SEDROOM TANDARD EQUIPMENT ON ALL M Bed Comforter with Throw Pillows Inner Spring Queen Mattress M/FM/CD Stereo	Flat Screen Color TV in Bedroom     LPG Leak Detector	-		
TANDARD EQUIPMENT ON ALL M Bed Comforter with Throw Pillows Inner Spring Queen Mattress	Flat Screen Color TV in Bedroom     LPG Leak Detector	34 XB	37 DB	38 TDB
IANDARD EQUIPMENT ON ALL M Bed Comforter with Throw Pillows nner Spring Queen Mattress	Flat Screen Color TV in Bedroom     LPG Leak Detector	34 XB	37 DB	38 TDB

<ul> <li>Vinyl Tile Flooring in Kitchen, Bath</li> </ul>
<ul> <li>Wall-to-Wall Carpeting in Bedroom</li> </ul>
<ul> <li>Scotchgard<sup>®</sup> Treated Carpet and Fa</li> </ul>
MODEL

Walnut Cabinetry (Simulated)
Washer / Dryer
Washer / Dryer Ready with Cabinet
Central Vacuum Cleaner
One 30,000 and One 20,000 Ducted Furnace
Two 30,000 Ducted Furnaces

# **'**05

37 DB	38 TDB	
0	0	
0	0	
0	0	
0	0	
0	0	
	37 DB 0 0 0 0 0	37 DB         38 TDB           0         0           0         0           0         0           0         0           0         0           0         0           0         0           0         0

el)	Convection Microwave (Stainless St	eel) • Solid Wood Kitchen Table
	<ul> <li>8 Cu. Ft. Refrigerator (Stainless Ste</li> </ul>	• Solid Surface Counter Tops
34 XB	37 DB	38 TDB

34 AD	37 DB	30 100	
0	0	0	
0	0	0	
0	0	0	

th & Entrance Landing m & Driver's Compartment Fabrics

Day/Night Pleated Shades

- Tank Level Monitor System
- Home Theatre Surround Sound System
- 34 XB 37 DB 38 TDB 0 0 0 0 0 0 0 0 0 0 0 0 0 0 0 NA NA S NA S S

Smoke Detector