



# LIFE IS ABOUT TO GET A LOT MORE EXCITING.

With your Fiesta LX ready and waiting for adventure, the possibilities for fun are endless. Just grab your family, friends and gear – there's space for everybody and just about everything in this roomy coach.

And you'll go in style, because Fiesta LX is Class A all the way. In fact, it offers many upscale features usually found in coaches that sell for thousands more. Just discovering all its bells and whistles could take up a long weekend!

# Quality



There's no cutting corners. Skilled craftsmen build every Fleetwood RV for maximum durability and longevity.



**The Driver's Cockpit** is ergonomically designed, with a tilting steering wheel and controls within easy reach. An AM/FM stereo radio with CD player discourages endless rounds of "100 bottles of beer on the wall."



The Entertainment Center features a big 24" flat panel TV, so everybody can watch those embarrassing old home movies you brought. A Samsung® 23" LCD HDTV is optional.





FIFSTA IX



Fiesta LX 34N shown in Cabernet interior décor with Windsor Birch wood cabinetry.

# **Family-Friendly Design**

There's lots of room inside for the whole gang to relax, a private bedroom suite for mom and dad, and a ton of storage outside.

#### **More for Your Money**

Owning a Fiesta LX is a sure sign of a smart shopper with an eye for value. Competitors simply can't match its features and quality for the price.

## **Comfy and Convenient**

Each floor plan is carefully designed for smooth flow, and the furniture is comfortable and highly durable.

# **Built-In Safety Features**


Dozens of safety features are built into Fiesta LX to provide peace of mind and protect your most precious cargo – your family.

# **High-Quality Construction**

We take great pride in our careful construction techniques, and the high quality of Fiesta LX shows in every detail.

## **Fleetwood Reputation**

With over 55 years in business, Fleetwood's reputation is second to none. We offer one of the most comprehensive warranties in the industry.



# IT'S LIKE CAMPING IN A CASTLE.

Camp with all the comfort and conveniences of home in Fiesta LX. For example, you'll be warm and toasty thanks to baseboard-mounted heat registers and padded wall-to-wall carpeting. The galley puts your appliances within easy reach so it's convenient to make meals on the go. And to give you more countertop space, a folding countertop extension flips up when you need it (select models). So whether you're into camping or tailgating, ATVs or jet skis, Fiesta LX is a comfortable home base.

# Trust



More people trust Fleetwood. After all, we've spent over 50 years perfecting RVs, earning the loyalty of generations of RVers.





The Refrigerator and Pantry store enough food for a hungry family. The Dometic® refrigerator and freezer hold 8 cu. feet of cold food and beverages, hidden behind raised panel doors. The big pantry is sure to be snack central.



**The Large Dinette** seats four comfortably so you'll have no elbow wars at mealtime. It's a great spot for a rousing board game after dinner, and then it can quickly convert into a convenient bed.



**The Overhead Galley Storage** is deep enough to store full-sized plates, unlike many competitors. The shelves are adjustable, and lined so your dishes won't shake, rattle and roll.



**The Under-Sink Storage** offers extra storage because we've designed the plumbing to take up minimal space, unlike many competitors. It's a great place to keep all your cleaning supplies in case your teenager wants to earn some allowance money. Or not.



**The Pots and Pans Drawer** is designed to hold tall and large cookware. Go ahead, make a big pot of chili for the potluck dinner.



**The Galley** helps you whip up meals fast, with a cooktop and convection microwave oven (optional). Cleaning up is a snap too. You can turn on the single-lever faucet with one hand, and the sprayer is handy for rinsing dishes. The double-bowl sink is deep to give them a nice sudsy bath.

# Passion




We're truly passionate about the RV lifestyle. Fleetwood was founded by RV enthusiasts, and that tradition continues today.



**The Bedroom Suite** lets you rest your weary bones after a long day on the ATV – or the lawn chair. The queen-size bed faces the vanity, with an optional 20" flat screen TV or Samsung® 19" LCD HDTV overhead.

# AT NIGHT, IT'S NICE TO SHUT THE DOOR ON NATURE.

It's pleasant to hear the crickets chirping and owls hooting — when they're safely outside your cozy Fiesta LX. And with its sound-dampening ceiling, you may not even hear them. It's just one small example of the attention to detail, quality of engineering and smart construction that goes into our motor homes. You can sleep better knowing we test them for miles upon miles to ensure long wear. Sweet dreams — on the high-quality innerspring mattress.



**The Bathroom** is clean, deluxe, and all yours. The roomy shower is perfect for washing that campfire smoke out of your hair with a hand-held showerhead, and the kids will love splashing in the bathtub (34N model only). The medicine cabinet above the sink holds enough grooming supplies for teenage girls. That's saying a lot.

**Bunk Beds** (optional on 34N model only) are beloved by kids and teenagers alike. Each bunkmate can have their own optional flip-down TV screen with inputs for their portable DVD or video game players. Wireless headphones are included. If there's just one camper, use one bunk to store extra gear, with hanging nets to keep it secure.





# YOUR PERSONAL FIESTA LX.

Put a personal stamp on your coach by mixing and matching the décor options you like best. First, choose the fabric palette, next select your wood finish, and then pick the exterior color. You've just decorated your Fiesta LX.

Driver & Front Passenger Seats,


Sofa (optional)

Ultraleather™

Driver & Front Passenger Seats,

#### Lake

Living/Dining Room



Cushions

Bedroom



Bedspread & Headboard

Headboard & Pillow Shams

#### Pebble Beach

Living/Dining Room



Sofa

Dinette Cushions

Bedroom

Ultraleather™ Driver & Front Passenger Seats, Sofa (optional)



Bedspread & Headboard

Headboard & Pillow Shams

# Cabernet

Living/Dining Room



Dinette Cushions

Bedroom



Sofa

Bedspread & Headboard

Headboard & Pillow Shams

# WOOD FINISHES



Plantation Cherry



Windsor Birch

# FULL-BODY PAINT AT NO EXTRA PRICE.

Glossy, impressive full-body paint is typically an expensive option, or featured on motor coaches in the six-figure range. Yet Fiesta LX offers full-body paint standard, in your choice of three attractive colors. DuPont® paint is applied in a two-stage process for maximum durability and a striking finish.







# **EXTERIOR FEATURES**

- Rear-Mounted Fuel Fill so you can pull into any space at the gas pump and fill up.
- 2 Patio Awning provides a shady spot for outdoor conversation.

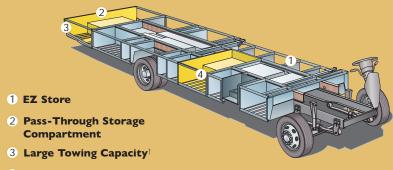


venicle snown in Peddle Beach exterior gra

3 Electronic Holding Tank Level Sensor determines tank levels more accurately. 4.0 KW Onan® MicroQuiet Generator runs quietly but provides plenty of power for dry camping. For even more power, upgrade to the optional 5.5 KW Onan® generator.

# THE POWER PLATFORM® PLUS. BUILT FOR STRENGTH, STABILITY AND PASS-THROUGH STORAGE.

Fleetwood's patented Power Platform® Plus is the envy of our competitors. The ultra-strong chassis provides enormous storage space, lined with molded plastic for easy cleaning and lit to help you see after dark. The holding tanks are positioned in the bottom to enhance balance, and enclosed so they can be heated in cold weather to help prevent freezing.



4 Storage Maximizer

Drawings are for illustrative purposes only to highlight aspects of motor home construction. Actual motor home design depends on model and is subject to change.

†The chassis manufacturer recommends the installation of a supplemental brake control system to activate the brakes on the vehicle or trailer you are towing. Hitch receiver ratings expressed are maximum for the hitch receiver installed and may require the purchase of additional equipment that is dependent on the weight of the towed load. Consult with hitch receiver manufacturer for further information.

# STOW, STOW, STOW YOUR STUFF.

Fiesta LX comes with three huge outside storage compartments, because families usually carry a lot of stuff.



**Pass-Through Storage** is the place for dog crates, skis, and any other oversized items. And you can access them from either side of the motor home (except 31M model).



**EZ Store** offers an extremely long storage space for fishing poles or a ladder. And it moves with the slide-out so you don't have to stoop under the rig.



**Storage Maximizer** is ideal for longer items like paddles, water skis and golf clubs. Easy access makes it, well, easy.

# PEACE OF MIND INCLUDED, STANDARD.

Fleetwood engineers have built dozens of safety features into Fiesta LX to keep your family safe. Of course, we've included 3-point seat belts for the driver and passenger, safety-belted seating locations inside for other passengers, and a child seat safety tether (depending on model). A few other notable safety features include hydraulic powered disc brakes and ABS on all four wheels, and leveling jacks that automatically retract if the drive gear is engaged.

# Safety



You've got precious cargo. So we've engineered dozens of innovative safety features into our motor homes to give you more peace of mind.

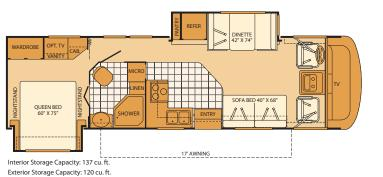


FIESTA LX

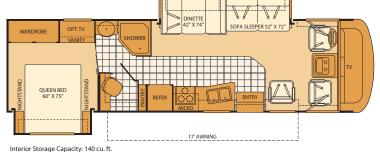




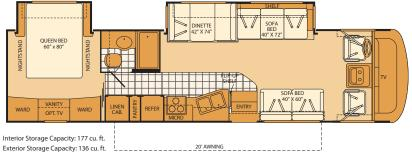
34G



- · Spacious and inviting living room and galley
- Total privacy in the bedroom and huge bathroom thanks to the side-aisle layout



- The space of a much longer coach thanks to the large front slide-out
- Split-bath arrangement allows for maximum dressing flexibility



32K

Exterior Storage Capacity: 123 cu. ft.

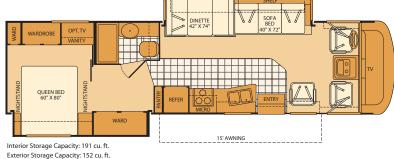
- Luxurious facing sofas for that residential feeling
  - Large wardrobes, linen cabinet, and pantry creates creates excellent storage flexibility

# Service



Help is nearby. When you need an upgrade or repair, you'll find facilities all across North America and more than 1,000 dealers ready to assist you.





- Large galley for functional entertaining
- Optional bunk beds create multiple sleeping or storage solutions

Seatbelt configuration may vary depending on options chosen.

## STANDARD FEATURES

#### INTERIOR

#### Throughout

- 12V Deep Cycle House Battery
- 3 Interior Décors
- 34,000 BTU Furnace
- 6 Gallon Quick Recovery Water Heater w/Direct Spark Ignition
- · Battery Disconnect System
- · Automotive A/C Heater Combo
- Complete TuffPEX Plumbing System
- Deluxe Roller Bearing, Full Extension Drawer Guides
- Fiber Ceilings for Superior Sound Dampening
- Full Basement Configuration
- Incandescent Lighting
- · Interior Overhead Storage
- On Demand Water Pump w/Filter
- Systems Monitor Panel 120V/12V AC/DC Converter/Central Electrical Panel w/Charger
- · Wall Mounted Heat Registers
- · Water Heater Bypass

#### **Driver Convenience**

- 3 Point Seat Belts at Driver & Front Passenger Seats
- AM/FM Radio w/CD & Electronic Tuning
- · Auxiliary Start Circuit
- Cruise Control
- Double Swivel Sun Visors w/Map Pockets
- Driver/Front Passenger Captain's Chairs w/Reclining Back/Slide Controls
- Engine Cover Convenience Tray
- · Intermittent Wiper Control
- Radio Switch Main/Auxiliary Power
- · Tilt Steering Wheel

#### Living Room

- · 12V Power Jack
- · 24" Flat Screen TV in Front Overhead
- · Carpet Pad
- Flexsteel® Furniture
- Telephone Jack
- · Video Control Box
- Vinyl Floor Covering in Lavy/Galley

#### Galley

- 3 Burner Cooktop
- 8 cu.ft. Dometic® Refrigerator
- · Coordinated Cabinet Hardware
- · Hardwood Mortise & Tenon Frame Cabinet Doors
- · Large Stainless Steel Double Sink

- · Microwave w/Range Hood & Light
- · Single Lever Faucet
- · Sink Cover/Cutting Board
- · Wood Drawer Construction

#### Bedroom

- Expanded Wardrobe Storage
- Innerspring Mattress
- · Rear TV Receptacle

#### Bathroom

- · Marine Toilet
- · Molded ABS Shower/Tub w/Surround
- · Power Bath Vent
- · Skylight in Tub/Shower
- Vanity Lights

#### Safety/Convenience

- 10 ABC Fire Extinguisher
- · Carbon Monoxide Detector/Alarm
- Propane Detector/Alarm
- Smoke Detector/Alarm
- · Lighted Entry Grab Handle
- · Child Safety Tether
- Multiple Seatbelt Locations

#### **EXTERIOR**

#### Throughout

- 3 Colorway Graphics to Match Décor
- 30 Amp Service
- 4.0 kW Onan® MicroQuiet Generator
- · Amber Porch Light
- · Awning Rail/Drip Molding (Both Sides)
- · Exterior Rear View Mirrors
- DuPont® Full-Body Paint
- Outstanding Exterior Styling
- Patio Awning
- Roof Ladder
- TV Antenna w/Signal Booster

#### Automotive

- Aluminum Wheels (22.5 Wheel Ford®) (All Workhorse™)
- Halogen Headlights w/Polycarbonate Lens
- Spare Tire (31M & 32K Only)
- Trailer Hitch w/7 Pin Electrical Hook-Up<sup>†</sup>
- · Valve Extenders on Rear Wheels
- Stainless Steel Wheel Simulators (19.5 Wheel Ford®)

#### Safety/Convenience

- · Deadbolt Latch on Entry Door
- · Dual Battery Charge Control

- High Mounted Large Taillights
- · Large Entry Assist Handle
- One-Piece Swing-Down Engine Access Door
- · Park Cable Receptacle
- · Patio Receptacle
- · Power Entry Step
- · Slider Windows Throughout
- · Automotive Safety Glass
- · Daytime Running Lights
- Hydraulic 4 Wheel Disk Brakes w/4 Wheel Anti-Lock Brakes

#### **Body Structure**

- Power Platform® Plus Construction
- 27" Radius Entry Door
- 5,000 lb.Towing Capacity†
- Aluminum Interlocking Floor/Wall/Ceiling Framing
- Royal Tuff-Ply Radius Roof w/Ducted A/C & Flat Ceiling
- Two-Piece Fiberglass Front Cap
- Vacu-bond® Walls w/Smooth High Gloss Exterior Tuff-Coat® Fiberglass
- Vacu-bond® Floor and Ceiling
- Windshield Bonded to Fiberglass Front Cap

#### Storage

- Continuous One-Piece Compartment Bulb Seal
- EZ Store Slide-Out System
- Insulated Luggage Doors
- Large, Lighted Pass-Through Exterior Storage Compartment (Select Models)
- Lighted Luggage Compartments
- Rotomolded Polyethylene Luggage Compartments

#### **OPTIONS**

#### INTERIOR - THROUGHOUT

- Sirius Satellite Radio® (6 Month Subscription Included)
- Front 23" LCD HDTV/Rear 19" LCD HDTV

#### Livina Room

- Day/Night Pleated Shades
- Dual Pane Windows
- DVD Player
- Fan-Tastic® Power Roof Vent
- Ultraleather™ Hide-A-Bed
- Ultraleather™ Sofa Bed
- · Wall to Wall Vinyl Flooring

#### Galley

- 3 Burner Range w/Oven
- Convection Microwave Oven

#### Bedroom

- · Rear 20" Flat Screen TV
- Bunk Beds (34N Only)

#### **EXTERIOR - THROUGHOUT**

- · 4 Point Automatic Levelers
- Diamond Shield Clear Front Protective Mask
- Dual 6V Deep Cycle 217 Amp Auxiliary Batteries
- Electronic Climate Control w/Dual A/C w/5.5kW Onan® Generator Upgrade (Recommended for extreme temperatures & high humidity conditions)
- Exterior Wash Unit

#### Safety/Convenience

- Rear Vision Camera
- Remote/Heated Rear View Mirrors

#### **FLEETWOOD ADVANTAGES**

- Power Platform® Plus Construction (Fleetwood Exclusive)
- Pass Through Storage
- DuPont® Full-Body Paint
- Deluxe Roller Bearing, Full Extension Drawer Guides
- 4 Floor Plans from 32' to 35' with Double Slide-Outs

#### **WEIGHTS AND MEASUREMENTS**

FORD® CHASSIS/WORKHORSE™ CHASSIS									
MODELS	31M	32K	34G	34N					
Engine Displacement (Liters)	6.8/8.1	6.8/8.1	6.8/8.1	6.8/8.1					
Wheelbase (Inches)	208"/208"	208"/208"	228"/228"	228"/228"					
GVWR (lbs) <sup>1</sup>	20,500/21,200	20,500/21,200	22,000/21,200	22,000/21,200					
Front GAWR (lbs) <sup>2</sup>	7,000/7,500	7,000/7,500	7,500/7,500	7,500/7,500					
Rear GAWR (lbs) <sup>2</sup>	13,500/14,500	13,500/14,500	14,500/14,500	14,500/14,500					
GCWR (lbs) <sup>3</sup>	25,500/26,000	25,500/26,000	26,000/26,000	26,000/26,000					
Hitch Rating Weight (lbs)†	5,000/5,000	5,000/5,000	5,000/5,000	5,000/5,000					
Tongue Weight (lbs)†	500/500	500/500	500/500	500/500					
Fuel Capacity (gal)	75/75	75/75	75/75	75/75					

С	11			c -
	п	А	 -	Э.

Model: Ford®/Workhorse™

Engine: 6.8L Triton V10/8.1L Vortec™ V8

Torque: 457 lb-ft @ 3250 RPM/455 lb-ft @3200 RPM

Alternator: 130 Amp/145 Amp

Transmission: Ford®, 5-Speed Automatic w/Overdrive

Workhorse™, 6-Speed Automatic w/Overdrive

Horsepower: 362HP/340HP

# **DIMENSIONS & CAPACITIES**

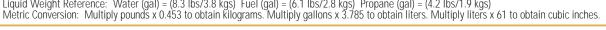
MODELS	31M	32K	34G	34N
Overall Length <sup>4</sup>	32' 7"	33' 7"	35' 7"	35' 7"
Overall Height (with A/C)	12' 0"	12' 0"	12' 5"	12' 5"
Overall Width (maximum) <sup>5, 6</sup>	102"	102"	102"	102"
Interior Height (maximum)	79"	79"	79"	79"
Interior Width (maximum)	96"	96"	96"	96"
Fresh Water Holding Tank (gal)	60	85	85	85
Grey Water Holding Tank (gal)	40	58	58	58
Black Water Holding Tank (gal)	30	42	42	42
Appliance Propane Tank (gal) (WC) <sup>7</sup>	25	25	25	25
Water Heater Tank (gal)	6	6	6	6

# Warranty



Exclusive RV ownercare warranty. See your Fleetwood dealer for details.

Liquid Weight Reference: Water (gal) = (8.3 lbs/3.8 kgs) Fuel (gal) = (6.1 lbs/2.8 kgs) Propane (gal) = (4.2 lbs/1.9 kgs)



- 1. GVWR (Gross Vehicle Weight Rating) is the maximum permissible weight of this fully loaded motor home. The GVWR is equal to or greater than the sum of the (UVW) unloaded vehicle weight plus the (CCC) cargo carrying capacity\*.
- 2. GAWR (Gross Axle Weight Rating) is the maximum permissible loaded weight a specific axle is designed to carry.
- 3. GCWR (Gross Combined Weight Rating) is the value specified by the motor home manufacturer as the maximum allowable loaded weight of this motor home with its towed vehicle. Towing and braking capacities may be different. Refer to Fleetwood and chassis manufacturer's manuals for complete information.
- 4. Length measured from front bumper to rear bumper (excludes accessories).
- 5. Excludes safety equipment and awnings.
- 6. Motor homes feature a body-width over 96" which will restrict your access to certain roads. Before purchasing, you should research any state and/or province road laws which may affect your usage.
- 7. Tank manufacturer's listed water capacity (WC). Actual propane capacity is 80% of water listing as required by the safety code.

The chassis manufacturer recommends the installation of a supplemental brake control system to activate the brakes on the vehicle or trailer you are towing. Hitch receiver ratings expressed are maximum for the hitch receiver installed and may require the purchase of additional equipment that is dependent on the weight of the towed load. Consult with hitch receiver manufacturer for further information.

N/A = not available at time of printing.

\*UVW and CCC are found on the cargo carrying capacity label in each RV.

IMPORTANT— PLEASE READ: Product information, photography and illustrations included in this publication were as accurate as possible at the time of printing. For further product information and changes, please visit our website at www.fleetwoodrv.com or contact your local Fleetwood dealer. Prices, materials, design and specifications are subject to change without notice. All weights, fuel, liquid capacities and dimensions are approximate. Fleetwood has designed its recreational vehicles to provide a variety of uses for its customers. Each vehicle features optimal seating, sleeping, storage and fluid capacities. The user is responsible for selecting the proper combination of loads (i.e. occupants, equipment, fluids, cargo, etc.) to ensure that the vehicle's capacities are not exceeded.



#### **RV OWNERCARE\***

Limited one-year/15,000-mile coach warranty and three-year/50,000-mile structural warranty, whichever occurs first, and it is fully transferable for the first 12 months. RV OWNERCARE is one of the RV industrys most comprehensive programs and includes systems, appliances, components and construction, with no deductible and no service charge. RV OWNERCARE coverage is provided from a company that will be around in the future to service your needs. See your nearest Fleetwood dealer for a full explanation of benefits and restrictions.

#### CONTACT US

To locate a dealer near you, visit our website at www.fleetwoodrv.com or call 1-800-444-4905. We can also be contacted at Fleetwood Customer Relations, P.O. Box 1007, Decatur, IN 46733.

#### FLEETWOOD TRAVELCADE CLUB

As a Fleetwood owner, you're eligible to become a member of the Fleetwood Travelcade Club. It's a perfect way to meet other Fleetwood owners who love to travel across America and share in the RV lifestyle. Call (877) 577-2560, or visit our website at www.fleetwoodrv.com/owners\_clubs to learn more, and join the fun.





YOUR LOCAL FLEETWOOD DEALER IS:

©2007. Fleetwood Enterprises, Inc.
Printed in the USA. Inventory Control Number FILX08B2, 11/07.
Model Year 2008, Second Edition.

#### IMPORTANT—PLEASE READ

Product information, photography and illustrations included in this publication were as accurate as possible at the time of printing. For further product information and changes, please visit our website at www.fleetwoodrv.com or contact your local Fleetwood dealer. Prices, materials, design and specifications are subject to change without notice. All weights, fuel, liquid capacities and dimensions are approximate. Fleetwood has designed its recreational vehicles to provide a variety of uses for customers. Each vehicle features optimal seating, sleeping, storage and fluid capacities. The user is responsible for selecting the proper combination of loads (i.e. occupants, equipment, fluids, cargo, etc.) to ensure that the vehicles capacities are not exceeded.

# WHY FIFFTWOOD?



#### Quality

Theres no cutting corners. Skilled craftsmen build every Fleetwood RV for maximum durability and longevity.



#### Trust

More people trust Fleetwood. After all, we've spent over 50 years perfecting RVs, earning the loyalty of generations of RVers.



#### Passion

We're truly passionate about the RV lifestyle. Fleetwood was founded by RV enthusiasts, and that tradition continues today.



#### Safet

You've got precious cargo. So we've engineered dozens of innovative safety features into our motor homes to give you more peace of mind.



#### Service

Help is nearby. When you need an upgrade or repair, you'll find facilities all across North America and more than 1,100 dealers ready to assist you.



#### Warranty

Exclusive RV ownercare warranty. See your Fleetwood dealer for details.



<sup>\*</sup>For complete info see your Fleetwood dealer.