You know the happy feeling you get when your marshmallow is toasted perfectly? It's like that.

 \gg



ALARTHRAD

TIOGAN

Wide Range of Floor Plans | Home-Like Interiors | High-Quality Construction | Extended Camping | Trustworthy Brand



★ Tioga brings your family closer – with lots of space. ★

We created Tioga for families to relax together. And that starts with our wide range of floor plans, nicely designed so everybody has room to sleep, eat and play Chinese checkers comfortably. The available slide-outs give you even more space to relax. Next, we selected comfy furniture and attractive décor choices so it feels like home, wherever you are. Then we built in smart safety features, like car seat restraints. All so you can spend some nice time with your loved ones.





THE DRIVER'S DASH includes an AM/FM radio with a CD player – perfect for sing-alongs on road trips.





Tioga 31M shown with optional entertainment center in Mocha Java interior décor with Windsor Birch cabinetry.



SAFETY FEATURES provide peace of mind, such as a carbon monoxide detector, smoke detector, propane detector, fire extinguisher, and safety tether for a child's car seat.



FLEXSTEEL® FURNITURE looks great, wears well and carries a lifetime warranty on the frame.



Perfect for cooking up flapjacks – and your next adventure. *

The galley is the heart of your Tioga, so we equipped it with our very best. For example, you'll find rich wood cabinets featuring arched, raised panels, and a double-bowl sink with a deluxe faucet. But underneath this beautiful exterior, you'll find Tioga is built for functionality and chock-full of practical features. Now that's food for thought.







THE MONITOR PANEL lets you keep an eye on your battery and tank levels, and remotely operate the generator and water pump.









A FLIP-UP COUNTERTOP gives you more room when you need it, and folds down when you don't. A sink cover provides even more countertop space.



THE POTS AND PANS DRAWER holds large cookware – the perfect place for your jumbo spaghetti pot.



SPACIOUS STORAGE with raised arched wood doors holds plenty of full-size dinnerware to feed the biggest family – plus a few friends.





The Tioga SL – it's like catching your limit. ⊮

You get the maximum with the Tioga SL – all the features of the Tioga plus a bunch more, like more overhead storage and full basement storage so you can bring more stuff. And more seasons to camp in, thanks to heated, enclosed holding tanks to help prevent freezing during cold snaps.





THE BACK-UP MONITOR (optional) in full color helps you back up safely. You can even hear directions from your assistant through the one-way audio.





ioga SL 30U shown with optional entertainment center in Bahama Blues interior décor with Windsor Birch cabinetry.



THE ENTERTAINMENT CENTER (optional) includes a 24" TV and DVD/VCR combo with surround sound, turning Tioga SL into a theater instantly.



THE SOFA BED seats three so you can all gather around to play charades. At bedtime, it converts to a comfy bed.



The Tioga SL galley – it's like s'mores instead of roasted marshmallows. ₩

Everything's a bit sweeter in the SL version of Tioga. The fabrics are more luxurious, the refrigerator is 30% larger, and lots of nifty conveniences are included, such as fresh water filtration for the whole coach. Even the driver and passenger seats are covered in Ultraleather[™] for comfort and beauty.









FULL EXTENSION DRAWERS slide out all the way so you can even store things in the very back of the drawer.





UNDER-DINETTE STORAGE uses a pull-out basket to make it easy to retrieve your games, crafts or pet supplies.



THE ENTRY ASSIST HANDLE helps you enter and exit more easily, no matter how tall you are.



THE CONVECTION MICROWAVE delivers the fast cooking of a microwave and the fast baking and broiling capabilities of a convection oven.



THE DINETTE seats four adults comfortably right next to a big picture window.



THE SNACK TRAY, built into the sofa bed, keeps sodas from spilling thanks to two cup holders.



THE TIOGA INCLUDES A QUEEN-SIZE BED (select models) with a high-quality innerspring mattress, just like home. (Headboard on select models.)



THE SHOWER lets you wash that campfire smoke smell out of your hair in an elegant glass enclosure (31K & 31M models), with a water saver feature so you can dry camp longer.



UNDER-THE-BED STORAGE is the perfect place for extra sheets and blankets – even that old sleeping bag you never have to use again (select models).



THE DINETTE converts to another comfy bed for a tired camper. Just retrieve Teddy from the storage area underneath.

Whether you hiked to the summit or just to the picnic table, you deserve a nap in the queen-size bed. Just pull down the pleated shades and let the dreams begin.



THE MEDICINE CABINET is large enough for your toiletries. With vanity lights and a big mirror, "camping hair" is a thing of the past.





THE TIOGA SL INCLUDES A QUEEN-SIZE BED with an innerspring mattress.



THE BATHROOM offers the conveniences of home, from the large sink and medicine cabinet down to the china toilet bowl.

HIS AND HERS WARDROBE STORAGE, with mirrored doors, ends the space-sharing struggle by providing two closets (30U model).





THE CABOVER BED provides huge snoozing space instantly, thanks to the patented slider bunk. And it folds away easily.



EXTERIOR FEATURES – TIOGA



TIOGA shown above in Mocha Java.

- POWDER-COATED STEEL RUNNING BOARDS are sleek and stylish.

Tioga and Tioga SL Exterior Features

Since the whole point is to spend time outdoors, we've put many great features on the outside of the Tioga and Tioga SL.



PASS-THROUGH STORAGE holds fishing poles, water skis and other long items, and a bin to store ice for cold drinks (models 26Q and 29V).



THE EXTERIOR SHOWER can rinse the mud off waders and frogcatching kids. (Standard on Tioga and Tioga SL 31M & 31W, optional on other models.)



TWO-WAY RADIOS (optional) let you hike, fish or visit other campsites while keeping in contact with your family. Includes 4 walkie-talkies and a charging station.



THE FUEL FILL is located in the back, so you can pull into any pump at the filling station and refuel (select models).



TIOGA/TIOGA SL

EXTERIOR FEATURES – TIOGA SL



ALCOA® ALUMINUM WHEELS let you roll in style, and reduce the un-sprung weight.

HEATED HOLDING TANKS help prevent winter freezing, and are positioned in the bottom center platform to increase balance.

TIOGA SL shown above in Bahama Blues.

WHY FLEETWOOD?

Passion

We're truly passionate about the RV lifestyle. Fleetwood was founded by RV enthusiasts, and that tradition continues today.



Quality

There's no cutting corners. Skilled craftsmen build every Fleetwood RV for maximum durability and longevity.



Service

Help is nearby. When you need an upgrade or repair, you'll find facilities all across North America and more than 1,100 dealers ready to assist you.



Warranty

Breathe easier with RV Ownercare, one of the best warranties in the industry. See your Fleetwood dealer for details.

Trust

More people trust Fleetwood. After all, we've spent over 50 years perfecting RVs, earning the loyalty of generations of RVers.

BUILT BETTER FROM THE INSIDE OUT




- FLEETWOOD'S TUFF-PLY ROOFING TECHNOLOGY is one of the most durable roofing materials on the market and also resists radiation by reflecting sunlight (reduces chalking). White roof material minimizes heat build-up, keeping the temperature cool and comfortable.
- 2) **RELIABLE TuffPEX® PLUMBING** runs throughout each vehicle creating a durable seal on all internal tubing. TuffPEX® tubing is easy to install, tough, will not crack if frozen, flexible and corrosion resistant. The TuffPEX® system is an industry leader in quality plumbing.
- 3) TUFF-COAT* FIBERGLASS COMPOSITE. Fleetwood uses one seamless solid piece of exclusive Tuff-Coat* fiberglass composite for each outer wall. It resists UV rays, cracks and impacts.
- 4) VACU-BOND® SIDEWALLS, FLOORS AND CEILINGS assure a strong, weatherresistant structure, framed in aluminum or steel. The Vacu-bond® process is unmatched by many competitors.
- 5) HIGH DENSITY BLOCK FOAM INSULATION is precisely cut to fit between framing members. This ensures maximum insulation throughout the vehicle.

Drawings are for illustrative purpose only to highlight aspects of motor home construction. Actual motor home design depends on model and is subject to change.

TIOGA GRAPHICS AND DECOR


We've revamped our exterior graphics and interior fabrics to give you fresh, updated choices for 2007. Pick your favorite.



¢

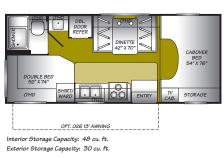
TIOGA SL GRAPHICS AND DECOR

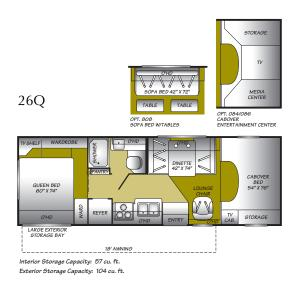
The deluxe fabrics and extra detailing make the 2007 Tioga SL even more inviting. Select from our new palette of colors and designs.



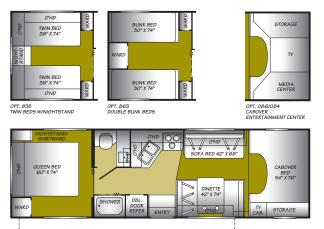
TIOGA FLOOR PLANS







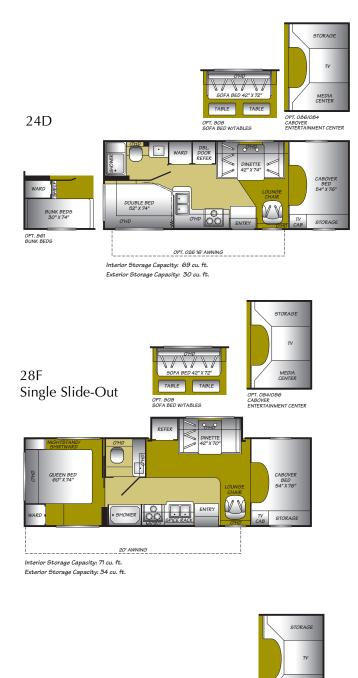
29V



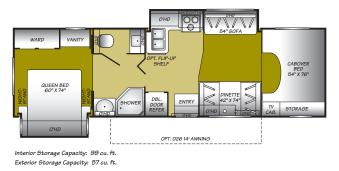
OPT. 026 20' AWNING Interior Storage Capacity: 85 cu. ft. Exterior Storage Capacity: 66 cu. ft.



Seat belt configuration may vary depending on options chosen.

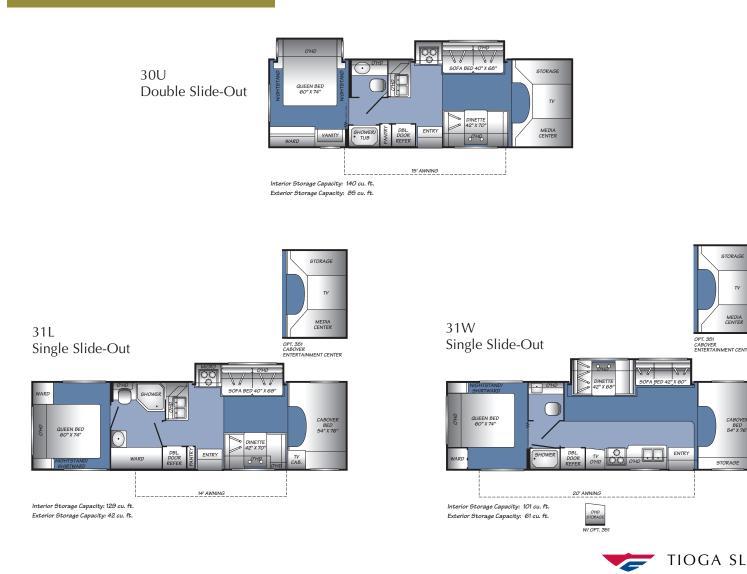


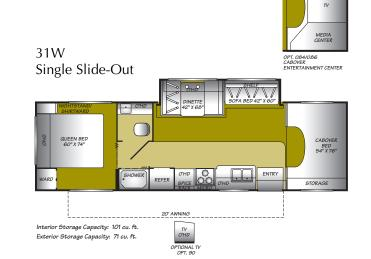
31K Double Slide-Out MEDIA CENTER OPT. 086/084 CABOVER ENTERTAINMENT CENTER











STORAGE

STORAGE

τv

MEDIA CENTER

CABOVER BED 54" X 76"

STORAGE

OPT. 351 CABOVER ENTERTAINMENT CENTER

Standard Features and Options

2007 Tioga and Tioga SL

0

S

S S S

S S S

S

S S

S S S S

S

S

S

S S S S S S S S S

S S

S

S

S S

S

S

			Drawer Boxes w/Real Wood Construction
ion r (22B, 24D & 26Q)	S S	S	 Flip-up Countertop Extension (Select Models) Kitchen Convenience Package: Spice Rack,
r (28F, 29V, 31K,	S	S	Paper Towel Holder, Sink Cover/Cutting Board & Silverware Drawer
, Ducted, Wall	S	S	 Kitchen Convenience Package: Knife Holder, Spice Rack, Hardwood Paper Towel Holder,
nition, Propane	S	S	Sink Cover/Cutting Board, Silverware Drawer
t Doors	S	S	 Microwave Oven w/Electronic Touch Pad
:h on	S	s	Microwave/Convection Oven Raised Panel Refrigerator Inserts
	5	5	Rangehood w/Light & Fan
alley, Lavy & Entry	S	S	Residential Size Double Bowl Sink
ension Drawer	S	S	Residential Style Single Lever Faucet Whole Coach Water Filtration System
Galley & Lavy	s		Soap Dispenser
itches at Galley		S	Drinking Water Filtration System
by Flexsteel®	s	s	BEDROOM
later	S	S	Bedspread w/Reverse Pillow Sham
	-	-	Bedspread w/Pillow Shams
et Doors	S S	S S	Night Pleated Shades Reaf Vent (Select Medels)
Battery Condition Water Tank Level,	2	З	 Roof Vent (Select Models) TV Shelf w/12V & Cable Jacks, AC Receptacle
ings in 1/4			(Most Models)
Vater Heater			Halogen Reading Lights
Pump Switch			Decorative Reading Lights
onnect Switch,			Innerspring Mattress Double Red (228 & 240)
ur Meter	s	s	 Double Bed (22B & 24D) Double Bunk Beds w/Cushions (29V)
ry,			•Twin Beds (29V)
erter/	S	S	• Bunk Beds w/Cushions (24D)
N/A on 22B)	0	0	Convertible Sofa w/Table (24D & 26Q)
Storage Unit	ŏ	ŏ	BATHROOM
Audio		0	Bath Door w/Residential Passage Lock and
			Towel Bars
Passenger Seats	s	s	China Bowl Toilet w/Hand Sprayer Medicine Cabinet w/Wood Construction
ng Mounted)	S	S	Shower Head w/Flexible Hose Extension
ayer	S S S S	S	 Skylight/Roof Vent w/12V Fan
	S S	S	Wall Mounted Mirror
ented Slider n, Roof Vent &	2		Molded ABS Shower/Tub Surround/Pan Residential Style Metal Faucet w/ Large Sink
i, noor vent a			Glass Shower Door Enclosure (Select Models)
ted Slider Bunk		S	Folding Shower Door Enclosure (Select Models)
stic Power Roof			SAFETY/CONVENIENCE
/ A 30U) /Cabover	S		• 10 ABC Fire Extinguisher
Cubover			Carbon Monoxide Detector/Alarm
cket Seats	S		Exterior & Interior Entry Assist Handle
nlomontal	s	s	Propane Detector/Alarm Smoke Detector/Alarm
plemental	5	5	· Shoke Detector/Aldini
her™ Flexsteel®		S	EXTERIOR THROUGHOUT
ats w/Armrest	0	s	City Water Hook-Up High-Gloss Tuff-Coat® Smooth Fiberglass Exterio
	Ŭ	5	Outstanding Exterior Graphics and Styling
			Onan [®] 4.0kW Microquiet Generator (2.8 kW
	S	S	on 22B)
try & Bath)	S	S S	Large 1" (Inside Diameter) Water Tank Drain Rear Ladder
ng	S S	S	Sewer Hose Compartment Located Near Holding
tte	S	S	Tank Dump Valves
ay/Convertible	S	S	Utility Compartment w/Exterior Shower
odels) Lock Position	S	s	& Holding Tank Dump Valves Aluminum Basement Truss System (Select
Lock i oblion			Models)
r Jack Input	S	S	• EZ Glide [®] Slide-Out Room and Compartment
R Player	0	S O	(Select Models)
4" TV, Hi-Fi e Center (N/A on	0	0	Debris Awning w/All Slide-Out Rooms Exterior Entertainment Center w/AM/FM/CD Play
			and Auxiliary Speaker, Coax Cable &
			12V/110 Receptacles
iezo lapitor	s	s	Patio Awning Full Size Spare Tire w/Carrier (Select Models)

ion	s	s	• Dual-Pane Windows (N/A w/Optional Convertible	0
els)	S S	S	Sofa w/Table or Bunk Beds)	Ŭ
Rack,	S		DSS Manual Lift Satellite Dish w/Elevation Sensor	
Board			(Std on 30U)	
older,		s	AUTOMOTIVE	
lder,			 Ford® E450 Chassis, 6.8L Triton® V10 w/305 hp, 	S
rawer	~		Dual Airbags, 4W Anti-Lock Brakes, Automatic	
ad	S	s	5-Speed Transmission w/Overdrive • Chevy [®] Express/Workhorse [™] Chassis, 6.0L	s
	S	S	Vortec [™] V8 w/300 HP, Dual Airbags, 4W	5
	S S S	S	Anti-Lock Brakes, Automatic 4-Speed	
	S	S	Transmission w/Overdrive	
	S	S S	Trailer Hitch w/7 Point Electrical Hook-Up	S S S
		S	 Auxiliary Emergency Start Assist Switch on Dash Chassis Supplied: Heating & Air Conditioning, 	s S
	0	5	Cigarette Lighter/12V Power Supply, Intermittent	5
			Windshield Wipers, Power Steering w/Tilt Wheel,	
	c		Cruise Control, Sunvisors (2), Dome Light, Beverage	
	S	s	Cup-Holders, Map Pocket • AC/DC Load Center w/12V Converter/	s
	S	S	Battery Charger	5
	S S	S S	Deluxe Wheel Covers	S S
tacle	S	S	12V Auxiliary Battery	S
	S		Rear Fuel Fill (Select Models) Alcoa Aluminum Wheels	S
	5	s	Dual 6V Deep Cycle Auxiliary Batteries	0
	S	S	Stainless Steel Wheel Liners	0
	S			
	0 0		SAFETY/CONVENIENCE 30-Amp, 30' Long Shore-Line Power Cord, 	S
	õ		Compartment Storage	5
	Õ		AC Duplex GFI Receptacle on Patio Side	S
			Amber Porch Light w/Interior Switch	S
c a m al	c	c	Breakaway Side Mirrors Entry Description (Correspondent Lock)	S
k and	S	S	 Entry Door w/Screen Door & Deadbolt Lock High Mounted Large Taillights 	S S S S S S O
	S	S	Radius Tinted Windows	S
	S S S S S S S S S	S	Power Electric Step (Select Models)	
	S	S	Breakaway Side Mirrors w/Power Adjust &	0
	S S	S	Heat Control	
	S	S S	STORAGE	
ik	S	S	Molded Cross-Link Polyethylene Battery	S
els)	S S	S	Compartment Container & Lid - Easy Access for	
odels)	2		Battery Maintenance & Electrical Components Check	
			Insulated Locking Luggage Doors w/Thumb Latch	S
	S	S S	 Large, Multi-Door Storage Bay Compartment 	S
	S S S S S		Access w/Smaller Storage Wells for Convenient	
	S	S S	Cargo Organization, Strut Assisted Doors (26Q) • Painted Aluminum Skin Luggage Doors w/Strut	
	S	S	Assist and Paddle Latches	
			 Stainless Steel Hinges on Exterior 	
	c	C	Luggage Doors	
Exterior	S S	S S	BODY STRUCTURE	
yling	S	S	Vacu-bond [®] Hull Lamination Process	S
2.8 kW	S	S	 Royal Tuff-Ply Radius Roof w/Ducted A/C 	S
	~	~	Sidewalls Framed w/1 1/2" Aluminum Tubing	S
า	S S	S S	Corrosion Resistant Aluminum Tube Hull Framing Molded Rear Wheel Trim Flares	S S S S S S S S S S S
lolding	S	5	Molded Rear Wall/Ceiling Transition Trim	S
5			Steel Powder-Coated Rear Bumper	S
	S	S	One-Piece Molded Fiberglass Front-End Cap	S
elect	s	s	 Powder Coated, Steel Running Boards 26" Wide Radius Corner Entry Door w/Window 	S
liect	5	5	Powder Coated Steel Running Boards with	5
ent	S	S	Custom Molded Front Wheel Trims	
	~	~	Heated Holding Tanks in Basement Compartments	S
	S O	S O	(31K, 31M & 31W Tioga) • Full Basement Exterior (31K, 31M & 31W Tioga)	s
D Player	0	0	- 1 an basement Extend (510, 5111 & 5111 Hogd)	5
			FLEETWOOD ADVANTAGES	
`	0	S	Complete TuffPEX® Plumbing System	S
s)	0	S S	 Royal Tuff-Ply UV-Resistant Heat/Cold Insulated Roofing Technology 	S
Shower	0	З	Vacu-Bond [®] Floor	s
			Vacu-Bond [®] Walls w/Smooth High-Gloss Exterior	S

Tuff-Coat[®] Fiberglass

0

INTERIOR THROUGHOUT

- 12V Water Pump, Demand Operation
- 13,500 BTU Ducted Air Conditioner (22B, 24D & 26
- 15,000 BTU Ducted Air Conditioner (28F, 29V, 31K,
- 31M, 31W & SL/GT Models) • 30,000 BTU Furnace, Auto-Ignition, Ducted, Wall
- Mtd. Thermostat
- 6 Gallon Water Heater, Electronic Ignition, Propare Arch Hardwood Overhead Cabinet Doors
- w/Raised Panel
- Auxiliary Battery, Disconnect Switch on Monitor Panel
- Carpet w/Pad & Vinyl Flooring in Galle
- Deluxe Roller Bearing, Full Extension Drawer
- Guides & Transit-Ship Locks • Water Pump w/On/Off Switches at Galley & Lavy
- Water Pump Controller, On/Off Switches at Ga & Lavy
- Quality Constructed Furniture by Flexsteel
 Water Heater Bypass Valve-Fresh Water
- System Winterization
- Mortise & Tenon Hardwood Cabinet Door
- Monitor Panel: Auxiliary & Chassis Battery Condition Check, Holding Tank Levels, Fresh Water Tank Level, Propane Tank Level, All Level Readings in 1/4 Increments, Direct Spark Ignition Water Heater Switch w/Lighted Indicator, Water Pump Switch w/On Indicator Light, Battery Disconnect Switch, Generator Start/Stop Switch & Hour Meter
- GFI Circuit Protection in Galley, Lavy, Patio Receptacles
- AC/DC Load Center w/12V Converter/ Battery Charger
- 15,000 BTU A/C with Heat Pump (N/A on 22E
- 2-Way Radio Package w/Charger & Storage U
- LCD Back-up Monitor w/One-Way Audio

DRIVER CONVENIENCE

- 3-Point Seat Belts at Driver & Front Passenger Sea
- 4 Speakers, (2 in Cab Doors, 2 Ceiling Mounted)
- In Dash AM/FM/Radio w/CD Player
- Power Windows & Door Locks
- 54" X 76" Cabover Bed with Patented Slider Bunk Operation, Privacy Curtain, Roof Vent & Sliding Side Windows
- 54" X 76" Cabover Bed with Patented Slider Bunk Operation, Privacy Curtain, Fantastic Power Roof Vent & Sliding Side Windows (N/A 30U)
- Cabover Bunk Ladder (Supplied w/Cabover Bunk Arrangement)
- Flexsteel® Adjustable/Reclining Bucket Seats
 w/Armrest (Ford®)
- Driver/Front Passenger Airbag Supplemental Restraint System
- Driver/Front Passenger Ultraleather[™] Flexster
- Adjustable/Reclining Bucket Seats w/Armres
- Custom Dash Appliques

LIVING ROOM

- 2 Cup-Holders in Dinette
- Ceiling Lights w/Wall Switches (Entry & Bath)
- Day/Night Pleated Shades
- Dinette, Convertible for Sleeping
- Large Viewing Window at Dinette
- Sofabed w/Armrests & Snack Tray/Convertible for Sleeping (29V, 31W & SL Models)
- Swivel Base Lounge Chair w/Dual Lock Position (24D, 26Q, 28F)
- Telephone/Modem Jack w/Exterior Jack Inp
- 19" Color TV w/Remote & DVD/VCR Player
- Cabover Entertainment System: 24" TV, Hi-Fi VCR/DVD Combo & Media Storage Center (N/A or 22B & Std on 30U)

GALLEY

• 3-Burner Range w/High-Output/ Piezo Ignitor & Oven

S S

S S

S

S

- Decor Wall Border
- Dometic[®] 6 cu. ft. Refrigerator/Freezer
- Dometic[®] 8 cu. ft. Refrigerator/Freezer

Full Size Spare Tire w/Carrier (Select Models)

Wash Unit w/Dual Control Faucet, Flexible Show

• Full Size Tire (Select Models)

• Holding Tank Heater (Select Models)

Hose (Select Models)

Weights and Measurements

TIOGA

2007 Tioga and Tioga SL

MODELS	22B 24D			26Q	28F		29V		31K		
Chassis Engine Displacement (Liters) Wheelbase (Inches) GVWR (Ibs) ¹ Front GAWR (Ibs) ² Rear GAWR (Ibs) ² Base Weight (Ibs) ³ GCWR (Ibs) ⁴ Hitch Rating Weight (Ibs) [†] Tongue Weight (Ibs) [†]	6.0 139" 12,300 4,300 8,600 9,300 15,800	ry* Express Ford* E350/Chevy* Express/Ford* E450 Che 6.0 6.8/6.0/6.8 139" 158"/159"/158" 12,300 11,500/12,300/14,050 1- 4,300 4,600/4,300/4,600 4 8,600 7,800/8,600/9,450 5 9,300 9,890/9,677/9,990 10 15,800 15,000/15,800/19,050 15 3,500 3,500/3,500/5,000 5		 Chevy V 6. 176 0 14,05 4,60 9,45 10,702 0 19,05 5,00 	1* E450/ Workhorse** 8/6.0 1*/177** 0/14,050 0/4,600 0/9,450 */10,550* 0/17,550 0/3,500 0/350	Ford® E450/ Chevy Workhorse" 6.8/6.0 188"/189" 14,050/14,050 4,600/4,600 9,450/9,450 11,080/10,915 19,050/17,550 5,000/3,500 500/350		Ford® E450/ Chevy Workhorse® 6.8/6.0 198"/199" 14,050/14,050 4,600/4,600 9,450/9,450 10,850/10,700 19,050/17,550 5,000/3,500 500/350		Ford® E450/ Chevy Workhorse" 6.8/6.0 214"/215" 14,050/14,050 4,600/4,600 9,450/9,450 12,350/12,200 17,550/17,550 3,500/3,500 350/350	
ΤΙΟ G Α				TIO	GA SL						
MODELS	31M		31W MODELS				30U		31L		W
Engine Displacement (Liters) Wheelbase (Inches) GVWR (Ibs) ¹ Front GAWR (Ibs) ² Rear GAWR (Ibs) ² Base Weight (Ibs) ³ GCWR (Ibs) ⁴ Hitch Rating Weight (Ibs) [†] Tongue Weight (Ibs) [†]	Ford® E4 Chevy Workl 6.8/6.0 218"/21 14,050/14 4,600/4,6 9,450/9,4 11,860/11 17,550/17 3,500/3,5 350/35	horse™ C) 9" ,050 500 450 ,710 ,550 500 0	6.8/6.0 198"/199" 14,050/14,050 4,600/4,600 9,450/9,450 0 12,000/11,850		Chassis Engine Displacement (Liters) Wheelbase (Inches) GVWR (Ibs) ¹ Front GAWR (Ibs) ² Rear GAWR (Ibs) ² Base Weight (Ibs) ³ GCWR (Ibs) ⁴ Hitch Rating Weight (Ibs) [†] Tongue Weight (Ibs) [†]		Ford® E45 6.8 206" 14,050 4,600 9,450 12,250* 17,550 3,500 350	3 6.8 5" 218" 50 14,050 00 4,600 50 9,450 50* 12,000* 50 17,550 00 3,500		 Ford® E450 6.8 214" 14,050 4,600 9,450 12,000* 17,550 3,500 350 	
DIMENSIONS & C	САРАС	CITIES		Tio	ga					Tioga SL	
MODELS	22B	24D	26Q	28F	29V	31K	31M	31W	30U	31L	31W
Overall Length ⁵ Overall Height (with A/C) Overall Width (maximum) ^{6,7} Interior Height (maximum) Interior Width (maximum) Fuel Tank Capacity Fresh Water Holding Tank (gal) Grey Water Holding Tank (gal) Black Water Holding Tank (gal) Water Heater Tank (gal) Appliance Propane Tank (gal) (WC) ⁸	23'2" 10'9" 102" 79" 96" 35 30 36 36 35 6 14	25'1"/26'0"/25 10'9" 102" 79" 96" 55/55/55 30 36 35 6 14	'1" 27'1"/28'0" 10'9" 102" 79" 96" 55/55 30 32 38 6 14	28'10"/29'9" 10'9" 102" 79" 96" 55/55 30 37 37 6 14	30'1"/31'0" 10'9" 102" 79" 96" 55/55 30 37 37 6 14	31'4"/32'3" 11'4" 102" 79" 96" 55/55 30 44 30 6 14	32'2"/33'1" 11'4" 102" 79" 96" 55/55 35 37 37 6 14	31'4"/32'3" 11'4" 102" 79" 96" 55/55 35 35 35 35 6 14	30'6" 11'4" 102" 79" 96" 55 30 35 35 6 14		31'4" 11'4" 102" 79" 96" 55 35 35 35 35 35 6 14
C H A S S I S										TN	4
MODELS		FORD	E350/FORD [®]	° E450		CHEVY [®] EXPRESS/CHEVY [®] WORKHORSE ^{IM}					
Alternator Amos			130 Amp	145 Amp							

Alternator Amps:	130 Amp
Engine:	E6.8L Triton [®] V10
Horsepower:	305 HP
Transmission:	5-Speed Automatic w/Overdrive 5R110W
Torque:	420 lb-ft @ 3250 RPM

- 1. GVWR (Gross Vehicle Weight Rating) is the maximum permissible weight of this fully loaded motor home. The GVWR is equal to or greater than the sum of the (UVW unloaded vehicle weight plus the (CCC) cargo carrying capacity.
- GAWR (Gross Axle Weight Rating) is the maximum permissible loaded weight a specific axle is designed to carry.
- 3. Base Weight is the estimated weight of the motor home without fuel, options, water, cargo or passengers.
- 4. GCWR (Gross Combined Weight Rating) is the value specified by the motor home manufacturer as the maximum allowable loaded weight of this motor home with its towed vehicle. Towing and braking capacities may be different. Refer to Fleetwood and chassis manufacturer's manuals for complete information.
- 5. Length taken from front bumper to rear bumper (excludes accessories).
- 6. Excludes safety equipment and awnings.
- 7. Motor homes feature a body-width over 96" which will restrict your access to certain roads. Before purchasing, you should research any state and/or province road laws which may affect your usage.
- 8. Tank manufacturer's listed water capacity (WC). Actual propane capacity is 80% of water listing as required by the safety code.

145 Amp 6.0L Vortec™ V8 300 HP 4-Speed Automatic w/Overdrive 4L80E 360 Ib-ft @ 3200 RPM

- [†] The chassis manufacturer recommends the installation of a supplemental brake control system to activate the brakes on the vehicle or trailer you are towing. Hitch receiver ratings expressed are maximum for the hitch receiver installed and may require the purchase of additional equipment that is dependent on the weight of the towed load. Consult with hitch receiver manufacturer for further information.
- * = Estimated Weights
- UVW and CCC are found on the cargo carrying capacity label in each RV.

IMPORTANT— PLEASE READ: Product information, photography and illustrations included in this publication were as accurate as possible at the time of printing. For further product information and changes, please visit our website at www.fleetwoodrv.com or contact your local Fleetwood dealer. Prices, materials, design and specifications are subject to change without notice. All weights, fuel, liquid capacities and dimensions are approximate.Fleetwood has designed its recreational vehicles to provide a variety of uses for its customers. Each vehicle features optimal seating, sleeping, storage and fluid capacities. The user is responsible for selecting the proper combination of loads (i.e. occupants, equipment, fluids, cargo, etc.) to ensure that the vehicle's capacities are not exceeded.



RV OWNERCARE*

Limited one-year/15,000-mile coach warranty and three-year/50,000mile structural warranty, whichever occurs first, and it is fully transferable for the first 12 months. RV OWNERCARE is one of the RV industry's most comprehensive programs and includes systems, appliances, components and construction, with no deductible and no service charge. RV OWNERCARE coverage is provided from a company that will be around in the future to service your needs. See your nearest Fleetwood dealer for a full explanation of benefits and restrictions.

CONTACT US

To locate a dealer near you, visit our website at www.fleetwoodrv.com or call 1-800-444-4905. We can also be contacted at Fleetwood Customer Relations, P.O. Box 1007, Decatur, IN 46733.

FLEETWOOD TRAVELCADE CLUB

As a Fleetwood owner, you're eligible to become a member of the Fleetwood Travelcade Club. It's a perfect way to meet other Fleetwood owners who love to travel across America and share in the RV lifestyle. Call (877) 577-2560, or visit our website at www.fleetwoodrv.com/owners_clubs to learn more, and join the fun.

YOUR LOCAL FLEETWOOD DEALER IS:



*For complete info see your Fleetwood dealer.

©2006. Fleetwood Enterprises, Inc. Printed in the USA. Inventory Control Number TI07B2, 11/06. Model Year 2007, Second Edition.

IMPORTANT-PLEASE READ

Product information, photography and illustrations included in this publication were as accurate as possible at the time of printing. For further product information and changes, please visit our website at www.fleetwoodrv.com or contact your local Fleetwood dealer. Prices, materials, design and specifications are subject to change without notice. All weights, fuel, liquid capacities and dimensions are approximate. Fleetwood has designed its recreational vehicles to provide a variety of uses for customers. Each vehicle features optimal seating, sleeping, storage and fluid capacities. The user is responsible for selecting the proper combination of loads (i.e. occupants, equipment, fluids, cargo, etc.) to ensure that the vehicle's capacities are not exceeded.





