



In 1804 Lewis and Clark set out to map the uncharted west. Start your own Expedition today.

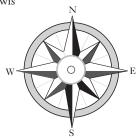
Wherever the road takes you ... in comfort and style

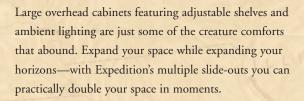




The legacy continues...

America's first road trip initiated by Lewis and Clark perfectly captured the American spirit of independence, exploration and adventure. Today those same qualities exist in a new brand of pioneer. The one who marvels at the beauty that surrounds them *and* wonders what lies beyond.





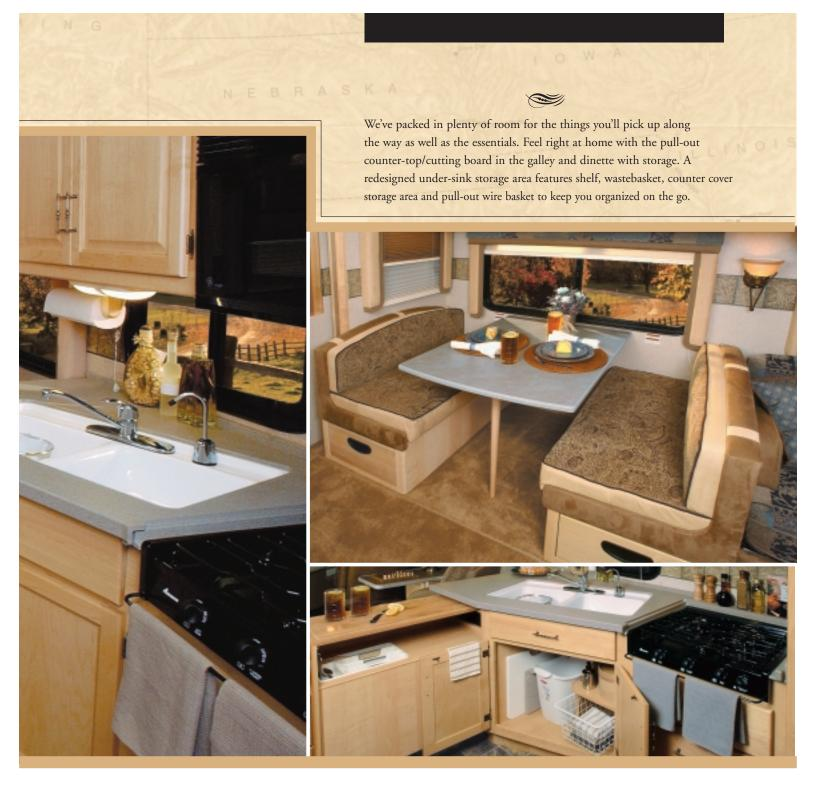


Roughin' it without the rough. Expedition's Freightliner® Cummins 300 hp diesel engine on our patented Power Platform® foundation means smooth sailing ahead. Form meets function in Expedition's full fiberglass front cap, redesigned rear cap and exterior storage compartment. New bus styling is made even more distinct with optional full body paint and a bold new graphics palette that coordinates with your interior colors.



A new kind of Expedition... a new kind of pioneer





Wide open spaces are here

Lewis and Clark never had it this good. Relax in your lounge recliner or take in the view while you prepare a gourmet dinner in your spacious galley featuring a threeburner range with oven. Go ahead and entertain in a spacious living room with all the amenities. Overnight guests are easy to accommodate with a hide-a-bed fabric sofa. Keep the drinks chilled in your 12 cubic foot Dometic® refrigerator and don't give spills a second thought—solid surface countertops and linoleum flooring at entry ways guarantee a quick clean up. A built-in washer/dryer combination makes doing laundry while traveling as convenient as home.



Spoil yourself with all the amenities of home








Expedition offers such residential amenities as a luxuriously draped queen-sized bed, nightstand storage, *full dresser with room for shoes below, wardrobe with wire shelving for extra storage, and even a magazine rack for some bedtime reading. Refresh and rejuvenate in style with Expedition's sky-lit shower, and bright brass bathroom fixtures.

*standard on model N, optional on other models. N/A on model Z.



EXPEDITION



Choose from a world of color

Select from three decors: the green hues of Pacific Rim,



the stone carved grace of Rushmore or the rough and tumble edge of Wild West. You can even customize your Expedition with a variety of hardwoods including Windsor

Birch, Fairfield Maple or Cherry. The road is waiting. Write an epic of your own...with Expedition.



Diesel Power Platform makes the difference

- A. Steel I-beams are welded the length of the chassis for enormous weight-bearing ability.
- B. Water tanks run horizontally down the center of the frame for balance.
- C. Beefy steel outriggers firmly cradle all exterior compartments.
- D. A neoprene rubber gasket isolates the living area from the chassis for a quieter ride.





Join a club today! www.clubfleetwood.com



Visit our website to find a dealer near you or learn more about other Fleetwood products: www.fleetwoodrv.com or call 1-800-444-4905. **RV Ownercare** is a limited one-year/three-year or 15,000 mile warranty, whichever occurs first, and it is fully transferable for the first 12 months.

RV Ownercare is one of the RV industry's most comprehensive programs and includes systems and appliances, components, and construction, with no deductible and no service charge. **RV Ownercare** coverage is provided from a company that will be around in the future to service your needs.

See your nearest Fleetwood dealer for a full explanation of benefits and restrictions.

Your local Fleetwood RV dealer is:

IMPORTANT—PLEASE READ: Product information, photography and illustrations included in this publication were as accurate as possible at the time of printing. For further product information and changes, please visit our website at www.fleetwoodrv.com or contact your local Fleetwood dealer. Prices, materials, design and specifications are subject to change without notice. All weights, fuel, liquid capacities and dimensions are approximate. Fleetwood has designed its recreational vehicles to provide a variety of uses for its customers. Each vehicle features optimal seating, sleeping, storage and fluid capacities. The user is responsible for selecting the proper combination of loads (i.e. occupants, equipment, fluids, cargo, etc.) to ensure that the vehicle's capacities are not exceeded. ©2003 Fleetwood Enterprises, Inc. Inventory Control Number EXP04B1 07/03