2001 SCEPTER SPECIFICATIONS

Chassis/Engine/Suspension

Standard Features

Raised Rail Roadmaster Chassis Cummins 330 HP ISC Engine w/Fuel Injection

& Charged Air Allison MH 3000 Transmission Torque (950 Lbs.-Ft. Max. Net at 1,400 RPM) Cubic Inch Displacement (504.5/8.3L) 100 gal. Fuel Tank w/Single Fill

Alternator 160 Amps Rear Axle Ratio 4.30:1 Full Air Suspension

Gas Shocks Sheppard M100PMN31 Power Steering Box Stainless Steel Wheel Liners

Radial Tires Tire Size 275/70R/22.5 Tire Load Range H

Full Air Brakes (Drum) with Automatic Slack

Pac Brake Engine Block Heater Air Cleaner Restriction Indicator 10.000 lb. Hitch Receiver w/Six-Point Connector

Manual Hydraulic Leveling Jacks (4pt.) Options

Aluminum Wheels (4)

Body Construction

Standard Features

Aluminum Superstructure Steel Cage Cockpit Construction Smooth Gel Coat Fiberglass Exterior Sidewalls Fiberglass Roof with Fiberglass Insulation Front & Rear Molded Fiberglass Caps Integrated Fiberglass Front & Rear Bumpers Steel Framed Floor on Steel Trusses 5/8" Sturdi-Wood Flooring, Laminated Floor Soft Touch Padded Vinvl Ceiling

Underbelly with Block Foam Insulation Exterior Entry Assist Handle Retractable Underhood Utility Light Exterior Painted Graphics

Mud Flaps Exterior Polyethylene Storage Compartments

Aluminum Baggage Doors with Integrated Single-Handle Latches Rear Ladder

Undercoating

Options Full Body Deluxe Paint Slide-Out Storage Tray Compartment (Full Pass Through)

Full Length Mud Flap 3M Front Film Mask

Measurements

Overall Length

Overall Height

Interior Height

Interior Width

Exterior Width (100.5" floor)

Gross Vehicle Wgt. Rating

Gross Combined Wgt. Rating

Front Gross Axle Wgt. Rating

Rear Gross Axle Wgt. Rating

Wheelbase

Cockpit

Standard Features CD Player/Radio with Four Speakers Stereo TV Wired Through Ceiling Speakers Intermittent Windshield Wipers Burlwood IP Panel Pilot & Co-Pilot Map Lights

Screened Doors in Front O/H Cabinets Adjustable Brake & Accelerator Pedals Privacy Drape

Fog Lights Power Steering Audible Turn Signals

Vinyl Pilot/Co-Pilot Seats w/6-Way Power Pilot Electronic Cruise Control Air Powered Step Well Cover

12V & 110V Outlet in Cockpit Area for Laptop Computers Tilt and Telescopic VIP 18" Steering Wheel

Roof Mounted Air Horns CB Prep with Antenna Rear Vision Camera

Power Sunvisors Color Coordinated Carpeted Floor Mats Power Controlled Heated Chrome

Exterior Mirrors

Options

Leather Faced Pilot and Co-Pilot Seat Six-Way Power Co-Pilot Seat Buddy Seat with Power Footrest Home Theatre System DVD Player AM/FM Cassette (deletes CD) 10 Disc CD Changer

Appliances & Accessories

Standard Features Large Double Door Refrigerator Raised Refrigerator Panel Inserts High Output 3-Burner Cooktop w/Drawer Flush Mounted Bi-fold Range Cover Space Saver Convection Microwave

w/Touch Control and Range Hood Systems Monitor Panel Washer/Dryer Prep TV Antenna and Booster 20" Stereo Color TV with Remote Control (front centered)

13" Color TV with Remote Control (Bedroom) Stereo VCR with Video Switching Box Cable TV Hook-up & Telephone Jacks Digital Satellite System – Pre-Wire

& Raised Panel Doors

Ontions Four-Door Refrigerator w/lce Maker

Fuel Tank

40PBD

256"

39' 8"

12'

6' 6"

94 5"

100.5"

40PBD

32,800 lbs.

42.800 lbs.

12,800 lbs.

20,000 lbs.

Weights may vary by Option. Heights are base on static load equal to Gross Vehicle.

Tank Capacities All Tank Capacities are Approximate. Actual "Usable Capacities" May Vary as a Result of Variances in Installation and Fabri Water Heater 10 gal Grev Tank 60 gal Black Tank 40 gal Fresh Tank 100 gal

*Actual filled LP capacity is 80% of listing due to safety shut off required on tank.

100 gal

38 gal

Large Double Door Refrigerator w/lce Maker

& Raised Panel Doors Combination Washer/Drver Digital Satellite System – Fully Automatic Recessed High-Output 3-Burner Range

w/Oven Interior

Standard Features Stained Oak Hardwood Cabinetry Solid Wood Square Raised Panel

Cabinet Doors Flip-Up Hardwood Party Table Cedar Lined Wardrobe Solid Surface Kitchen Countertop w/Stainless Steel Sink

Solid Surface Bath Countertop with Integrated Sink Low Friction Roller Drawer Guides Full Length Dressing Mirror

Bathroom Mirror Towel Bars in Bathroom Sleeper Sofa with Drawer Fixed Dinette Table with Two Chairs Two Folding Wood Dinette Chairs Fabric Swivel Barrel Chair Day/Night Shades in Living Area & Bedroom

Mini Blinds in Bathroom & Kitchen Nylon Carpeting and Pad in Bedroom & Living Area

Ceramic Tile in Kitchen and Bathroom

Options Décors

(Royal Oak/Midnight Rose/Treasure Isle) Hardwood Choices: Natural Oak, Stained Cherry. Natural Cherry.

Walnut, & White Ash Leather Faced Free Standing Recliner Fabric Recliner

Computer Table (Requires Recliner) (N/A: 38PBD) Bedroom Computer Desk Curbside Leather Faced J-Lounge w/Drawer (N/A: 38PBD)

Curbside Leather Faced Loveseat (N/A: 38PBD) Booth Dinette with Drawer Leather Faced Wonder Bed Sofa Fabric Wonder Bed Sofa Leather Faced Sleeper Bed with Drawer

Electrical Systems and Lights

Standard Features

55 Amp 12V Power Converter (Electronic) 50 Amp 120V Distribution Panel and Cord 6.5 KW LP Generator With Manual

Slide-Out System 1.500W Inverter w/Two Additional 6V Batteries Two 6V Deep Cycle Batteries

Recessed Side Docking Lights Porch Light Patio Receptacle Entry Step Light Bath Water Pump Switch Two 3-Way Switches

Battery Disconnect Switches

(One at Entry & One at Bedroom) Decorative Dining Light Cosmetic Light in Bathroom Decorative Lights in Living Area & Bedroom Fluorescent Lights in Ceiling

Energy Management System 60 Watt Solar Panel 7.5 KW QD Diesel Generator

Heating, Vents and Air Conditioning Standard Features

Two 13.5M BTU Ducted Low Profile Roof A/C's w/Ceiling Ducting and Heat Pump Dash Heating and Air Conditioner System w/Defroster

40M BTU Electronic Ignition Furnace Wet Bay with 12V Heater Ducted In Floor Heating System Attic Fan in Kitchen 12V Roof Vent in Bath

Ontions

Cold Weather Package 12V Attic Fan in Bathroom

Plumbing and LP Systems

Standard Features Demand Water System and Water Pump Water Purifier in Kitchen 10 Gallon LP GAS/Elect Water Heater DSI Water Pump Switch in Service Area Water Heater By-pass Valve Gravity or Pressurized Water Fill One-Piece Fiberglass Shower Glass Shower Door with Brass Frame Decorative Kitchen and Bathroom Faucets China Toilet Insulated Systems Compartment with

Easy Access to Hook-Ups No-Fuss Flush Holding Tank Rinsing System

Option Neo Angled Bath Tub

Windows, Doors & Awnings

Standard Features Slider Dual Pane Windows Radius Front Entrance Door with Clear Glass, Screen Door and Anti-Skid Steps

Tinted Skylight in Bathroom Slide-Out Awning Front Door Awning Color Coordinated Acrylic Patio Awning

Options

w/Metal Cover

Automatic Patio Awning Window Awning(s) (Only one available on double slide-outs)

Safety

Standard Features Fire Extinguisher

Deadbolt Lock on Entrance Door 120V GFI Protected Circuit (Kitchen, Bath, Exterior) LP Gas Detector Smoke Detector

Carbon Monoxide Detector Driver and Passenger Three-Point Seat Belts (Lap and Shoulder)

Third Brake Safety Light Earess Window(s)

HOLIDAY RAMBLER This is living.

to make changes in product design or material or component specifications at its sole option, without notice. This includes the substitution of components of a different brand or trade name which will result in comparable performance. All information printed in this brochure is subject to change after the date of printing. Some features shown or mentioned in this brochure are optional and may only be available in selected floor plans. Photographs may show props or decorations that are not standard equipment on Holiday Rambler models. Holiday Rambler, the HR logo and its design, are registered trademarks. All other products and company names are trademarks and/or registered trademarks of their respective holders. While the color of the motor home's exterior and the interior fabrics depicted in this sales brochure are fair and reasonable depictions, the colors depicted may not be an exact match of the actual colors because of the variances in photo processing and variances caused by inserting the photographs within the sales brochure. Due to product improvements, changes during the model year and/or transcription errors that may occur, information represented within this brochure may not be accurate at the time of

your purchase. If certain information is significant to your purchasing decision, please confirm the information with your dealer prior to submitting your orde

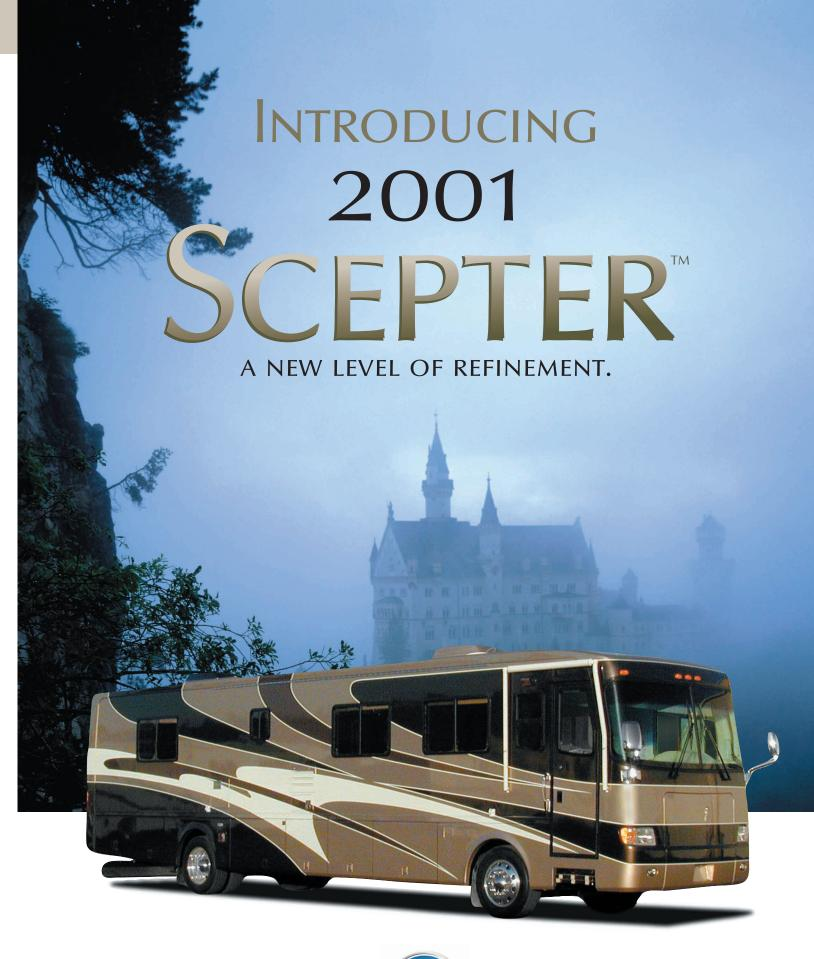
Due to the large variety of options and floor plan arrangements available to our customers, actual weights for each unit can differ significantly. Holiday Rambler provides a weight sticker on each unit we produce which includes that unit's tank capacities and approximate weight Consult your local Holiday Rambler dealer for unit availability and

The information printed in this brochure reflects product design, fabrication, and component parts at the date of printing. The manufacturer reserves the right, at any time,




6 Monaco Coach Corporation











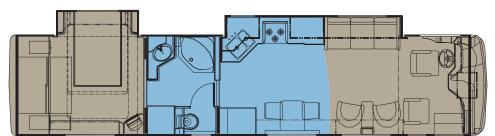
Dash – The automotive-style cockpit is loaded with features and designed for driving comfort. Easy to read gauges. Burlwood dash. Adjustable pedals. VIP telescoping steering wheel. Power heated exterior mirrors. A Sony® home theater and DVD system



The gutsy Cummins® ISC 8.3 liter, 350 hp turbo diesel engine combines advanced electronic engine controls, high-pressure fuel injection and heavy-duty components to give you power, fuel economy and reliability. Cummins' Interact System constantly monitors changes in temperature, pressure and speed, and coordinates functions between the engine and motor home systems to provide superior performance.

A 370 hp ISL Cummins engine is optional.





the spacious kitchen. Two-way refrigerator. Space Saver Convection Microwave. High-output cook top with sealed burners and flush mount cover. Solid wood raised panel cabinet doors.

40PBD