

RECREATIONAL VEHICLES TO THE PROPERTY OF THE P





Come home to KZ!

www.kz-rv.com



INFERNO

Whether you prefer the track or the trail, this innovative toy hauler is loaded inside and out, with many popular features and options.

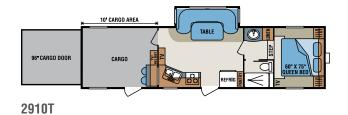




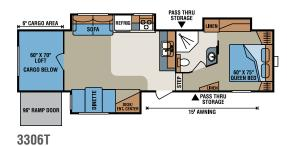




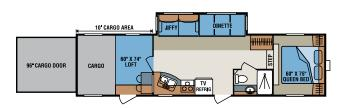
Optional Dyson® Vacuum

















| n | A . | 4 | n | п | г. |
|----|-----|---|---|---|----|
| -5 | ш | | | н | |
| | т. | | u | | |
| | | | | | |

3310T

| TRAVEL TRAILERS | 2910T | 3306T | 3310T | 3410T | 3710T | 4005T | 4012T |
|------------------------------------|---------|--------|--------|--------|--------|--------|--------|
| UVW (Unloaded Vehicle Weight)* | 9,699 | 10,650 | 10,270 | 11,130 | 12,590 | 13,576 | 13,790 |
| Dry Hitch Weight* | 1,742 | 2,280 | 1,820 | 2,160 | 2,310 | 3,016 | 2,863 |
| Dry Axle Weight* | 7,957 | 8,370 | 8,450 | 8,970 | 10,280 | 10,560 | 10,927 |
| NCC (Net Carrying Capacity) | 4,001 | 3,050 | 3,430 | 2,570 | 3,410 | 5,424 | 5,210 |
| GVWR | 13,700 | 13,700 | 13,700 | 13,700 | 16,000 | 19,000 | 19,000 |
| Interior Height | 81" | 76" | 81" | 76" | 76" | 76" | 76" |
| Exterior Height | 148" | 156" | 148" | 157" | 160" | 160" | 160" |
| Exterior Width | 100" | 100" | 100" | 100" | 100" | 100" | 100" |
| Exterior Length | 34' 10" | 36' 7" | 35' 3" | 36' 9" | 40' 7" | 44' 5" | 43' 2" |
| Refrigerator (cu. feet) | 6 | 6 | 6 | 6 | 6 | 6 | 6 |
| Water Heater Cap. (gal. G/E w/DSI) | 12 | 12 | 12 | 12 | 12 | 16 | 12 |
| Fresh Water Cap. (gal.) | 110 | 110 | 110 | 110 | 110 | 110 | 110 |
| Waste & Gray Water Cap. (gal.) | 102.6 | 114 | 119.6 | 136.6 | 114 | 171 | 154 |
| LP Gas Cap. (lbs.) | 60 | 60 | 60 | 60 | 60 | 60 | 60 |
| Furnace BTUs (1,000s) | 30 | 35 | 30 | 35 | 35 | 35 | 35 |
| Tire Size | 16" | 16" | 16" | 16" | 16" | 16" | 16" |
| Awning | 17' | 15' | 17' | 17' | 15' | 15' | 15' |
| | | | | | | | |

^{*}This weight reflects the rolling average unit weight for each model. Your trailer weight will vary according to optional equipment.



The large cargo area, shown with the available versa-trac system, is a great space for storing your toys. At night, the optional dual electric beds add additional sleeping capacity. For even more fun, add the sit'n sleep to the lower bunk — it's great for games or picnics!









3410T

The huge dinette, entertainment center and kitchen share the attractive appeal of real wood cabinetry. The plush bedroom, with under-bed storage, has an adjoining bath. Shown with the optional Corian® countertops.
















Standards

Fiberglass Exterior

Awning with Drip Rail and Spouts

Microwave with Turntable

3 Burner Range

TV Antenna with Booster

Satellite Preparation

15,000 BTU A/C

Acrylic Sink with High Rise Faucet

Sink Cover

12 Gallon Gas/Electric DSI

Water Heater

Glass Shower Door

(Where Available)

Cargo D-Rings

Aluminum Ram Air Vents

Exterior Shower

LP Quick Disconnect

Black Tank Flush

6 Cubic Foot Refrigerator

Generator Preparation

Spare Tire and Hoist

30# LP Bottles (2)

Security Light

110 Gallon Fresh Water Tank

Night Shades

Window Valances and

Lambrequins

Rear Stabilizer Jacks

16 Gallon Water Heater on 4005T

Power Front Jacks

50 Amp Service with Removable Marine Style Cord

Innerspring Mattress

Surge Guard® Transfer Switch

Plumb for Washer Drver

(Where Available)

Slam Latch Baggage Doors

Sliding Panel in Basement Storage

Decorative Radius Piece Above Dinette with Halogen Lights

Ceiling Fan (N/A on 2910T)

Beauflor® Linoleum

Telescopic Sewer Hose

Designer Bedspread with

Decorative Pillows

Sony XPlod® with DVD Player

Sony XPlod® Interior Speakers

Dexter **⊘NEV-R-ADJUST**™ Brakes

Wired for A/C in Bedroom

Options

2nd 13.500 BTU Ducted A/C

in Bedroom

8 Cubic Foot Refrigerator

Aluminum Sidewalls

Aluminum Wheels

Dyson® Vacuum

Fan-Tastic Vent® in Kitchen/

Bedroom/Cargo





Protects your RV bumper to bumper from the most damaging common electrical faults.

Sit'n Sleep with Upper Bed

Dual Power Beds

Diamond Plate on Sidewalls

Dual Pane Windows

Dexter E-Z Flex® Heavy Duty

Rubber Suspension (Tandem/Triple)

Front Shield (N/A on 2910T and 3310T)

5.5 Cummins Onan® Generator (Required Fuel Cell with Pump)

Fuel Cell with Pump Station

LCD TV 19" with Swing Arm in

Bedroom/Cargo

LCD TV in Living Room 26"

(2910 Only)

LCD TV in Living Room 32"

(N/A on 2910T)

Winegard® Dome Satellite

Outside Stereo

Patio Door

Power Awning

Ramp Threshold

Rear Power Stabilizer Jacks

Rear Screen Wall

Roll Up Carpet in Cargo

Corian® Countertops



Excursion Edition Package

8 Cubic Foot Refrigerator

Aluminum Wheels

Fan-Tastic Vent® in Kitchen

Dual Electric Rear Beds

Ladder

LCD TV in Living Room

(32" Standard, Except 2910T is 26")

Outside Stereo

Power Awning

Ramp Threshold

Rear Screen Wall

Ceiling Fan

Diamond Plate on Sidewalls

Dexter E-Z Flex® Heavy Duty

Rubber Suspension



Optional Full Body Paint Shown

ASK ABOUT OUR 2-YEAR LIMITED WARRANTY!



Telescopic Sewer Hose

Dealer Satisfaction Index: Ratings of manufacturers. by dealers, have consistently

awarded KZ top honors for excellence of design, reliability, overall quality and value, communications and dealer support.

Dealer:





Portions of this brochure were used with the expressed authority of Dexter Axle, but Dexter Axle is not responsible for the accuracy of the information contained herein.

For more product details and in-depth information, visit us on the web at www.kz-rv.com