

# **Optional Paint Packages**



Chill Spice Partial Body Paint



Chill Spice Full Body Paint

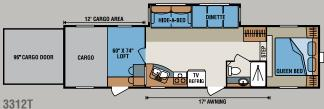


Silver Streak Partial Body Paint



Silver Streak Full Body Paint

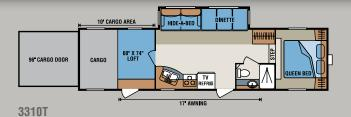






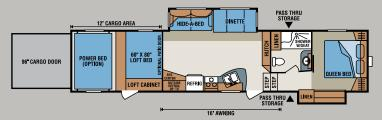












-2	-/	112	-)	
U	1	U	~	

Fifth Wheel Toy Haulers	3010T	3310T	3312T	3410T	3710T	3712T	3722T	3732T	4005T
UVW (Unloaded Vehicle Weight)*	10,450	10,263	10,650	11,035	12,415	12,680	12,200	12,390	13,576
Dry Hitch Weight*	2,340	1,820	2,250	2,160	2,310	2,305	2,080	2,610	3,016
Dry Axle Weight*	8,110	8,443	8,400	8,875	10,105	10,375	10,120	9,780	10,560
NCC (Net Carrying Capacity)	3,250	2,737	3,550	3,165	3,585	4,420	3,800	3,610	4,924
GVWR	13,700	13,000	14,200	14,200	16,000	17,100	16,000	16,000	18,500
Interior Height	76"	81"	81"	76"	76"	76"	76"	76"	76"
Exterior Height	160"	158"	157"	157"	160"	157"	157"	158"	160"
Exterior Width	100"	100"	100"	100"	100"	100"	100"	100"	100"
Exterior Length	35' 1"	35' 3"	37' 3"	36' 9"	40' 7"	42' 9"	40' 0"	41' 8"	44' 5"
Refrigerator (cu. feet)	6	6	6	6	6	6	6	6	6
Water Heater Cap. (gal. G/E w/DSI)	12	12	12	12	12	12	12	12	16
Fresh Water Cap. (gal.)	110	110	110	110	110	110	110	110	110
Waste & Gray Water Cap. (gal.)	114	119 ½	119 ½	114	114	114	114	114	171
LP Gas Cap. (lbs.)	60	60	60	60	60	60	60	60	60
Furnace BTUs (1,000s)	30	30	30	35	35	35	35	35	35
Tire Size	16"	16"	16"	16"	16"	16"	16"	16"	16"
Awning	18'	17'	17'	17'	15'	16'	15'	16'	15'

<sup>\*</sup>This weight reflects the rolling average unit weight for each model. Your trailer weight will vary according to optional equipment.





#### **Standards**

- 3 Burner Oven
- 6 Cubic Foot Refrigerator
- 12 Gallon Gas/Electric DSI Water Heater
- 30# LP Bottles (2)
- 50 AMP Service with Removable Marine Style Cord
- 110 Gallon Fresh Water Tank
- 15,000 BTU A/C
- · Acrylic Sink with High Rise Faucet
- · Aluminum Ram Air Vents
- Awning with Drip Rail and Spouts
- · Black Tank Flush
- · Cargo D-Rings
- · Ceiling Fan
- · Charging Station for iPod
- Decorative Radius Piece Above Dinette with Halogen Lights
- Deluxe Sleeper Sofa (VBF)
- Designer Bedspread with Decorative Pillows
- Dexter NEV-R-ADJUST® Axles
- Exterior Shower
- · Fiberglass Exterior
- Generator Prep
- Glazed Raised Panel Cabinet Doors on Overheads
- Innerspring Mattress
- Large Assist Grab Handle
- Large Picture Window on DS
- LP Quick Disconnect
- Microwave with Turntable
- Night Shades
- Plumb for Washer Dryer (4005T)
- Power Front Jacks
- · R14 Insulation in Floor
- · Rear Stabilizer Jacks
- Residential Pull Down Faucet
- Satellite Prep

- Security Light
- · Sink Cover
- Slam Latch Baggage Doors
- Solid Surface Countertops
- Sony Xplod® Interior Speakers
- Sony Xplod® Stereo with DVD Player
- Spare Tire and Hoist
- Surge Guard® Transfer Switch
- Telescopic Sewer Hose
- TV Antenna with Booster
- . Window Valances and Lambreguins
- Wire for A/C in Bedroom

## **Options**

- 2nd 13,500 BTU Ducted A/C in Bedroom
- 5.5 Cummins Onan® Generator (Requires Fuel Tank with Pump)
- 6 Pt. Leveling System
- 12V LED Lighting Package
- 19" LCD TV with Swing Arm in Bedroom/Cargo
- Dual Pane Windows
- Dyson® Vac
- Fan-Tastic® Vent in Kitchen/Bedroom/Cargo
- Fuel Tank with Pump Station
- Full Body Paint: Chili Spice or Silver Streak
- · Glass Shower Door (Forced on 3732T)
- High Gloss Fiberglass
- Katching ZZs Mattress Upgrade
- Load Floor Storage Compartment
- Partial Body Paint: Chili Spice or Silver Streak
- · Porch Package
- Power Awning over Radius Door
- Radiant Technology Insulation
- Rear Power Stabilizer Jacks
- Roto-Flex Hitch
- Side by Side 12 Cubic Foot Refrigerator (4005T Only)

- Sit'n Sleep
- Sit'n Sleep with Upper Bed
- Sliding Patio Door (3010T, 3710T, 3712T, 3722T and 3732T Only)
- Table and Chairs (3310T, 3312T, 3710T, 3712T and 3732T)
- Theatre Seating (Standard on 3010T, 3410T, 3722T and 4005T) (N/A on 3710T and 3712T)
- Tinted Frameless Windows
- Tov Lock<sup>®</sup>
- Triple Threat Patio Door
- Versa-Trac Kit (Where Available)
- Washer/Dryer Combo (3410T, 3710T, 3712T, 3722T, 3732T and 4005T Only)
- Washer/Dryer Prep (3410T, 3710T, 3712T and 3732T Only) (Standard on 4005T and 4012T) (N/A with Sliding Patio Door)
- Winequard® Dome Satellite

### **Excursion Edition Package**

- 8 Cubic Foot Refrigerator
- 32" LCD TV in Living Room (Except 2910T is 26")
- Aluminum Wheels
- · Diamond Plate on Sidewalls
- Dual Electric Rear Beds
- Easy Flex Axles
- Fan-Tastic® Vent in Kitchen
- Ladder
- LED Lighted Power Awning
- Outside Stereo
- Outside Speakers
- Ramp Threshold
- Rear Screen Wall
- Residential Ceiling Fan



### Dealer Satisfaction Index:

Ratings of manufacturers, by dealers, have consistently awarded KZ top honors for excellence of design, reliability, overall quality and value, communications and dealer support.





Dealer:



Join our Family Forum at www.kzfamilyforum.com

**ASK ABOUT OUR 2-YEAR LIMITED WARRANTY!** 

For more product details and in-depth information, visit us at www.kz-rv.com









