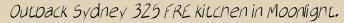






2010

MID-PROFILE FIFTH WHEELS





Why Settle ...

Experience the Wonder of Sydney: Step up to a appointed fifth wheel with Sydney by Outback. Focused on aerodynamic and tasteful design throughout and fashioned with interiors for the fresh look of today, Sydney offers you high-end quality at a mid-range price. Using the latest materials and technology to combine strength and lightness, Sydney combines durability, style, and ease of towing. Compare Sydney's list of standard features and you'll be amazed at the value Sydney delivers. **Why Settle** for anything else.

NTERIORS

Outback Sydney 325 FRE interior in Moonlight.





Every Sydney model comes with an 8 cubic ft. refrigerator. Bring all of the food and drinks you want.



Overhead storage in the slide out is easy to access. The glass mullion slide out cabinet doors offer an elegant touch to the living area. And notice the ceiling height, 6' 2".



Sydney's centrally located Convenience Control Panel has all of your system controls in one location.



Outback Air Vent covers provide ventilation during inclement weather and in storage.



The Sydney Camp Kitchen features a 2-burner cook top, hot/cold water faucet with a 20ft. water hose, towel bar and cutting board. Preparing your meals in a Sydney is a breeze!



Experience the convenience of full extension drawer glides on all kitchen and bedroom drawers.



All Sydneys come standard with 50 amp service with detachable cord and are wired and prepped for a 2nd air conditioner.

FEATURES




Oversized pass through storage on every Sydney model allows you to take it all with you!



Sydney's heated underbelly encloses tanks and valves, helping to extend the camping season.



Enjoy a comfortable nights sleep on Sydney's air bed sofa sleeper. Sleeps 2 adults comfortably.





Sydney's one touch power awning greatly reduces set up time, so you can spend more time camping!



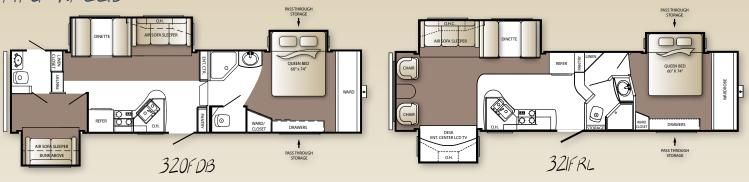
Turning radius is improved more than 30% with the most aerodynamic front fiberglass cap in the industry. Hitch mirror and lights make hooking up easy.



Sydney's black tank flush makes cleaning the tank simple! 5



Fifth wheels









COMING SOON!

Measurements	320F DB	321FRL	325FRE	32 <i>9F</i> BH	330FRL
Shipping Weight	9985	9515	10,090	9715	TBD
Carrying Capacity	2045	2500	1970	2245	TBD
Hitch Weight	1870	1845	1685	1800	TBD
Exterior Length	36'	35' 1"	36' 2"	36' 2"	TBD
Exterior Width	96"	96"	96"	96"	TBD
Ext. Height - A/C top	12' 4"	12' 4"	12' 4"	12' 4"	TBD
Awning	14'	12'	11'	14'	TBD
LP Capacity (lbs.)	60	60	60	60	TBD
Fresh Water (gal.)	50	50	50	50	TBD
Grey Water (gal.)	80	80	80	80	TBD
Waste Water (gal.)	40	40	40	40	TBD

R-values		
Roof	R-14	
Floor	R-14	
Wall	R-9	

FLOORPLANS | CONSTRUCTION

(7)

Durable ²⁰ - 20 Construction

ROOF

- Seamless One-Piece EPDM
 Rubber Roof
- 2 3/8" Fully Walkable Wood Decking
- 3 R-14 Blanket Insulation
 - 5" Radius Roof Trusses
 - 5 1/8" Vinyl Protected Ceiling Panel

SIDEWALL

- 6 Metal Backing EGG Strips
- Aerodynamic Radius High Gloss Front Fiberglass Cap w/ Hitch Vision
- 8 R-9 Blanket Fiberglass Insulation Endwalls
- 9 2" Box Welded Aluminum Side and End Walls
- Corner Radius Window Inserts
- R-9 Solid Block Foam Insulation
- 1/8" Luan Wood Backing
- Gel Coated Fiberglass Exterior

FLOOR

- High Density Residential Carpet w/ Stain Resistance
- 15 Residential Grade Linoleum
- 16 Seamless 5/8" Treated Wood Floor Decking
- Residential In Floor Ducted Heat

0

3

2

4

14

18 17

5

9

6

10

15 16

- 18 R-14 Blanket In Floor Insulation
- 19 3" Welded Box Frame Aluminum Floor Joists, 13" on Center
- 20 Darco Wrap Vapor Barrier
- 8" to 10" "Powder Coated" Steel I-beam Frame
- 22 One Piece, Polypropylene Enclosed and Heated Underbelly
- 23 16" Radial Tires with 12" Electric Brakes
- 24 EZ Lube Axles
- 25 Leaf Spring Suspension System
- 26 Entry Step Light
- 27 Equaflex Rubber Equalizer System

STANDARDS | OPTIONS

Options

• 32" LCD TV

recovery"

Radial tires

· Electric front jacks

• Stabilizer jacks (2)

Aluminum wheels

Carbon monoxide detector

• Free standing table and chairs (2)

· Security lights (one on each side)

• 16" spare tire, carrier, and cover

Sydney Comfort Package*

· TV antenna with booster

Roof air conditioner

· Electric patio awning

· Folding entry handle

Sydney Designer Package*

Bathroom accessories

· Residential air bed sleeper sofa

*Denotes STD Build Options

• 6 panel raised refrigerator panels

MP3 hook-up

· Outback air vent

· Wallpaper border

· Satellite prep

Shower door

· Utensil tray

trash container

· Outside camp kitchen (most models)

50-amp service and prepped for 2nd A/C

· AM/FM/CD stereo with DVD player and

Oven

RVIA

• Designer Package

· Comfort Package

• Air bed sleeper sofa

· Large radius entry door

· 6 gallon gas/electric DSI water heater

bypass with 16.2 gallons per hour "quick

Standards

Living Area

- · Rich residential cherry hardwood cabinetry with a touch of butter rum cream thermofoil raised panel doors
- · Air bed sleeper sofa
- Large panoramic windows Pre-drilled and screwed cabinetry
- · 36" flush floor slides
- Access door under dinette
- · Etched glass upper cabinets
- Custom designed box valances with soft curtains
- · Pleated shades
- Linoleum flooring
- · Deep wood side drawers with full extension steel guides
- Skylight (most models)
- 6'2" extra tall slide out with 16" cabinets
- · Water, soil, stain resistant fabrics
- · Large overhead cabinets
- · Decorative wall lights
- · Residential air bed sleeper sofa*
- 32" LCD HDTV flat screen*
- · Central command center
- Fireplace (325 FRE only)

Kitchen

- 60/40 deep sink with 3" drain
- Trash can storage
- · High rise faucet
- Utensil tray
- Microwave
- 3 burner range

• Oven*

4

- Bedroom
- · Deluxe innerspring mattress
- · TV hook-up
- · Solid wood slider bedroom door
- · His and her wall lights
- Deluxe wardrobe
- · Residential bedspread with headboard · Bedroom speakers

Bathroom

- Residential Neo-angle shower
- · Bathroom vent cover
- · Glass shower door
- · Residential height vanity
- · Porcelain foot flush toilet
- · Deluxe medicine cabinet
- Appliances · AM/FM/CD/ stereo with DVD player and
- MP3 hook-up
- 8 cu. ft. two door refrigerator
- 3 burner range
- · 6 Gallon gas/electric DSI water heater and by-pass with 16.2 gallons per hour "quick recovery"*
- · Wall mounted thermostat controlled AC
- 30,000 BTU furnace
- Exterior Standards
- · Black framed tinted jalousie safety glass windows
- Extra large baggage doors, 1" thick with continuous hinge and rubber D-seal
- Folding entry grab handle
- Extra wide 30" radius main entry doors*
- · Hitch light
- · Hitch vision mirror with docking lights
- · Satellite prep
- Molded front fiberglass cap
- Extended drip caps, full length drip rails
- Two security lights (one on each side)*
- · Heated enclosed underbelly including tanks and valves
- Ladder
- · Porch light
- Snap pins on front jacks
- Exterior 120V receptacle
- · Weather encapsulated body trim
- · Automotive style fender skirt
- · Exterior speakers
- · EZ lube axles
- · Electric front jacks*
- · Electric awning
- 16" spare tire, carrrier & cover
- Outside camp kitchen* (most models)
- · Exterior quick connect LP hook-up

Outback Keystone RV Company 2642 Hackberry Dr. | Goshen, IN 46526 574.535.2100 | www.keystone-outback.com

Do you like kitchen storage? Check out the storage in this 321 FRL Sydney. Notice the countertop space and the full extension drawer glides.

Walls - Construction

• 2" welded aluminum framed side walls and end walls

Solid block foam R9 insulation

- Roof • 5" tapered truss on 16" centers
- 3/8" roof decking
- One-piece EPMD rubber roof
- R14 blanket insulation

Floor

- 3" welded aluminum floor joist 13" center
- 5'8" seamless one-piece floor decking
- R14 blanket insulation
- Wrapped vapor barrier
- · Polypropylene enclosed heated underbelly enclosed tanks and valves

Chassis

- · Leaf spring equalizing suspension system
- 10" powder coated I-beam
- EZ lube axles
- 12" electric brakes
- 235 80R16E radial tires*
- Aluminum wheels

•75-amp converter

changeover

· LP leak detector

Smoke detector

• Fire extinguisher

Break-away switch

Safety

outs

- Equaflex rubber equalizer system
- Wired, prepped 2nd A/C Utilities

2 – 30 lbs. LP bottles with auto

TV antenna with booster cable TV

• 50-amp shore power line

· Carbon monoxide detector*

Tinted safety glass windows

· Manual slide backup on all electric slide

Sydney Edition

se of suitable tow vehicles for Keystone products. An customer's should consult with a motor vehicle manufacturer or their design KeysToNE's LIMITED WARRANT VOORS NOT COVER DANAGE TO THE RECREATIONAL VEHICLE OR THE TOW VEHICLE AS A RESULT OF JSE OM MISUSE OF THE TOW VEHICLE. November 2009

November 09

with detachable cord